

## Men's Basketball Game Notes

Contact: AARON LEAVITT Aaron.Leavitt@valpo.edu

Office: 219.464.6953 Cell: 219.476.6680 www.valpoathletics.com Valpo Sports Media Relations Athletics-Recreation Center 1009 Union Street Valparaiso IN 46383

#### 2012-13 Schedule and Results

2012-	13 Schedule and F	kesuits
Date		Time/Result
Oct. 27	St. Joseph's (Ind.) [exhibition]	W 90-62
Nov. 3	Robert Morris (III.) [exhibition	l] W 92-64
Nov. 9	Georgia Southern	W 85-54
Nov. 13	Northern Illinois	W 69-46
Nov. 15	at Nebraska!	L 50-48
Nov. 18	at Kent State!	W 88-83 (ot)
Nov. 23	Chicago State!	W 67-46
Nov. 24	Bethune-Cookman!	W 77-64
Dec. 2	at Saint Louis	L 62-49
Dec. 5	IPFW	W 63-52
Dec. 8	at #18/20 New Mexico	L 65-52
Dec. 15	at Missouri State	W 62-54
Dec. 17	at Oakland	L 70-68
Dec. 20	IUPUI	W 89-69
Dec. 22	Purdue Calumet	W 79-51
Dec. 29	at Murray State	W 66-64
Jan. 2	Loyola *	L 63-54
Jan. 4	Cleveland State *	W 74-50
Jan. 9	at UIC *	W 75-70
Jan. 12	at Milwaukee *	W 76-52
Jan. 17	at Detroit *	W 89-88
Jan. 19	Wright State *	W 69-63
Jan. 23	Green Bay *	W 73-61
Jan. 30	at Youngstown State *	L 80-68
Feb. 1	Milwaukee *	W 71-40
Feb. 5	UIC *	W 86-61
Feb. 9	at Cleveland State *	W 80-72
Feb. 12	at Wright State *	W 68-61
Feb. 16	Detroit *	5 p.m.
Feb. 19	at Loyola *	7 p.m.
Feb. 23	Eastern Kentucky (BracketBus	sters) noon
Feb. 26	Youngstown State *	7:05 p.m.
Mar. 2	at Green Bay *	2 p.m.
Mar. 5-12	Horizon League Championship	
	(campus sites)	

All times Central.

Home games in bold and played at Athletics-Recreation Center.

! – Joe Cipriano Nebraska Classic (campus sites) \* - indicates Horizon League game

## Valparaiso (20-6, 10-2 Horizon)

Game #27: Saturday, Feb. 16 - 5 p.m.
Detroit (17-9, 9-4 Horizon)

Athletics-Recreation Center - Valparaiso, Ind.

**Next Up in Crusader Basketball:** The Valparaiso men's basketball team takes aim at securing at least a share of the Horizon League title on Saturday afternoon as Detroit comes to the ARC for a 5 p.m. tip. The game will be broadcast live on ESPN2 as part of ESPN's Rivalry Week.

Last Time Out: Seniors Matt Kenney and Kevin Van Wijk combined for 25 of Valparaiso's 34 second-half points as the Crusaders never trailed in a tight 68-61 road win at Wright State Tuesday evening in Horizon League play. The win was the 20th of the season for Valpo, which now owns a 20-6 overall record and has won at least 20 games in 13 of the last 20 seasons, including each of the last three years.

**Following the Crusaders:** *Radio* - Valpo Sports Radio Network - WAKE (1500 AM, Valparaiso), WEFM (95.9 FM, Michigan City), WJOB (1230 AM, Hammond) - Todd Ickow (PxP) and Paul Oren (Color)

Television - ESPN2

Links for the live audio and video, as well as live stats, will be available through ValpoAthletics.com. ValpoGameday.com will be open as well, with live stats and an interactive chat on the same page.

**Head Coach Bryce Drew:** Bryce Drew (42-18) is in his second season at the helm of the Valparaiso men's basketball program in 2012-2013 after leading the Crusaders to the Horizon League regular season title in his first year as head coach. Drew was named the Horizon League Coach of the Year after guiding Valpo to a 22-win campaign, including a 14-4 mark within the league to capture the title by two games. Drew ascended to the head coaching position on May 17, 2011 after spending six seasons as an assistant and associate head coach with the Crusaders.

#219 vs. #313: The Crusaders own an 12-8 lead in the all-time series over Detroit, including a 10-4 mark since joining the Horizon League. Valpo has won six of the last seven meetings between the two squads, including a comefrom-behind win at Detroit earleir this year in the first meeting, 89-88. The Crusaders trailed by 22 in the second half of that game and were still down 11 with three minutes to play before scoring the final 12 points of the game.



@ValpoBasketball #ValpoGameday #GoValpo



Valpo Men's Basketball



## Men's Basketball Game Notes

Contact: AARON LEAVITT Aaron.Leavitt@valpo.edu

Office: 219.464.6953 Cell: 219.476.6680 www.valpoathletics.com

Valpo Sports Media Relations Athletics-Recreation Center 1009 Union Street Valparaiso IN 46383

#### @ValpoBasketball...

- ...and the @HorizonLeague
- @ValpoBasketball has been picked to win the @HorizonLeague regular season title.
- The Crusaders received 40 of the 44 first-place votes in the #HLMBB preseason poll.
- This marks the first season since 2002-03 (Mid-Con) that @ValpoBasketball has been preseason league favorites.
- The Crusaders were the only team to place two players on the #HLMBB preseason First Team All-League as well.

#### ...nationally

- @ValpoBasketball was tabbed the preseason @HorizonLeague favorite by @CBSSports and @AthlonSports, among others.
- The Crusaders were ranked seventh in the preseason Mid-Major Power Rankings by NBC Sports College Basketball Talk (@CBTonNBC).
- @ValpoBasketball is currently ranked 11th in the Mid-Major Top 25 poll, voted on by mid-major coaches and produced by @CollegeInsider.
- @ValpoBasketball earned 3 points in the preseason @AP\_Top25 poll.
- The Crusaders had not received votes in a national poll since a 4-week stretch near the end of the 2010-11 season in the coaches poll.

#### ...looking back at last year

- @ValpoBasketball claimed its first @HorizonLeague regular season title in 2011-12, winning the crown by two games.
- The Crusaders earned the right to host the #HLMBB postseason tournament by winning the regular season and advanced to the championship game.
- -@ValpoBasketball played at Miami in the first round of the postseason NIT, the Crusaders' 11th postseason trip in the last 17 years.
- The Crusaders won 22 games overall in 2011-12, their 12th 20-win season in the last 19 years.
- -@ValpoBasketball boasted the #HLMBB Coach of the Year (Drew), Player of the Year (Broekhoff) and a second First Team selection (Van Wijk).

#### ...looking ahead

- @ValpoBasketball makes a short road trip next time out, bussing up to Chicago to face off against Loyola on Tuesday night.
- The Crusaders then return home next Saturday for a noon tip against Eastern Kentucky, on ESPNU as part of the Bracketbusters event.

#### **Looking to Clinch**

- A win over the Titans would secure at least a share of the Horizon League regular season title for @ValpoBasketball.
- Valpo could also clinch the #1 seed and hosting rights for the tournament with a win Saturday if either GB or YSU loses Friday night.
- The Crusaders could also clinch the #1 seed with a win Saturday and a YSU win against GB on Sunday.

- Wins for the Crusaders in their next two games would secure the outright regular season crown.

#### Reaching a Milestone

- @ValpoBasketball once again reached the 20-win milestone with its victory over Wright State last time out.
- The Crusaders have now won at least 20 games 13 times in the last 20 years.
- Valpo is also the first Horizon League team this season to reach the 20-win mark.

#### **Long Stretch of Ws**

- Dating back to Jan. 4, @ValpoBasketball has won 10 of its last 11 games, all within league play.
- The Crusaders' only loss during that span was an 80-68 defeat at Youngstown State on Jan. 30.
- The last time Valpo put together a stretch of wins of this magnitude was Jan. 11-Feb. 27, 2003, winning 13 of 14 games.

#### **Home Sweet Home**

- The Crusaders are now 12-1 at the ARC this year following the win over UIC, with their only loss coming in the HL opener to Loyola.
- 11 of the Crusaders' 12 home wins this season have come by double figures, including eight wins by at least 20 points.
- Valpo is averaging 73.5 ppg and shooting 48.3% from the floor (40.8% 3-point) at home this year.
- @ValpoBasketball went 14-3 at home last season and is 219-49 (.817) over the last 18 years at the ARC.
- The Crusaders lost their first home game of 2013 (Loyola) after going 15-1 at home in 2012 the only loss coming in the HL title game.
- Valpo also lost its first HL home game last season (Milwaukee) before going 8-0 in league home games the rest of the way.

#### **Comeback Wins**

- @ValpoBasketball rallied from a seven-point deficit in the final seven minutes for its win at home against Wright State.
- The Crusaders were coming off their largest comeback win in at least 20 years, a 22-point second-half deficit in the win at Detroit.
- The Crusaders still trailed by 11 (88-77) with 3 minutes to play and had just a 0.5% chance to win (according to Ken Pomeroy) at that point.
- Valpo ended the Detroit game on a 12-0 run to earn the one-point win.
- Valpo did not lead until Broekhoff's FTs with 17 seconds left only St. Mary's & Arizona have won this year while leading for less time.

#### Change in the Lineup

- Head coach Bryce Drew changed the starting lineup for @ValpoBasketball for the first time this season on Dec. 20 vs. IUPUI.
- LaVonte Dority and Matt Kenney started for the Crusaders in place of Will Bogan and Erik Buggs.



## Men's Basketball Game Notes

Contact: AARON LEAVITT Aaron.Leavitt@valpo.edu Office: 219.464.6953 Cell: 219.476.6680 www.valpoathletics.com Valpo Sports Media Relations Athletics-Recreation Center 1009 Union Street Valparaiso IN 46383

### **Horizon League Standings**

(through games of Feb. 14)

, and the second	Overall		Horizon	
Team	W-L	Pct.	W-L	Pct.
Valparaiso	20-6	.769	10-2	.833
Detroit	17-9	.654	9-4	.692
Wright State	17-9	.654	8-5	.615
Green Bay	13-12	.520	7-5	.583
UIC	15-10	.600	6-6	.500
Youngstown State	14-11	.560	6-6	.500
Cleveland State	12-14	.462	4-8	.333
Loyola	13-12	.520	3-9	.250
Milwaukee	6-20	.231	2-10	.167

## **Around the Horizon League**

#### Friday, February 15

- \*Milwaukee at Youngstown State, 6:05 p.m.
- \*Green Bay at Cleveland State, 8 p.m.

#### Saturday, February 16

- \*UIC at Loyola, 1 p.m.
- \*Detroit at Valparaiso, 5 p.m.

#### Sunday, February 17

- \*Milwaukee at Cleveland State, 1 p.m.
- \*Green Bay at Youngstown State, 1:05 p.m.

#### Tuesday, February 19

\*Valparaiso at Loyola, 7 p.m.

#### Wednesday, February 20

- \*Wright State at Cleveland State, 6 p.m.
- \*UIC at Milwaukee, 7 p.m.

#### Saturday, February 23

#### Eastern Kentucky at Valparaiso, noon

Evansville at Wright State, 1 p.m.

Milwaukee at IUPUI, 2 p.m.

Bradley at UIC, 3 p.m.

Kent State at Loyola, 3 p.m.

Detroit at Wichita State, 3 p.m.

Central Michigan at Youngstown State, 6:05 p.m.

Cleveland State at Western Illinois, 7 p.m.

Green Bay at Drake, 7 p.m.

\*- indicates Horizon League game

- Then, vs. Purdue Calumet, Bobby Capobianco earned his first start as a Crusader as Ryan Broekhoff did not play.
- Both Bogan and Buggs were back in the starting lineup Jan. 4 vs. CSU, in place of Dority and Ben Boggs.
- With Kenney sidelined against Milwaukee, Boggs was re-inserted into the starting five.

#### **Gallimaufry**

- Valpo is a perfect 16-0 this season when leading at halftime and 13-0 when scoring at least 70 points.
- This marks the third straight year that Valpo has held at least a share of the Horizon League lead at any point past the halfway mark.
- Valpo had a six-game winning streak solely within league play earlier this year, its first since Jan. 15-31, 2004.
- The Crusaders have hit at least 10 3-pointers and shot >50% from beyond the arc in consecutive games twice this year.
- Valpo went 11-of-21 from deep in the win over UWM and 15-of-26 from downtown against UIC.
- The 15 triples matched the most in a single game by the Crusaders since they hit 16 against Chicago State on Dec. 15, 2007.
- Valpo also shot better than 50% and knocked down at least 10 triples in its first two games of the season.
- Valpo earned its largest league win since joining the Horizon League with a 31-point win (71-40) over Milwaukee.
- It marked Valpo's largest win within league play since defeating Oakland 95-64 on Jan. 2, 2006 when both were members of the Mid-Con.
- Valpo posted one of its top defensive efforts in a long time in the victory over Milwaukee, surrendering just 40 points.
- The 40 points also was the fewest given up by Valpo to a D-I opponent since a 35-33 win over Green Bay on Jan. 21, 1984.
- The 24-point margin at UWM was the largest by a Valpo team in a road league game since a 74-42 win at Chicago State on Jan. 21, 1999.
- The Crusaders have not lost two straight games this season and haven't dropped back-to-back league games since Feb. 21/24, 2011.
- @ValpoBasketball tallied 16 steals in the win over Purdue Calumet, its most in a single game in over 10 years.
- The Crusaders' 52 points in the paint vs. IUPUI are the most they've had in a single Division I game since at least 2005.
- With the win over Kent State, Valpo has now won three straight OT games and is 6-2 in extra time since the start of the 2010-2011 season.

#### **Media Relations Information**

Requests to cover home men's basketball games should be made through Aaron Leavitt, Interim Assistant Director of Athletics for Media Relations, by contacting 219.464.6953 or Aaron.Leavitt@valpo.edu . Press row seating is available at the ARC for working media only. Updated statistics and notes from both schools will be available in the media room.

During the week, all player and coach interview requests should be directed to Aaron Leavitt. Media planning to attend practice should call ahead to confirm practice time. Game-day interviews prior to the contest are not permitted. Coach Drew and requested players will be available following the game in the media room.



## Men's Basketball Game Notes

Contact: AARON LEAVITT Aaron.Leavitt@valpo.edu Office: 219.464.6953 Cell: 219.476.6680 www.valpoathletics.com

Valpo Sports Media Relations Athletics-Recreation Center 1009 Union Street Valparaiso IN 46383

## Valpo All-Time Versus Detroit

Date	Site	W/L	Score
Jan. 29, 1920	Detroit, Mich.	L	22-16
1922-1923	Detroit, Mich.	W	28-15
Dec. 28, 1964	Detroit, Mich.	L	59-56
Dec. 27, 1971	Detroit, Mich.	W	57-56
Feb. 14, 1991	Valparaiso, Ind.	L	79-68
Nov. 26, 1991	Detroit, Mich.	L	82-65
Dec. 8, 2007	Detroit, Mich.	W	81-68
Feb. 28, 2008	Valparaiso, Ind.	W	59-56
Jan. 8, 2009	Valparaiso, Ind.	W	64-41
Feb. 7, 2009	Detroit, Mich.	L	56-55
Jan. 8, 2010	Detroit, Mich.	L	77-67
Feb. 6, 2010	Valparaiso, Ind.	W	74-70
Mar. 2, 2010	Valparaiso, Ind.	L	89-82
Jan. 16, 2011	Detroit, Mich.	W	78-68
Feb. 10, 2011	Valparaiso, Ind.	W	82-74
Mar. 4, 2011	Milwaukee, Wis.	W	88-78
Jan. 6, 2012	Detroit, Mich.	W	73-71
Feb. 2, 2012	Valparaiso, Ind.	W	78-73
Mar. 6, 2012	Valparaiso, Ind.	L	70-50
Jan. 17, 2013	Detroit, Mich.	W	89-88

All-time series: Valpo leads 12-8 At Valparaiso: Valpo leads 5-3 At Detroit: Valpo leads 6-5 At neutral site: Valpo leads 1-0

- The Crusaders went 34-for-41 from the free throw line in the win over Kent State.
- Valpo had not hit 34 free throws in a single game since a Feb. 8, 1997 win over Northeastern Illinois.
- Valpo allowed 50 points or less in back-to-back games for the first time since Jan. 2003 (NIU 46, Nebraska 50).
- The 50 points scored by Nebraska was the fewest @ValpoBasketball has given up in a loss since Jan. 16, 1984 vs. Western Illinois (41-40).
- Valpo defeated Georgia Southern by 31 points in its opener, its largest season-opening win over a D-I school since moving to D-I.

#### @DetroitTitans

- Detroit enters Saturday's game alone in second place in the HL standings, with a 9-4 league mark and a 17-9 overall record.
- The Titans have won five of their last six games, including three on the road.
- Detroit has started the same starting five in each of its 26 games.
- Ray McCallum leads the Titans, averaging 18.8 points, 5.2 rebounds and 4.6 assists per game.

#### **Bryce Drew**

- Bryce Drew is in his second season as head coach of @ValpoBasketball and is in his eighth season overall on the coaching staff.
- Drew was named #HLMBB Coach of the Year in 2011-12 in his first season as head coach.
- Drew was the first Crusader men's basketball Coach of the Year since 2001-02, when dad Homer won the honor in the Mid-Con.
- Drew led the Crusaders to 22 wins and the @HorizonLeague regular season title in his first year at the helm.
- Prior to coaching, Drew spent seven seasons playing professionally, including six seasons in the NBA.
- Drew was a two-time Mid-Con MVP in his playing days with @ValpoBasketball, helping the team to three NCAA tournament appearances.
- Drew hit "The Shot", a buzzer-beating 3-pointer in the first round of the 1998 NCAA tournament, to lift the Crusaders over @OleMissMBB.
- "The Shot" was just named one of the top-35 All-Time Madness Moments by the NCAA as part of the celebration of 75 Years of March Madness.

#### **#DrewFamilyDynasty**

- Bryce is the third member of the Drew family to serve as head coach of @ValpoBasketball.
- Father Homer was head coach from 1988-2002, and then returned to lead Valpo from 2003-11.
- Brother Scott (current head coach of @BaylorMBB) led the Crusaders during the 2002-03 season after nine seasons as an assistant under Homer.
- A Drew has been at the helm of the Crusaders for the last 24+ years. #DrewFamilyDynasty
- The Drew family has combined to lead @ValpoBasketball to 433 victories and 11 postseason appearances. #DrewFamilyDynasty
- Overall, the trio of Drews owns 873 collegiate victories over a combined 43+ seasons of head coaching. #DrewFamilyDynasty



## Men's Basketball Game Notes

Contact: AARON LEAVITT Aaron.Leavitt@valpo.edu

Office: 219.464.6953 Cell: 219.476.6680 www.valpoathletics.com Valpo Sports Media Relations Athletics-Recreation Center 1009 Union Street Valparaiso IN 46383

#### **Ryan Broekhoff**

#### Honors

- Ryan Broekhoff was named the #HLMBB Player of the Year in 2011-12 after helping guide @ValpoBasketball to the regular season title
- Broekhoff was also named an Honorable Mention All-American by the @AP.
- Broekhoff has been picked as a Preseason First Team All-@HorizonLeague member entering his senior season.
- Broekhoff earned Lou Henson Award mid-season award honors from College Insider.
- Broekhoff was chosen as a preseason Third Team Mid Major All-American by NBC Sports College Basketball Talk (@CBTonNBC).
- Broekhoff appeared on @CBSSports lists by @jeffborzello of the nation's top-30 under-the-radar players (#6) and top-50 wings (#43).
- Broekhoff also was picked as the nation's #28 shooter by @goodman CBS on his list of top-50 shooters.

#### Playing Overseas

- Broekhoff was selected to the Australian Boomers squad, Australia's senior national team, in the summer of 2012.
- Broekhoff was one of 25 players called into the 2012 @aussieboomers squad to try out for the Olympic team.
- Broekhoff was on the 12-man roster for the @aussieboomers YouYi Games series against China, making his senior international debut.
- Broekhoff saw 23 minutes of action for @aussieboomers in the three-game series, scoring four points and grabbing a pair of re-bounds
- Broekhoff was one of 15 finalists for Australia's 12-man Olympic squad.
- Broekhoff previously represented Australia in the World University Games (2011) and the @FIBA U19 World Championships (2009).

#### This Season

- Broekhoff has four times been named @HorizonLeague Player of the Week this season, including this Monday's honor.
- Broekhoff paced the Crusaders with 15 points and also tallied four steals in the win at Cleveland State.
- Broekhoff hit five first-half 3-pointers and scored 19 of his gamehigh 22 in the opening period against UIC.
- Broekhoff hit a career-best 14-15 from the free throw line, going for 19 points and nine rebounds in the win over Green Bay.
- Broekhoff scored 12 points in the final 2:17 of Valpo's come-from-behind win over Wright State, ending with 18 pts/10 reb.
- Broekhoff hit the go-ahead free throws with 17 seconds left at Detroit, finishing a line of 18 pts/9 reb/5 ast/3 stl/2 blk.
- Broekhoff posted double-doubles in Valpo's first two HL road games
- 21 pts/10 reb at UIC, 26 pts/10 reb (career-high 7 3's) at Milwaukee.
- Broekhoff DNP for the first time in his career Dec. 22 vs. Purdue Calumet, snapping streaks of 113 straight games and 50 straight starts.

- Broekhoff matched his career high in the first half alone in the win over Bethune-Cookman, scoring 26 points (7-8 FG, 3-3 3PT, 9-9 FT).
- Broekhoff ended the win over the Wildcats with 30 points and seven rebounds.
- Broekhoff scored 16 of Valpo's 23 first-half points in the win over Northern Illinois, ending the game with 20 points and 13 rebounds.
- Broekhoff leads the league in rebounding (7.9 rpg), FT% (.892) and 3PTM (2.7/gm), and also ranks in the top-3 in scoring and 3PT%.
- Broekhoff is the only player ranked among the top-10 in the nation in both free throw percentage and 3-point percentage.
- Broekhoff moved into @ValpoBasketball's all-time top-20 in career points at Saint Louis and now ranks ninth with 1,486 career points.
- Broekhoff also ranks 3rd in rebounds (799), 5th in blocks (92), 3rd in 3-pointers (236), 7th in 3PT% (.414) and 7th in FT% (.816).

#### Last Season

- Broekhoff led @ValpoBasketball, averaging 14.9 points and 8.5 rebounds per game in 2011-12.
- Broekhoff led the @HorizonLeague in rebounding and finished fourth in the league in scoring.
- Broekhoff's total of 290 rebounds on the year was sixth-highest in a single season in program history.
- Broekhoff became the 31st player in @ValpoBasketball history to score 1,000 career points, surpassing the milestone Feb. 17 at @LMULions.

#### Kevin Van Wijk

- Van Wijk was named a Preseason First Team All @HorizonLeague choice entering the 2012-13 season.
- Van Wijk went 8-of-10 from the field en route to a team-high 20 points and nine rebounds last time out in the win at Wright State.
- Van Wijk was named HL Player of the Week after scoring 49 points on 79.2% shooting in Valpo's wins against WSU and Detroit.
- Van Wijk tied for team-high honors with 18 points on 6-of-9 shooting in the win over WSU, also tallying seven rebounds and four assists.
- Van Wijk had a career game in the comeback win at Detroit, going 13-of-15 from the floor for a career-high 31 points.
- Van Wijk has scored in double figures in 19 of 26 games this season.
- Van Wijk currently leads the Horizon League with a .632 field goal percentage and is up at .695 in league-only play.
- Van Wijk now tops Valpo's career FG% chart, connecting at a .606 clip for his career.
- Van Wijk set a then-career high with 25 points (6-8 FG, 13-14 FT) in the OT win over Kent State, including the game-tying putback.
- Van Wijk's 13 free throw makes against the Flashes also were a new career high.
- Van Wijk is coming off a junior season where he was named a First Team All-League selection.
- Van Wijk ranked second on @ValpoBasketball in scoring (14.1 ppg) in 2011-12 and also averaged 5.2 rebounds per game.
- Van Wijk led all #HLMBB players with a 61.7% FG pct, good for fifth in the nation and third-best in a single season in Crusader history.
- Van Wijk was twice named @HorizonLeague Player of the Week (Jan. 16 and Nov. 21).



## Men's Basketball Game Notes

Contact: AARON LEAVITT Aaron.Leavitt@valpo.edu

Office: 219.464.6953 Cell: 219.476.6680 www.valpoathletics.com Valpo Sports Media Relations Athletics-Recreation Center 1009 Union Street Valparaiso IN 46383

#### Erik Buggs

- Buggs is currently ranked fifth in the league in steals and eighth in assists.
- Buggs posted 11 points and eight assists in the Crusaders' win last Saturday at Cleveland State.
- Buggs went 2-2 from the floor and 6-6 from the foul line for 10 points in the win over UIC.
- Buggs scored 10 points on a season-high five field goals in the game at Youngstown State.
- Buggs set a new career high with six steals and also tallied nine points and five assists in the win over Green Bay.
- Buggs posted eight points, five rebounds and six assists in the win at Detroit, including a pair of assists in the game-closing run.
- Buggs came off the bench in the win over IUPUI Dec. 20, snapping a streak of 70 consecutive starts.
- Buggs opened the season with a career-high nine assists to go with six points in the Crusaders' win over Georgia Southern.
- Buggs tallied seven more assists in Valpo's win over Northern Illinois, and added six assists vs. Chicago State and at #18/20 New Mexico.
- Buggs came up just one point shy of his career high with 15 points in the OT win at Kent State.
- Buggs currently ranks fifth in @ValpoBasketball history with 390 career assists, as well as ninth in steals (143).
- Buggs led the Crusaders last year with 103 assists, ranking tenth in the @HorizonLeague.

#### **Matt Kenney**

- Kenney scored 13 of his 15 points off the bench in the second half last time out in the win at Wright State.
- Kenney became just the second Crusader in program history (Lubos Barton) to reach 400 reb/300 ast against UIC.
- Kenney reached the milestone as part of a nine-point, five-rebound, five-assist effort off the bench against the Flames.
- Kenney came up one rebound shy of a double-double, going for 10 points and nine rebounds in the win over Green Bay.
- Kenney posted near-season highs across the board with 15 points, four rebounds and six assists in the win over WSU.
- Kenney hit a pair of 3-pointers in the game-closing run at Detroit and ended the night scoring 12 points on four triples.
- Kenney made his first start in nearly a year Dec. 20 against IUPUI.
- Kenney responded with 15 points and six assists in the victory over the Jaguars, one off his season high in both categories.
- Kenney scored all 16 of his points in the win over Northern Illinois in the second half.
- Kenney was a perfect 6-for-6 from the floor (3-for-3 from 3-point range) over a span of 9:31 against the Huskies.
- Kenney filled up the stat sheet in the OT win at Kent State, finishing with 16 points, six rebounds and five assists.
- Kenney matched his career high with seven assists while not committing a turnover in the Crusaders' win vs. Chicago State.
- Kenney currently ranks 13th in @ValpoBasketball history with 308 career assists.
- Kenney averaged 7.3 points and 4.5 rebounds per game as a junior for the Crusaders in 2011-12.

#### Will Bogan

- Bogan currently ranks ninth overall in the Horizon League, as well as eighth in league-only play, in 3-point percentage.
- Bogan scored 11 points, including a perfect 3-of-3 effort from behind the arc, in Valpo's win at Cleveland State.
- Bogan matched his season-best with four made 3-pointers and tied for team-high honors with 12 points in the victory over Milwaukee.
- Bogan returned to the starting lineup Jan. 4 against CSU, scoring 13 points on 5-of-6 shooting from the floor, including three 3's.
- Bogan scored a season-high 14 points, hitting four 3-pointers, in Valpo's win over Purdue Calumet Dec. 22.
- Bogan connected on three 3-pointers for 11 points in Valpo's win over Bethune-Cookman to cap the Nebraska Classic.
- Bogan started 32 games in his first season with @ValpoBasketball in 2011-12, averaging 7.2 points per game.
- Bogan ranked second among Crusaders with 61 3-pointers and hit from downtown at a 40.9% clip.
- Bogan's 3-point percentage ranked seventh in the Horizon League and is tied for ninth-best in a single season in @ValpoBasketball history.

#### Ben Boggs

- Boggs returned to the starting lineup against Milwaukee, tying for team-high honors with 12 points.
- Boggs played seven key second-half minutes in the win at UIC after sitting out the first half.
- Boggs missed the Cleveland State game, snapping streaks of 35 straight starts and 39 straight games played.
- Boggs scored five straight points to give Valpo the lead for good late in the win at Murray State Dec. 29.
- Boggs scored a season-best 12 points in both of Valpo's pre-Christmas wins over IUPUI and Purdue Calumet.
- Boggs posted nine points and tied a career high with eight rebounds in the Crusaders' win over Chicago State.
- Boggs became eligible after the end of the first semester last year for @ValpoBasketball and appeared in 24 games, starting 20.
- Boggs averaged 4.5 points and 3.2 rebounds per game for the Crusaders, who were 14-6 in his starts.
- Boggs shot better than 80% from the free throw line in his first season with Valpo, second-best on the team.

#### **Bobby Capobianco**

- Capobianco was honored by the Horizon League as its co-Newcomer of the Week this week.
- Capobianco set a new season high last Saturday at CSU, scoring 13 points in just 13 minutes.
- Capobianco nearly picked up a triple-double in the win over UIC, tallying 10 points, nine rebounds and nine assists.
- Capobianco was the first Division I player to reach those marks off the bench in nearly five years.
- Capobianco approached a double-double in the win over Milwaukee, tallying eight points and nine rebounds.
- Capobianco debuted for Valpo against Chicago State after miss-



## Men's Basketball Game Notes

Contact: AARON LEAVITT Aaron.Leavitt@valpo.edu

Office: 219.464.6953 Cell: 219.476.6680 www.valpoathletics.com Valpo Sports Media Relations Athletics-Recreation Center 1009 Union Street Valparaiso IN 46383

ing the Crusaders' first four regular season games due to injury.

- Capobianco doubled up in his debut, posting 10 points and grabbing 11 rebounds, including six offensive, against the Cougars.
- Capobianco's double-double was the first in a Valpo debut since Mohamed Kone vs. IPFW on Nov. 23, 2005 (15 pts, 11 reb).
- Capobianco made his first Crusader start Dec. 22 vs. Purdue Calumet.
- Capobianco scored 10 points and grabbed seven rebounds, including five offensive, in the win Dec. 20 against IUPUI.
- Capobianco played his first two seasons at @IndianaMBB and sat out last season after transferring to @ValpoBasketball.

#### **LaVonte Dority**

- Dority connected on three 3-pointers en route to 13 points in the Crusaders' win over UIC.
- Dority came up with 13 points off the bench for the Crusaders at Youngstown State.
- Dority returned to his hometown of Chicago with an 18-point, four-assist performance in the win at UIC.
- Dority made his Crusader debut with a game-high 20 points in Valpo's win at Missouri State.
- Dority became the first Crusader to debut with a 20+ point effort since Brandon Wood dropped 25 at Ball State in Nov. of 2009.
- Dority again led Valpo in the loss at Oakland, scoring 14 points.
- Dority led the Crusaders for the third time in his first four games with a 19-point effort versus Purdue Calumet.
- Dority transferred to Valpo from South Florida at the semester break last year., where he appeared in 35 games.

#### Jordan Coleman

- Coleman scored seven straight points in the second half and ended the win over UIC with nine points and a pair of blocks.
- Coleman approached a double-double with nine points and a season-best eight rebounds Jan. 4 in the win over Cleveland State.
- Coleman tallied 10 points Dec. 29 in the Crusaders' win at Murray State.
- Coleman led the Crusaders with four steals in their win Dec. 22 against Purdue Calumet.
- Coleman made his Crusader debut against Georgia Southern, scoring 15 points and grabbing five rebounds off the bench.
- Coleman knocked down the first five 3-point attempts of his Crusader career before missing his only try from deep at Nebraska.
- Coleman is eligible to play for @ValpoBasketball immediately after transferring from Southwestern Illinois College.
- Coleman was an All-Conference selection for SWIC last season, finishing second on the team with 10.2 ppg.
- Coleman started his collegiate career as a freshman at @HawaiiAthletics.

#### Vashil Fernandez

- Fernandez set a new season high with six points, including a pair of dunks, and also blocked two shots in the home win over Milwaukee.
- Fernandez pulled down a season-high six rebounds Dec. 22 in the win verus Purdue Calumet.
- Fernandez recorded a team-high four blocked shots in the Crusaders' win over Northern Illinois.

- Fernandez is eligible to play for @ValpoBasketball this season after sitting out the 2011-12 season and has 3 years of eligibility left.
- Fernandez made his senior international debut this past summer for Jamaica (@goteamja) at the FIBA Centrobasket tournament.
- Fernandez helped @goteamja to a 3rd place finish, its best ever at Centrobasket.
- Fernandez debuted in a win over the USVI and also played in the bronze-medal win over Panama.

#### **Alex Rossi**

- Rossi connected on the first five field goals of his Valpo career before missing his only attempt from the floor at Nebraska.
- Rossi debuted with 11 minutes of play in the season opener against Georgia Southern, hitting all three of his 3-point attempts for 9 points.
- Rossi scored five points and grabbed two rebounds in 14 minutes Dec. 22 against Purdue Calumet.
- Rossi is eligible to play for @ValpoBasketball immediately after spending his first two years at @calmensbball.

#### **Keith Carter**

- Carter enrolled in classes at Valpo for the spring semester and will have 3 seasons of eligibility at the end of the 2013 fall semester.
- Carter transferred to the Crusaders from Saint Louis at the semester break.
- Carter was the runner-up for Illinois Mr. Basketball 2012 to Duke commit Jabari Parker.
- Carter was a First Team All-State honoree as a senior, leading Proviso East to a 32-1 record and a berth in the 4A state title game.

# Among the Horizon League Leaders (Through Games of Feb. 14) Individual Leaders Rebounding Ryan Broekhoff 1st 7.9 FT Pct. Ryan Broekhoff 1st .892

Rebounding	Ryan Broekhoff	1st	7.9
FT Pct.	Ryan Broekhoff	1st	.892
3-Pt/Game	Ryan Broekhoff	1st	2.7
3-Pt. Pct.	Ryan Broekhoff	2nd	.444
Scoring	Ryan Broekhoff	3rd	16.5
Steals	Erik Buggs	5th	1.6
Ast./TO Ratio	Matt Kenney	4th	1.71
FG Pct.	Kevin Van Wijk	1st	.632
	Team Leade	rs	
~			

Team Leaders					
Scoring Margin	1st	+9.8			
Field Goal Pct.	1st	.474			
3-Point Pct.	1st	.364			
Rebounding Defense	1st	28.9			
Rebounding Margin	1st	+4.5			
Field Goal Pct. Defense	2nd	.406			
3-Pointers Made	2nd	7.3			
Scoring Offense	3rd	71.0			
Scoring Defense	3rd	61.2			
Free Throw Pct.	3rd	.736			
Assists	3rd	13.7			



## Men's Basketball Game Notes

Contact: AARON LEAVITT Aaron.Leavitt@valpo.edu **Office:** 219.464.6953 **Cell:** 219.476.6680 www.valpoathletics.com

Valpo Sports Media Relations Athletics-Recreation Center 1009 Union Street Valparaiso IN 46383

### 2012-2013 Valparaiso Men's Basketball Roster

#	Name	Pos.	Ht.	Wt.	Yr.	Hometown/High School [Prev. School]
2	Jordan Coleman	G	6-4	185	Jr.	North Hollywood, Calif/Calabasas [Southwestern Illinois College/Hawai'i]
3	Will Bogan	G	6-1	175	$5^{th}/Sr$ .	Boise, Idaho/Vallivue [Ole Miss]
4	LaVonte Dority	G	6-1	200	Jr.	Chicago, Ill./Foreman [South Florida]
5	<b>Bobby Capobianco</b>	F	6-10	245	Sr./Jr.	Loveland, Ohio/Loveland [Indiana]
10	Alex Rossi	G	6-5	200	Jr./So.	Winnetka, Ill./New Trier [California]
12	Ben Boggs	G	6-4	185	Sr.	Roanoke, Va./Hidden Valley [Virginia Tech]
14	Vashil Fernandez	F	6-10	240	So.	Kingston, Jamaica/Princeton Day [Md.] Academy
15	Erik Buggs	G	5-11	160	$5^{th}/Sr$ .	Memphis, Tenn./Mitchell
23	Matt Kenney	G	6-4	205	Sr.	Mooresville, Ind./Mooresville
32	David Chadwick	F	6-9	220	Jr.^	Charlotte, N.C./Hargrave Military Academy [Rice]
45	Ryan Broekhoff	F	6-7	215	Sr.	Frankston, Victoria, Australia/Australian Institute of Sport
55	Kevin Van Wijk	F	6-8	240	Sr.	Hoofddorp, Netherlands/Katholieke Scholengemeenschap Hoofddorp

<sup>^ -</sup> must sit out entire 2012-2013 season due to NCAA transfer regulations; will have two seasons of eligibility remaining

Head Coach: **Bryce Drew** (Valparaiso, 1998) – 2<sup>nd</sup> season

Assistant Coaches: Roger Powell Jr. – 2<sup>nd</sup> season; Luke Gore – 11<sup>th</sup> season; Jake Diebler – 3<sup>rd</sup> season

Director of Basketball Operations: **Will Phipps** – 2<sup>nd</sup> season

### **Pronunciation Guide**

Ryan Broekhoff: bro-KOFF LaVonte Dority: la-VON-tay Vashil Fernandez: va-SHEEL Kevin Van Wijk: VAN VIKE

Valpo When					
Playing at home	12-1	Outrebounding opponents	14-2		
Playing on the road	8-5	Outrebounded by opponents	6-4		
Playing at a neutral site	0-0	7 11			
		Better FG% than opponents	18-2		
Playing at night (5 p.m. or later local)	14-5	Worse FG% than opponents	2-4		
Playing during the day (noon-5 p.m.)	5-1				
Playing in the morning (before noon)	1-0	Better FT% than opponents	11-3		
		Worse FT% than opponents	9-3		
Leading at halftime	16-0				
Tied at halftime	0-0	Fewer turnovers than opponents	9-2		
Trailing at halftime	4-6	More turnovers than opponents	11-3		
Playing overtime	1-0				
D1 ' ' N1 1	<i>7</i> 1	Scoring 80 or more points	6-0		
Playing in November	5-1	Scoring 70-79 points	7-0		
Playing in December	5-3	Scoring 60-69 points	7-2		
Playing in January	6-2 4-0	Scoring less than 60 points	0-4		
Playing in February	0-0	0	2 1		
Playing in March	0-0	Opponents score 80 or more points	2-1		
Playing on Sunday	1-1	Opponents score 70-79 points	2-1		
Playing on Monday	0-1	Opponents score 60-69 points	7-3		
Playing on Tuesday	3-0	Opponents score less than 60 points	9-1		
Playing on Wednesday	3-0	Cama davidad has 6 mainta an lasa	4-2		
Playing on Thursday	2-1	Game decided by 5 points or less Game decided by 6-10 points	4-2 4-1		
Playing on Friday	4-0	Game decided by 6-10 points  Game decided by 11-15 points	3-3		
Playing on Saturday	7-1	Game decided by 11-13 points  Game decided by more than 15 points	9-0		
Taying on Saturday	/-1	Game decided by more than 15 points	9-0		

## **Double Digit Performers** Scoring: Valpo - 81. (Broekhoff 24, Van Wijk 19, Kenney 10, Dority 8, Boggs 5, Capobianco 5, Bogan 4, Buggs 4, Coleman 2) Opponents - 66. Rebounding: Valpo - 8. (Broekhoff 7, Capobianco 1) Opponents - 1. **Assists:** Valpo - 0. Opponents - 0. **Double Doubles:** Valpo - 7. (Broekhoff 6, Capobianco 1) Opponents - 1.



## Men's Basketball Game Notes

Contact: AARON LEAVITT Aaron.Leavitt@valpo.edu

Office: 219.464.6953 Cell: 219.476.6680 www.valpoathletics.com Valpo Sports Media Relations Athletics-Recreation Center 1009 Union Street Valparaiso IN 46383



## **Bryce Drew**

Head Coach 2nd Season 42-18 overall and at Valpo Valparaiso, 1998

Head coach Bryce Drew returns for his second season at the helm of the Valparaiso men's basketball program in 2012-2013 after leading the Crusaders to the Horizon League regular season title in his first year as head coach.

Drew led Valpo to 22 victories in his rookie season at the reins, including a 14-4 mark in Horizon League play to capture the league regular season title by two games. He also guided the Crusaders to the Postseason NIT as the program earned a postseason berth for the 11th time in the last 17 seasons. Drew was honored as the Horizon

League Coach of the Year for his efforts on the bench, while he coached two First Team All-League selections in Kevin Van Wijk and Ryan Broekhoff, the latter of whom was named the league Player of the Year and an Honorable Mention All-American.

Valparaiso University director of athletics Mark LaBarbera announced at a press conference on the Valparaiso campus on May 17, 2011 that Drew had been hired as the 21st head coach in the history of the Crusader men's basketball program. Drew, the most decorated player in Crusader men's basketball history, spent the six seasons prior to his hiring as head coach as a member of the Valparaiso coaching staff, including the previous five years as associate head coach. Drew, who helped guide Valpo through their transition into a top-ten league in the Horizon League, became just the fourth new head coach of the Crusader men's basketball program in the last 31 years.

Drew joined the Valparaiso coaching staff prior to the 2005-2006 season, and over his six seasons on the bench as an assistant/associate helped lead the Crusaders to 102 victories. With Drew on the staff, Valpo moved into the Horizon League in 2007-2008 and returned to the postseason with a trip to the College Basketball Invitational, where it won its first-round game at Washington. In his final season as associate head coach, he helped guide the Crusaders to 23 wins and a postseason berth in the College Insider.com Tournament while receiving votes in the ESPN/USA Today Top 25 Coaches Poll for four consecutive weeks.

Over his tenure as a member of the Crusader coaching staff, Drew has coached 13 players who have gone on to play professional basketball overseas. He has helped coach Valparaiso as it has led the Horizon League in scoring twice, while the Crusaders paced the conference this past season in defensive field goal percentage in league play. Valparaiso also set the Horizon League single-season record for 3-pointers made (330) during the 2007-2008 season. Drew was recognized among the league's and nation's top assistant coaches by Hoop Scoop and Jeff Goodman of FoxSports.com and also has been named among the Top Recruiters of Chicago by the Chicago Sun-Times.

As a student-athlete, Drew cemented himself as the best player in Valparaiso men's basketball history. Drew, who arrived at Valpo after earning Indiana Mr. Basketball honors and being named Indiana Gatorade Player of the Year in 1994, began his career by garnering Mid-Continent Conference Newcomer of the Year and Mid-Con Tournament MVP honors as a freshman. Drew, a four time All-Conference honoree, shined during the conference tournaments, earning All-Tournament Team honors each of his four seasons and picking up three Mid-Continent Conference Tournament MVP awards. He was also twice decorated as Mid-Con Most Valuable Player, one of only four players to be so honored twice in their career. Drew's career culminated as a senior by being named a Third Team All-American by the Basketball Times.

In addition to his individual accolades, Drew led the Crusaders to four Mid-Continent Conference regular season championships, four tournament titles and three trips to the NCAA Tournament. Drew, the career leader in points (2,142), three-point field goals (364) and assists (626) at Valpo, etched his name into the American consciousness in 1998 when he hit "The Shot" in the Opening Round of the NCAA Tournament to beat Ole Miss. The play, in which Drew caught a tip pass from teammate Bill Jenkins off a full-court feed from Jamie Skyes, won Drew an ESPY award and gave Valpo its first NCAA Tournament win in school history, propelling the Crusaders to the Sweet Sixteen.

Drew also excelled internationally during his time on the court with the Crusaders, playing for the gold-medal winning Team USA at the World University Games in 1997. Following his collegiate career, Drew again made school history when the Houston Rockets drafted him with the 16th pick in the 1998 NBA Draft, the first time a Crusader had been chosen in the first round. Drew's NBA career lasted six seasons with the Rockets, Chicago Bulls, and Charlotte and New Orleans Hornets, with his best season coming in 2000-2001 when he started 41 games for the Bulls, averaging 6.3 points and 3.9 assists per game. A prolific shooter, Drew set a Hornet record when he connected on nine consecutive three-point attempts. Twice as a pro, he competed in the postseason, with Houston in 1999 and again in 2002 as a member of the Charlotte Hornets.

Over the course of his NBA career, Drew scored over 1,000 points and made 37% of his three-point attempts. In 1999, he was honored by the NBA with the Henry P. Iba Citizen Athlete Award for sportsmanship. Drew played alongside 12 NBA All-Stars during his time in the NBA, including three players who were named among the Top 50 NBA Players of All Time. He also played under a quintet of head coaches who have combined for five NBA Championship rings. Following his six seasons in the NBA, Drew played professionally overseas for a season, playing for Reggio Calabria (Italian Serie A) and Pamesa Valencia (Spanish Liga ACB) before returning to the States to join the Crusader coaching staff.

Drew is twice a member of the Valparaiso University Hall of Fame, as he was inducted as an individual in 2003 and as part of the 1997-1998 Sweet Sixteen team in 2009. He also has been honored as one of the 150 most influential people in Valparaiso University's 150 years.

Drew graduated from Valparaiso in 1998 with a degree in sports management and a minor in business. He and his wife Tara currently reside in Valparaiso.





Contact: AARON LEAVITT Aaron.Leavitt@valpo.edu

Office: 219.464.6953 Cell: 219.476.6680 www.valpoathletics.com

Valpo Sports Media Relations Athletics-Recreation Center 1009 Union Street Valparaiso IN 46383

## #2 Jordan Coleman

## Guard \* 6'4" \* 185 lbs. \* Junior North Hollywood, Calif. \* Calabasas [Southwestern Illinois College/Hawai'i]

**2012-13:** Impressive in his Crusader debut Nov. 9 in win over Georgia Southern ... finished second on the team with 15 points ... knocked down all four of his 3-point attempts ... also added five rebounds in the win over the Eagles ... scored six points off the bench in Nov. 13 win over Northern Illinois ... tallied six points



in six rebounds Nov. 15 at Nebraska ... threw down a trio of dunks en route to eight points on 4-of-6 shooting in Nov. 23 win over Chicago State ... scored four points, grabbed three rebounds and blocked a pair of shots in Dec. 5 win over IPFW ... posted six points, four rebounds and a pair of assists Dec. 17 at Oakland ... registered season-high four steals while also scoring eight points and grabbing three rebounds in win over Purdue Calumet Dec. 22 ... scored ten points off the bench to help in Dec. 29 win at Murray State ... tallied nine points and career-high eight rebounds in win over Cleveland State Jan. 4 ... matched season high with four made field goals, totaling nine points to go with four rebounds and two blocked shots in Feb. 5 win over UIC.

**Southwestern Illinois College:** Played in 27 games as a sophomore at Southwestern Illinois Junior College last year ... an All-Conference honoree ... helped team to 21 victories ... finished second on the team with 10.2 points per game ... also averaged three rebounds and three assists per game.

Hawai'i: Appeared in two games off the bench for the Warriors in the 2010-2011 season.

**Prep:** Played at Calabasas High School (Calif.) ... averaged 19.8 points and 5.5 rebounds per game during senior season ... first-team All-California Interscholastic Federation honoree ... named Player of the Year by the Ventura County Coaches Association ... also named league MVP, as well as team MVP.

Personal: Jordan is the son of Jennifer Duren Coleman and Hugh and Tanya Coleman ... major is education ... born September 19, 1992.

CAREER HIGHS (at Valpo)		
Points	15, Georgia Southern (11/9/12)	
Rebounds	8, Cleveland State (1/4/13)	
Assists	2, three times (M.R. 2/1/13)	
Steals	4, Purdue Calumet (12/22/12)	
Blocks	2, twice (M.R. 2/5/13)	
FG Made	4, three times (M.R. 2/5/13)	
3PT Made	4, Georgia Southern (11/9/12)	
FT Made	4, twice (M.R. 1/30/13)	

2012-2013 SEASON HIGHS				
Points	15, Georgia Southern (11/9/12)			
Rebounds	8, Cleveland State (1/4/13)			
Assists	2, three times (M.R. 2/1/13)			
Steals	4, Purdue Calumet (12/22/12)			
Blocks	2, twice (M.R. 2/5/13)			
FG Made	4, three times (M.R. 2/5/13)			
3PT Made	4, Georgia Southern (11/9/12)			
FT Made	4, twice (M.R. 1/30/13)			



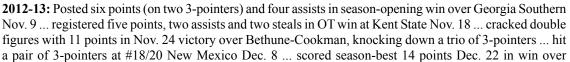
## Men's Basketball Game Notes

Contact: AARON LEAVITT Aaron.Leavitt@valpo.edu

Office: 219.464.6953 Cell: 219.476.6680 www.valpoathletics.com Valpo Sports Media Relations Athletics-Recreation Center 1009 Union Street Valparaiso IN 46383

## #3 Will Bogan

## Guard \* 6'1" \* 175 lbs. \* 5th/Senior Boise, Idaho \* Vallivue [Ole Miss]





Purdue Calumet, knocking down four 3-pointers ... knocked down 5-of-6 from the floor, including three 3-pointers, in Jan. 4 win over Cleveland State ... matched career high with four assists while not committing a turnover Jan. 12 in win at Milwaukee ... knocked down a trio of 3-pointers in Jan. 19 win over Wright State ... tied for team-high honors with 12 points, hitting four 3-pointers, in Feb. 1 win against Milwaukee ... hit pair of 3-pointers and handed out three assists in win over UIC Feb. 5 ... canned three 3-pointers in 11-point effort at Cleveland State Feb. 9.

2011-12: Played in 34 games, including 32 starting assignments ... averaged 7.2 points per game ... hit the second most three-point field goals (61) among Crusaders while boasting the team's top three-point field goal percentage (40.9) ... three-point percentage good for seventh in the Horizon League ... added 49 assists and 23 steals ... scored five points against Arizona in first career regular season game as a Crusader (Nov. 7) ... contributed a career-high 19 points to go along with a season-high four assists at Georgia Southern (Nov. 11) ... scored 12 points and grabbed four rebounds against IU Kokomo (Nov. 19) ... opened Horizon League play with an 11-point performance in a win against Butler ... (Dec. 3) ... scored 15 points to go along with four rebounds and four steals against IPFW (Dec. 7) ... posted 11 points in loss to Oakland (Dec. 17) ... scored 18 points, including 4-of-8 from three, against Northern Illinois (Dec. 20) ... registered 15 points in game with IUPUI (Dec. 23) ... scored a season-high and career-high 23 points at Detroit ... made a career-high seven three-pointers (Jan. 6) ... 11 points on 4-of-6 shooting against Youngstown State (Jan. 13) ... recorded nine points at home against Detroit (Feb. 2) ... nine points and three assists versus UIC (Feb. 14) ... 16-point effort against Loyola (Feb. 21) ... scored 14 points in regular season finale against Butler (Feb. 24) ... played all 40 minutes and scored six points in loss to Miami in the opening round of the NIT (March 14) ... named Valparaiso athletic department's Male Newcomer of the Year by SAAC.

Ole Miss: Appeared in 48 games over his three years ... made seven starts as a freshman in 2008-2009 ... averaged 2.3 points per game, including a career-high 16 points at Arkansas, and tied for third on the team with 44 assists as a freshman ... played in four games in 2009-2010 before suffering injury, for which he was granted a medical redshirt ... saw action in 14 games in 2010-11 for the Rebels ... was a member of the SEC Academic Honor Roll throughout his tenure.

**Prep:** A four-year letterwinner for the Falcons ... earned 5A State Player of the Year honors from the Idaho Statesman after averaging 16.7 points, 3.8 assists and 3.7 steals per game in his final season ... led Vallivue to Idaho 5A State championship as a senior ... set school record in 2007-2009 for most steals in a season ... named 5A South Idaho Player of the Year and an All-State First Team selection after helping Vallivue to the state consolation championship as a junior ... named team's Most Valuable Player and also served as team captain ... also earned two letters in tennis ... a member of National Honor Society ... played AAU basketball for Boise Elite ... made the Top

OAILLI	mono (at vaipo)
Points	23, at Detroit (1/6/12)
Rebounds	4, five times (M.R. 11/13/12)
Assists	4, three times (M.R. 1/12/13)
Steals	4, at IPFW (12/7/11)

CAREER HIGHS (at Valno)

 Blocks
 1, twice (M.R. 2/9/12)

 FG Made
 8, twice (M.R. 1/6/12)

 3PT Made
 7, at Detroit (1/6/12)

 FT Made
 5, Butler (2/24/12)

20 "Best of the Best" All-Star Game at the Double Pump Elite Camp in 2006-2007.

**Personal:** Will is the son of Bill and Janelle Bogan ... working towards his MBA at Valpo after graduating from Ole Miss in three years with a bachelor's degree in managerial finance ... born September 6, 1989.

2012-2013 SEASON HIGHS		
Points	14, Purdue Calumet (12/22/12)	
Rebounds	4, Northern Illinois (11/13/12)	
Assists	4, twice (M.R. 1/12/13)	
Steals	3, at Youngstown State (1/30/13)	
Blocks	None	
FG Made	5, twice (M.R. 1/4/13)	
<b>3PT Made</b>	4, twice (M.R. 2/1/13)	
FT Made	4, Green Bay (1/23/13)	



## Men's Basketball Game Notes

Contact: AARON LEAVITT Aaron.Leavitt@valpo.edu Office: 219.464.6953 Cell: 219.476.6680 www.valpoathletics.com

Valpo Sports Media Relations Athletics-Recreation Center 1009 Union Street Valparaiso IN 46383

## **#4 LaVonte Dority**

## Guard \* 6'1" \* 200 lbs. \* Junior Chicago, III. \* Foreman [South Florida]

**Valpo:** Made his Crusader debut Dec. 15 at Missouri State after sitting out the first semester due to NCAA transfer regulations ... led all players in his Valpo debut, scoring 20 points (4-7 FG, 3-6 3PT, 9-10 FT) ... scored 12 of his points against the Bears, including 7-8 from the free throw line, after starting the second half ... led Crusaders in his second Valpo game as well, scoring 14 points Dec. 17 at Oakland ... earned first



Crusader start Dec. 20 against IUPUI ... posted seven points and four assists in the win over the Jaguars ... paced all players with 19 points in Dec. 22 win over Purdue Calumet ... hit season-best 10 free throws on 12 attempts against the Peregrines ... also led all players with four assists versus PUC ... perfect 8-for-8 from foul line en route to 10 points Jan. 2 against Loyola ... scored nine points off the bench in Jan. 4 win over Cleveland State. ... returned to hometown of Chicago with 18-point, four-assist performance in win at UIC Jan. 9 ... chipped in 10 points off the bench, including eight in the first half, in Jan. 12 win at Milwaukee ... recorded nine points and four assists in Jan. 17 win at Detroit ... tallied 13 points in Jan. 30 game at Youngstown State ... set season high with five assists and also totaled nine points in Feb. 1 win over Milwaukee ... hit three 3-pointers en route to 13 points in win over UIC Feb. 5.

**South Florida:** Played in nine games, including seven starting assignments, in 2011-2012 before deciding to transfer ... averaged three points per game ... shot 45.5 percent from three-point range ... six-point, three-rebound effort against Florida Southern (Nov. 16) ... scored career-high eight points in 16 minutes against Georgia Southern (Nov. 23) ... appeared in 26 games off the bench for the Bulls as a freshman ... tallied season-high seven points against Liberty (Nov. 23) ... hauled in three rebounds against Texas Tech (Nov. 27) ... handed out four assists against Notre Dame (Feb. 12).

**Prep:** A product of Edwin G. Foreman High School in Chicago ... averaged 20 points, six assists and 4.8 rebounds ... earned First Team All-City honors, as well as All-Conference and All-State accolades ... helped the Hornets finish 19-7 in the Chicago Public League ... rated by ESPN as one of the top 50 point guards in the country ... played AAU with Illinois Heat and Chicago Elite.

Personal: LaVonte is the son of Lorenzo James and Toya Dority ... major is communication ... born October 28, 1991.

CAREER HIGHS (at Valpo)		
Points	20, at Missouri State (12/15/12)	
Rebounds	3, twice (M.R. 1/30/13)	
Assists	5, Milwaukee (2/1/13)	
Steals	2, four times (M.R. 12/29/12)	
Blocks	1, twice (M.R. 1/2/13)	
FG Made	6, at UIC (1/9/13)	
3PT Made	3, twice (M.R. 1/9/13)	
FT Made	10, Purdue Calumet (12/22/12)	

2012-2013 SEASON HIGHS		
Points	20, at Missouri State (12/15/12)	
Rebounds	3, twice (M.R. 1/30/13)	
Assists	5, Milwaukee (2/1/13)	
Steals	2, four times (M.R. 12/29/12)	
Blocks	1, twice (M.R. 1/2/13)	
FG Made	6, at UIC (1/9/13)	
3PT Made	3, three times (M.R. 2/5/13)	
FT Made	10, Purdue Calumet (12/22/12)	



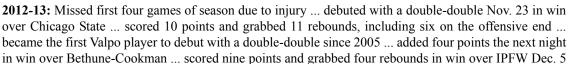
## Men's Basketball Game Notes

Contact: AARON LEAVITT Aaron.Leavitt@valpo.edu **Office:** 219.464.6953 **Cell:** 219.476.6680 www.valpoathletics.com

Valpo Sports Media Relations Athletics-Recreation Center 1009 Union Street Valparaiso IN 46383

## **#5 Bobby Capobianco**

## Forward \* 6'10" \* 245 lbs. \* Senior/Junior Loveland, Ohio \* Loveland [Indiana]





... matched career high with 10 points in win at Missouri State Dec. 15 ... started the second half against the Bears ... narrowly missed a double-double Dec. 17 at Oakland, posting nine points and nine rebounds ... hit the first two 3-pointers of his Valpo career against the Grizzlies ... went 4-6 from the floor for 10 points Dec. 20 in win over IUPUI ... also grabbed seven rebounds, including five on the offensive glass, against the Jaguars ... made first start in a Crusader uniform Dec. 22 against Purdue Calumet ... tallied four points and seven rebounds in the win over the Peregrines ... came off bench with seven points and six rebounds in Dec. 29 win at Murray State ... scored six points in Jan. 4 win over Cleveland State ... tallied six points and six rebounds in win at UIC Jan. 9 ... totaled six points and five rebounds (four offensive) in just nine minutes in win at Detroit Jan. 17 ... scored seven points and pulled down five rebounds in Jan. 23 win over Green Bay ... approached double-double in Feb. 1 win over Milwaukee, tallying eight points and team-high nine rebounds ... also blocked a pair of shots against the Panthers ... nearly registered a triple-double off the bench in Feb. 5 win over UIC, finishing the night with 10 points, nine rebounds and nine assists ... the nine helpers surpassed his season total of eight assists through his first 19 games ... became the first player to put up a 10/9/9 line or better off the bench in Division I since March 2008 ... scored season-high 13 points in just 13 minutes off the bench Feb. 9 in win at Cleveland State ... grabbed seven rebounds and tallied season-best three steals at Wright State Feb. 12.

**2011-12:** Sat out last season in accordance with NCAA transfer regulations ... has two years of eligibility remaining ... spent summer of 2012 traveling with U.S. Eagles men's basketball team on a tour of East Asia, averaging 17 points and nine rebounds per game.

**Indiana:** Appeared in 57 games over two seasons with the Hoosiers ... made five starts for IU as a freshman ... totaled 96 points and 112 rebounds over his two years ... set a career high as a freshman with eight points against Northwestern ... pulled down 10 rebounds in win over George Mason ... an All-Big Ten Academic Team selection

**Prep:** A four-year letterwinner with the Tigers ... earned a top-100 ranking in the Class of 2009 from ESPN.com ... finished prep career as Loveland's all-time leading scorer, rebounder and shot blocker ... named league Player of the Year as a senior ... averaged a double-double in each of his final three seasons ... played in the Ohio North/South All-Star game ... also chosen to participate in the NBA Players Association camp ... played AAU for prestigious Indiana Elite program, which was the national runner-up in 2008.

**Personal:** Bobby is the son of Bob and Barbara Capobianco ... major is communication ... born October 22, 1990.

CAREER HIGHS (at Valpo)	
Points	13, at Cleveland State (2/9/13)
Rebounds	11, Chicago State (11/23/12)
Assists	9, UIC (2/5/13)
Steals	3, at Wright State (2/12/13)
Blocks	2, twice (M.R. 2/1/13)
FG Made	4, four times (M.R. 2/9/13)
<b>3PT Made</b>	2, at Oakland (12/17/12)
FT Made	5, at Cleveland State (2/9/13)

2012-2013 SEASON HIGHS		
Points	13, at Cleveland State (2/9/13)	
Rebounds	11, Chicago State (11/23/12)	
Assists	9, UIC (2/5/13)	
Steals	3, at Wright State (2/12/13)	
Blocks	2, twice (M.R. 2/1/13)	
FG Made	4, four times (M.R. 2/9/13)	
3PT Made	2, at Oakland (12/17/12)	
FT Made	5, at Cleveland State (2/9/13)	





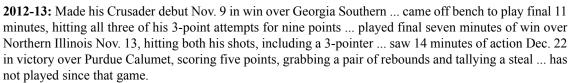
Contact: AARON LEAVITT Aaron.Leavitt@valpo.edu

**Office:** 219.464.6953 **Cell:** 219.476.6680 www.valpoathletics.com

Valpo Sports Media Relations Athletics-Recreation Center 1009 Union Street Valparaiso IN 46383

## **#10 Alex Rossi**

Guard \* 6'5" \* 200 lbs. \* Junior/Soph. Winnetka, III. \* New Trier [California]





**2011-12** [California]: Came off the bench to play in three games, totaling 16 minutes ... played four minutes and scored two points against Utah (Jan. 14) ... hit a three-pointer in seven minutes against Arizona State (Feb. 4) ... played five minutes against USC (Feb. 9).

2010-11 [California]: Sat out the 2010-2011 season at Cal as a medical redshirt.

**Prep:** Named the Central Suburban League Player of the Year at New Trier High School ... second team all-state as a senior ... honorable mention all-state as a junior ...played football and baseball ... competed on the AAU Rising Stars club team.

Personal: Alex is the son of Bill and Lee Ann Rossi ... major is finance ... born Sept. 19, 1991.

CAREER HIGHS (at Valpo)	
Points	9, Georgia Southern (11/9/12)
Rebounds	2, Purdue Calumet (12/22/12)
Assists	1, Northern Illinois (11/13/12)
Steals	1, Purdue Calumet (12/22/12)
Blocks	None
FG Made	3, Georgia Southern (11/9/12)
3PT Made	3, Georgia Southern (11/9/12)
FT Made	None

2012-2013 SEASON HIGHS		
Points	9, Georgia Southern (11/9/12)	
Rebounds	2, Purdue Calumet (12/22/12)	
Assists	1, Northern Illinois (11/13/12)	
Steals	1, Purdue Calumet (12/22/12)	
Blocks	None	
FG Made	3, Georgia Southern (11/9/12)	
3PT Made	3, Georgia Southern (11/9/12)	
FT Made	None	



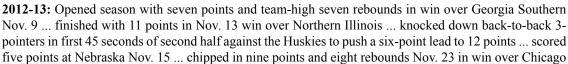
## Men's Basketball Game Notes

Contact: AARON LEAVITT Aaron.Leavitt@valpo.edu

Office: 219.464.6953 Cell: 219.476.6680 www.valpoathletics.com Valpo Sports Media Relations Athletics-Recreation Center 1009 Union Street Valparaiso IN 46383

## #12 Ben Boggs

## Guard \* 6'4" \* 185 lbs. \* Senior Roanoke, Va. \* Hidden Valley [Virginia Tech]





State ... tallied eight points in Nov. 24 victory over Bethune-Cookman ... scored six points and shut down IPFW leading scorer Frank Gaines defensively in second half of Dec. 5 win ... was a perfect 5-of-5 from the floor, including a 3-pointer, for 11 points Dec. 17 at Oakland ... scored season-high 12 points Dec. 20 in victory over IUPUI ... matched season high the next time out as well, again scoring 12 points Dec. 22 in win over Purdue Calumet ... scored five points over two possessions with under six minutes to play to give Valpo the lead for good in Dec. 29 win at Murray State ... sat out Jan. 4 game vs. Cleveland State due to injury, his first DNP since becoming eligible 10 games into the 2011-12 season ... after sitting out first half Jan. 9 at UIC, played seven second-half minutes, scoring a basket in the final 30 seconds to help secure the win ... scored six points and grabbed four rebounds Jan. 30 at Youngstown State ... scored 10 points in first six minutes en route to matching season high with 12 points in return to starting lineup in win over Milwaukee Feb. 1.

2011-12: Sat out first semester due to NCAA transfer regulations ... debuted Dec. 17 against Oakland ... eventually played in 24 games, starting each of the Crusaders' last 20 contests ... averaged 4.5 points and 3.2 rebounds per game ... shot over 80% from the free throw line ... scored seven points in his Valpo debut against the Grizzlies ... tallied six points each in games at IUPUI (Dec. 23) and versus Green Bay (Dec. 31) ... pulled down season-best eight rebounds in win over Youngstown State (Jan. 13) ... registered first double-digit scoring game at Loyola (Jan. 19), shooting 5-of-6 from floor ... hit all three of his 3-point attempts against the Ramblers ... posted season-high 17 points to go with seven rebounds at Green Bay (Jan. 26) ... was a perfect 5-for-5 from behind the arc and 6-for-7 overall ... tallied eight points and six rebounds at Milwaukee (Jan. 28) ... pulled down six rebounds against Wright State (Feb. 4) and at Loyola Marymount (Feb. 17) ... scored 11 points, including hitting all seven of his free throw attempts, in regular season finale win over Butler (Feb. 24) ... named to the Horizon League Academic Honor Roll ... member of the NABC Honors Court.

**Virginia Tech:** Appeared in 25 games off the bench for the Hokies as a freshman ... played in four games last season before transferring at the semester break ... totaled 61 points and 35 rebounds for Virginia Tech ... an ACC All-Academic Team selection.

**Prep:** A three-year letterwinner for the Titans ... ranked as high as the No. 26 shooting guard nationally in his class by ESPN.com ... First Team All-State, All-Region and All-District selection as a sophomore and a junior ... also named Metro Player of the Year and Roanoke Times Timesland Player of the Year in 2008 as a junior ... missed senior season due to injury ... ended career as a 1,000-point scorer ... played AAU basketball for East Coast Fusion.

Personal: Ben is the son of John and Sherry Boggs ... major is sports management ... born July 12, 1990.

CAREER HIGHS (at Valpo)	
Points	17, at Green Bay (1/26/12)
Rebounds	8, twice (M.R. 11/23/12)
Assists	4, at Cleveland State (2/9/12)
Steals	2, four times (M.R. 2/1/13)
Blocks	1, twice (M.R. 2/2/12)
FG Made	6, at Green Bay (1/26/12)
3PT Made	5, at Green Bay (1/26/12)
FT Made	7, Butler (2/24/12)

2012-2013 SEASON HIGHS		
Points	12, three times (M.R. 2/1/13)	
Rebounds	8, Chicago State (11/23/12)	
Assists	2, four times (M.R. 2/12/13)	
Steals	2, twice (M.R. 2/1/13)	
Blocks	None	
FG Made	5, three times (M.R. 2/1/13)	
3PT Made	3, Northern Illinois (11/13/12)	
FT Made	4, twice (M.R. 12/29/12)	



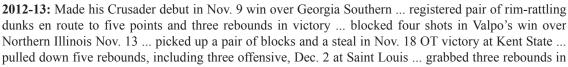
## Men's Basketball Game Notes

Contact: AARON LEAVITT Aaron.Leavitt@valpo.edu Office: 219.464.6953 Cell: 219.476.6680 www.valpoathletics.com

Valpo Sports Media Relations Athletics-Recreation Center 1009 Union Street Valparaiso IN 46383

## **#14 Vashil Fernandez**

## Forward \* 6'10" \* 240 lbs. \* Sophomore Kingston, Jamaica/Princeton Day [Md.] Academy





just six minutes of play in Dec. 5 win over IPFW ... grabbed season-high six rebounds and also blocked a pair of shots Dec. 22 in win over Purdue Calumet ... chipped in two points and two rebounds Jan. 4 in win over Cleveland State ... threw down dunk while being fouled en route to four points in Jan. 12 win at Milwaukee ... scored season-high six points, including a pair of dunks, and blocked two shots Feb. 1 in win over Milwaukee ... tallied two points, two rebounds and two blocks in Feb. 5 rout of UIC.

**International:** Made his senior international debut for Jamaica at the 2012 FIBA Men's Central American and Caribbean Basketball Championship (Centrobasket) ... debuted in win over U.S. Virgin Islands, grabbing a rebound in two minutes of action ... played three minutes and pulled down a board in bronze medal win against Panama, Jamaica's top-ever finish at the tournament.

2011-12: Sat out his first season at Valparaiso.

**Prep:** Concluded high school career last season at Princeton Day Academy in Maryland ... came on strong later in the season, posting a double-double over the second half of the year while also registering nearly five blocks per game ... helped Princeton Day to National Christian Schools Athletics Association (NCSAA) regional title ... previously played at Calabar H.S. in Jamaica ... averaged nearly a triple-double in points, rebounds and blocked shots ... led conference during 2009-2010 season in both rebounds and blocked shots ... one of the founding players of the Jamaica Basketball Academy ... academically, ranked first in class in both 2008-2009 and 2009-2010.

Personal: Vashil is the son of Sophia Green ... major is international business ... born January 16, 1992.

CAREER HIGHS	
Points	6, Milwaukee (2/1/13)
Rebounds	6, Purdue Calumet (12/22/12)
Assists	1, four times (M.R. 12/5/12)
Steals	1, twice (M.R. 11/18/12)
Blocks	4, Northern Illinois (11/13/12)
FG Made	3, Milwaukee (2/1/13)
<b>3PT Made</b>	None
FT Made	2, IPFW (12/5/12)

2012-2013 SEASON HIGHS	
Points	6, Milwaukee (2/1/13)
Rebounds	6, Purdue Calumet (12/22/12)
Assists	1, four times (M.R. 12/5/12)
Steals	1, twice (M.R. 11/18/12)
Blocks	4, Northern Illinois (11/13/12)
FG Made	3, Milwaukee (2/1/13)
3PT Made	None
FT Made	2. IPFW (12/5/12)



## Men's Basketball Game Notes

Contact: AARON LEAVITT Aaron.Leavitt@valpo.edu Office: 219.464.6953 Cell: 219.476.6680 www.valpoathletics.com Valpo Sports Media Relations Athletics-Recreation Center 1009 Union Street Valparaiso IN 46383

## #15 Erik Buggs

## Guard \* 5'11" \* 160 lbs. \* 5th/Senior Memphis, Tenn. \* Mitchell





Mexico ... came off the bench in Dec. 20 win over IUPUI, breaking a string of 70 consecutive starts ... scored eight points in the win over the Jaguars ... tallied nine points and a pair of steals Jan. 2 versus Loyola ... matched career best with four steals to go with five points and three assists Jan. 4 in win over Cleveland State ... posted four rebounds, four assists and three steals in Jan. 12 win at Milwaukee ... tallied eight points, five rebounds and six assists in comeback win at Detroit Jan. 17 ... picked up last two of his assists within the final two minutes as part of game-ending 12-0 run ... set new career high with six steals while also tallying nine points and five assists in Jan. 23 win over Green Bay ... had seven points, an assist and three steals before the first media timeout against the Phoenix ... set season high with five made field goals, scoring 10 points, Jan. 30 at Youngstown State ... tallied eight points, including first career dunk, in Feb. 1 win over Milwaukee ... scored in double figures, tallying 10 points on 2-2 from the field and 6-6 from the foul line, in Feb. 5 win over UIC ... matched season high with five baskets en route to 11 points and teamhigh eight assists in win at Cleveland State Feb. 9.

2011-12: One of two players to start all 34 games for the Brown and Gold ... led the Crusaders with 103 assists ... finished tenth in the Horizon League averaging three per game ... boasted seventh best assist to turnover ratio (1.4) in the Horizon League ... added 40 steals (1.2/game), placing him tenth in the Horizon League ... scored six points and snatched five rebounds in season-opening loss to Arizona (Nov. 7) ... posted nine points and two steals against Georgia Southern (Nov. 11) ... added six points and five rebounds against IU-Kokomo (Nov. 19) ... registered a season-high 13 points in overtime triumph against Butler (Dec. 3) ... contributed five rebounds, a season-high six assists and three steals versus Northern Illinois (Dec. 20) ... tallied 12 points and four assists against Milwaukee (Dec. 29) ... hit game-winning coast-to-coast layup at the buzzer to clip Detroit 73-71 (Jan. 6) ... matched a season high with six assists against Youngstown State (Jan. 13) ... posted six rebounds and five assists at Loyola (Jan. 19) ... eight points and a season-high seven rebounds at Cleveland State (Feb. 9) ... scored nine points in regular season finale against Butler (Feb. 24) ... produced 11 points and three rebounds in win against Butler in semifinal action of the Horizon League Championships (March 3).

2010-11: Appeared in all 35 games as a redshirt sophomore for the Crusaders, starting 34 times ... averaged 2.8 points, 2.4 rebounds and a team-best 3.1 assists per game ... ranked ninth in the Horizon League in assists and fifth in assist/turnover ratio (1.88) ... tied for team-high honors with six assists and grabbed four rebounds in season opener Nov. 12 against IU Northwest ... pulled down six rebounds and handed out five assists in win over PNC Nov. 18 ... hit first three field goals of season in seven-point effort in win over Texas A&M-CC Nov. 27 ... handed out 12 assists over Lou Henson Award Tournament Dec. 20-21 ... dished out five helpers in win over Eastern Michigan ... set new season high with seven assists in championship game at Oakland Dec. 21 ... also matched season high with seven points against the Grizzlies ... grabbed a career-best eight rebounds in win over Ball State Dec. 28, leading all players ... chipped in season-best seven points and four assists as well against the Cardinals ... matched season high with seven points at Youngstown State in Feb. 5 win ... also grabbed five rebounds against the Penguins while not committing a turnover ... registered six assists against no turnovers in 32 minutes Feb. 21 at Green Bay ... matched season high with seven points and handed out six assists in Feb. 26 win against UIC ... scored all seven of his points in first half of HL quarterfinal win over Detroit Mar. 4 ... added five assists while committing just one turnover against the Titans ... scored season-best eight points in HL semifinal Mar. 5 at Milwaukee while also chipping in four assists.

**2009-10:** Played in just six games in 2009-2010 for the Crusaders before shutting down for the season due to injury ... awarded a medical redshirt and has three years of eligibility remaining ... scored season-high five points against IU South Bend Nov. 19 ... also came up with three assists and two steals versus IUSB ... grabbed season-best three rebounds in start against Arkansas-Fort Smith Nov. 29 ... tallied four assists versus Troy Nov. 28.

2008-09: Appeared in 29 games for the Crusaders during his freshman campaign ... started 23 times, including each of the first eight games of his career ... kicked off career with three straight double-figure scoring efforts, the first Crusader to do so in over a decade ... opened season with 13-point effort on 6-of-10 shooting in win over Marian Nov. 15 ... scored 11 points, including season-best four free throws, in victory over UCF Nov. 18 ... also registered three steals in win over the Knights ... led Valpo with season-best 16 points against San Diego Nov. 21 ... hit 6-of-10 shots from the field and 3-of-4 from behind the 3-point arc against the Toreros ... posted season-high eight assists Dec. 22 at UCF ... scored ten points on 4-of-5 shooting and hit both of his 3-point attempts in victory over North Park Dec. 30 ... also dished out five assists against the Vikings ... connected on 6-of-10 shots from the field for 14 points in win over Milwaukee Jan. 22 ... also pulled down a season-high seven rebounds versus the Panthers ... handed out five assists at Detroit Feb. 7 ... came up with three steals in winning effort against Loyola Feb. 13 ... hit all three of his shots from the field, scoring ten points and also tallying three steals against Youngstown State Feb. 28.

Prep: Earned four letters in basketball, playing senior season at Mitchell after spending first three years at White Station H.S. ... a McDonald's All-American nominee ... earned All-State honors as a senior ... also was a Tennessee All-Star and Memphis All-Star selection during season at Mitchell ... helped Tigers to berth in state championship

CAREER HIGHS	
Points	16, vs. San Diego (11/21/08)
Rebounds	8, Ball St. (12/28/10)
Assists	9, Georgia Southern (11/9/12)
Steals	6, Green Bay (1/23/13)
Blocks	1, 16 times (M.R. 2/1/13)
FG Made	6, four times (M.R. 12/29/11)
<b>3PT Made</b>	3, vs. San Diego (11/21/08)
FT Made	7, at Kent State (11/18/12)

game with a 30-5 record ... named region MVP as a junior while playing for White Station ... earned All-District 16 and All-Region 16 AA honors in each of his four seasons of varsity basketball ... team captain as a senior ... also ran track and field and played football ... earned First Tennessee Academic All-Star accolades ... a member of National Honor Society.

**Personal:** Erik is the son of Steven and Katheryn Buggs ... has one daughter, Kyleigh ... major is sports management ... born January 30, 1990.

2012-2013 SEASON HIGHS	
Points	15, at Kent State (11/18/12)
Rebounds	5, at Detroit (1/17/13)
Assists	9, Georgia Southern (11/9/12)
Steals	6, Green Bay (1/23/13)
Blocks	1, five times (M.R. 2/1/13)
FG Made	5, twice (M.R. 2/9/13)
3PT Made	1, four times (M.R. 2/1/13)
FT Made	7, at Kent State (11/18/12)



## Men's Basketball Game Notes

Contact: AARON LEAVITT Aaron.Leavitt@valpo.edu

**Office:** 219.464.6953 **Cell:** 219.476.6680 www.valpoathletics.com

Valpo Sports Media Relations Athletics-Recreation Center 1009 Union Street Valparaiso IN 46383

## #23 Matt Kenney

## Guard \* 6'4" \* 205 lbs. \* Senior Mooresville, Ind. \* Mooresville

2012-13: Opened season with seven points against Georgia Southern in Nov. 9 win ... busted out with 16 second-half points in Nov. 13 victory over Northern Illinois ... hit all six of his shot attempts in the second half, all within a span of 9:31, after not scoring in the first half ... ended game 6-of-8 from the field ... tallied six rebounds and three assists Nov. 15 at Nebraska ... went for 16 points, six rebounds and five assists off the bench Nov. 18 in OT win at Kent State ... matched career high with seven assists while not committing a turnover in Nov. 23 win over Chicago State ... grabbed six rebounds in win over Bethune-Cookman Nov. 24 ... hit a pair of 3-pointers en route to tying for team-high honors with 10 points Dec. 2 at Saint Louis ... inserted into starting lineup for first time this season Dec. 20 against IUPUI ... responded with 15 points, six assists and four rebounds in the win over the Jaguars ... handed out team-high four assists in Dec. 22 win at Murray State ... led Crusaders with 14 points in Jan. 4 win over Cleveland State ... hit four late free throws to secure Jan. 9 win at UIC ... tallied 11 points, five rebounds, three assists and three blocked shots Jan.



... responded with 15 points, six assists and four rebounds in the win over the Jaguars ... handed out team-high four assists in Dec. 22 win at Murray State ... led Crusaders with 14 points in Jan. 4 win over Cleveland State ... hit four late free throws to secure Jan. 9 win at UIC ... tallied 11 points, five rebounds, three assists and three blocked shots Jan. 12 in win at Milwaukee ... knocked down a pair of key late 3-pointers to help spur come-from-behind win at Detroit Jan. 17 ... ended the night with 12 points, hitting 4-of-5 from 3-point range, to go with four rebounds and four assists ... posted near-season highs across the board with 15 points, four rebounds and sassists in Jan. 19 win over Wright State ... made it four straight games in double figures with 10 points in win over Green Bay Jan. 23 ... also pulled down a season-high nine rebounds against the Phoenix ... did not play Feb. 1 versus Milwaukee ... returned to action off the bench Feb. 5 in win over UIC, recording nine points, five rebounds and five assists ... scored 15 points off the bench in Feb. 12 win at Wright State, including key basket with 42 seconds to play ... also added five rebounds and three assists against the Raiders.

2011-12: Played in 33 games as a junior, earning 14 starting assignments ... started the first 14 games he appeared in ... led team with 27 blocks on the season ... averaged 7.3 points and 4.5 rebounds per game... shot 48.6 percent from the field ... third on the team with 35 steals, just over one per contest ... contributed 12-point, five-rebound effort against Georgia Southern (Nov. 11) ... added seven points and seven rebounds against Holy Cross (Nov. 14) ... near double-double (11 points, nine rebounds) against Akron ... also added five assists against the Zips (Nov. 18) ... turned in 10 points against IU-Kokomo (Nov. 19) ... scored nine points to go along with four rebounds and four assists against Duquesne (Nov. 20) ... tallied seven points and four rebounds to kick off Horizon League play at Butler ... connected on three-point play with 32 seconds remaining in overtime to trigger win against the Bulldogs (Dec. 3) ... scored 13 points on 5-of-10 shooting against IPFW (Dec. 7) ... produced 12 points and four boards versus Bowling Green (Dec. 10) ... added seven points, eight rebounds and matched career-high with seven assists against Oakland (Dec. 17) ... posted nine points and two steals at Northern Illinois (Dec. 20) ... balanced effort against IUPUI ... nine points, five boards, six assists and a season-high four steals (Dec. 23) ... four points and nine rebounds versus Milwaukee (Dec. 29) ... came off the bench to score a season-high 21 points against Green Bay (Dec. 31) ... near double-double with 10 points and nine rebounds against Cleveland State (Jan. 15) ... matched a career high with four blocks at UIC (Jan. 21) ... registered 11 points and four assists versus Wright State (Feb. 4) ... scored 14 points to go along with seven rebounds, five assists and two blocks against UIC (Feb. 14) ... eight-point, six-rebound effort against Loyola (Feb. 21) ... scored seven points and grabbed 10 rebounds in the Horizon League Championship title game (March 6).

2010-11: Appeared in 32 games in his sophomore year at Valpo, starting three times ... averaged 6.0 points, 3.9 rebounds and 2.4 assists per game ... increased averages to 7.6 ppg and 4.7 rpg in Horizon League play ... scored eight points and grabbed six defensive rebounds in season-opening win over IU Northwest Nov. 12 ... connected on 4-of-4 from the field en route to 11 points against PNC Nov. 18 ... matched season high with 11 points, including perfect 4-of-4 effort from the foul line, Nov. 26 against Northern Colorado ... set new season highs with 16 points and eight rebounds in 21 minutes off the bench Jan. 16 at Detroit ... took advantage of second start of the year, tallying 11 points, six rebounds and tying season high with five assists in Jan. 21 win over Milwaukee ... tied his career high with five steals against Green Bay Jan. 23 ... also posted 13 points, seven rebounds and four assists versus the Phoenix ... matched season-best with 16 points against Butler Jan. 29 ... played 30 minutes off the bench Feb. 3 at Cleveland State, going for six points, eight rebounds and six assists ... set new season high for assists and tied career best in rebounds against the Vikings ... reached double figures for fifth time in six games with 10 points in win at Youngstown State Feb. 5 ... paced the Crusaders with seven rebounds Feb. 16 at Milwaukee ... posted six boards and a career-high tying seven assists Feb. 21 at Green Bay ... scored eight points, grabbed seven rebounds and dished out four assists in win over Detroit Mar. 4 in HL quarterfinal action.

2009-10: Saw action in all 32 games as a rookie with the Crusaders, starting on five occasions ... averaged 5.3 ppg, 2.3 rpg and 2.3 apg as a freshman ... increased averages to 13.2 ppg, 4.8 rpg and 3.0 apg in final five games of season ... scored in double figures five times during rookie campaign ... had a monster game in win over Loyola Feb. 17, hitting on 9-of-13 from the floor, including 3-of-5 from behind the 3-point line, and 6-of-7 from the free throw stripe for career-high 27 points ... also grabbed six rebounds against the Ramblers ... effort against Loyola came one game after then-season best 15 points at Youngstown State Feb. 13 ... had perhaps best all-around effort of freshman year against the Penguins, also tallying season bests of eight rebounds and five steals along with five assists ... scored 11 points Nov. 28 versus Troy, Jan. 31 at Green Bay (on 4-of-4 shooting) and Feb. 20 at Bowling Green ... registered career-high seven assists in win over Arkansas-Fort Smith Nov. 29 ... blocked season-best four shots in winning effort over Detroit Feb. 6 ... scored 10 points on 4-of-5 shooting in New Year's Eve win over Milwaukee ... grabbed six rebounds and dished out four assists in win over UIC Feb. 8.

Prep: A three-year letterwinner for the Pioneers ... named an Indiana All-Star following his senior year ... scored 19 points over the two-game series against the Kentucky All-Stars ... named conference Player of the Year as a senior while also earning All-State accolades ... received Indiana Top 40 honors ... also named the Metro-West Player

CAREER HIGHS	
Points	27, Loyola (2/17/10)
Rebounds	10, Detroit (3/6/12)
Assists	7, three times (M.R. 11/23/12)
Steals	5, twice (M.R. 1/23/11)
Blocks	4, twice (M.R. 1/21/12)
FG Made	9, Loyola (2/17/10)
<b>3PT Made</b>	4, twice (M.R. 1/17/13)
FT Made	6, twice (M.R. 1/16/11)

of the Year ... appeared in North/South All-Star Game as well as Hickory Husker All-Star Game ... finished his prep career as member of Mooresville's 1,000 point club ... also earned two letters in football ... named to All-State and All-Conference squads on the gridiron as a junior.

**Personal:** Matt is the son of Kevin and Bonnie Kenney ... sister Lauren played for the Crusader women's basketball team ... major is sports management ... born January 14, 1991.

2012-20	13 SEASON HIGHS
Points	16, twice (M.R. 11/18/12)
Rebounds	9, Green Bay (1/23/13)
Assists	7, Chicago State (11/23/12)
Steals	2, three times (M.R. 2/5/13)
Blocks	3, at Milwaukee (1/12/13)
FG Made	6, three times (M.R. 12/20/12)
3PT Made	4, at Detroit (1/17/13)
FT Made	5, Wright State (1/19/13)



## Men's Basketball Game Notes

**Contact: AARON LEAVITT** Aaron.Leavitt@valpo.edu

Office: 219.464.6953 Cell: 219.476.6680 www.valpoathletics.com Valpo Sports Media Relations Athletics-Recreation Center 1009 Union Street Valparaiso IN 46383

## #45 Ryan Broekhoff

## Forward \* 6'7" \* 215 lbs. \* Senior Frankston, Victoria, Australia \* Australian Institute of Sport

A preseason First Team All-Horizon League selection entering his senior year.



2012-13; Opened season with efficient performance in Nov. 9 win over Georgia Southern ... scored 14 points on 4-5 FG (2-3 3PT) and 4-4 FT ... scored 16 of Valpo's 23 first-half points in 69-46 win over Northern Illinois Nov. 13 ... ended the night with 20 points and 13 rebounds, reaching a double-double just 24:32 into the game ... led Crusaders with 10 rebounds at Nebraska Nov. 15 ... scored 15 points in OT win at Kent State Nov. 18 ... scoring 26 points in Nov. 23 win over Chicago State ... matched career high in the first half alone Nov. 24 in win over Bethune-Cookman, scoring 26 points in the first 20 minutes ... ended the night with a career-best 30 points (8-11 FG, 3-5 3PT, 11-11 FT) to go with seven rebounds ... led Valpo with 21 points, nine rebounds and four assists in Dec. 5 win over IPFW ... paced all players with 24 points, including a season-high five 3-pointers, and seven rebounds Dec. 8 at #18/20 New Mexico ... tallied 15 points (6-6 FT) and nine rebounds Dec. 15 in win at Missouri State ... picked up second double-double of season Dec. 17 at Oakland (10 pts, 10 reb) ... led Crusaders with 17 points and nine rebounds in win over IUPUI Dec. 20 ... sat out Dec. 22 game against Purdue Calumet ... returned to action Dec. 29 at Murray State with team-high 18 points and eight rebounds in winning effort ... totaled 15 points, seven rebounds and four assists Jan. 2 versus Loyola ... picked up third double-double Jan. 9 in win at UIC, leading the Crusaders with 21 points and 10 rebounds ... hat a career-high 7 triples at Milwaukee, the first of which came four seconds into the game ... went 9-13 from the field, including 7-9 from behind the arc ... came up with steal and hit two free throws with 17 seconds to play to give Crusaders the lead in 89-88 come-from-behind win at Detroit Jan. 17 ... ended the night with 18 points, nine rebounds, five assists, three steals and two blocks ... picked up another double-double in Jan. 19 comeback win over Wight 14 free throws made en route to 19 points and nine rebou

Summer 2012: One of 25 players on the 2012 Australian Boomers basketball squad ... one of 12 Australian players to be named to the Australian Boomers squad which faced China in the YouYi Games series ... saw 23 minutes of action over the three games in the series, making his senior international debut while scoring four points and grabbing a pair of rebounds ... invited to the Melbourne training camp for the Farewell Series against Greece ... was one of 15 finalists for a spot on the 12-player team which represented Australia in the 2012 Olympic Games.

2011-12: Named Horizon League Player of the Year after being tabbed a preseason Second Team All-Horizon League selection ... received Honorable Mention All-American accolades from the Associated Press ... started all 34 games for the Crusaders ... led team with 14.9 points and 8.5 rebounds per game ... paced Horizon League in rebounding ... reached double figures in points in all but five games ... tallied six 20-point performances ... posted 12 double-doubles (points and rebounds) ... started junior campaign with 18 points and nine rebounds at Arizona (Nov. 7) ... earned first double-double of the season with 22 points and 13 rebounds against Georgia Southern (Nov. 11) ... registered double-double (13 points, 11 rebounds in win against Duquesne in the 2K Sports Classic Benefiting Coaches vs. Cancer (Nov. 20) ... MVP of the Valparaiso Subregional of the 2K Sports Classic seven points and 11 rebounds in loss to No. 3 Ohio State (Nov. 25) ... opened Horizon League play with 13 points and 12 rebounds in overtime victory over Butler (Dec. 3) ... led all Crusaders with 20 points in loss to IPFW (Dec. 7) ... totaled 20 points, nine rebounds and four steals against Bowling Green (Dec. 10) ... contributed a double-double (18 points, 12 rebounds) in loss to Oakland (Dec. 17) ... 19-point, 11-rebound effort at Northern Illinois (Dec. 20) ... tallied double-double —18 points, 12 boards — versus Milwaukee (Dec. 29) ... 15 points, seven rebounds and a season-high five steals against Green Bay (Dec. 31) ... posted double-double at Wright State with 18 points (6-of-8 shooting) and 12 rebounds (Jan. 8) ... matched season-high with six assists versus Cleveland State (Jan. 15) ... near double-double with 14 points and nine rebounds at Green Bay (Jan. 26) ... carreer-high 26 points versus Detroit ... 6-for-6 from behind the arc (Feb. 2) ... totaled 24 points, including six three-pointers at Cleveland State (Feb. 9) ... turned in double-double (12 points, 11 boards) at Youngstown State (Feb. 11) ... scored 16 points vs. Loyola (Fe

Summer 2011: Represented Australia at the 26th World University Games ... tied for team-high scoring honors for Australia, averaging 10.9 points per game ... scored in double figures on five occasions, including a personal-best 19 points in a win over Hong Kong ... ripped down at least five rebounds in each of Australia's last four games, led by an eight-rebound effort against Israel.

2010-11: Appeared in all 35 games as a sophomore, starting 34 times ... third on the team in scoring with 10.3 ppg; led squad with 5.2 rpg ... led Horizon League, hitting at a 44.8% clip from 3-point range ... led the Crusaders with 39 blocked shots on the year; ranked sixth in the HL with 1.1 blocks/game ... also ranked among the league's top-10 in 3-pointers made/game (1.8, 7th) and assist/turnover ratio (1.54, 8th) ... scored 18 points on 7-of-11 shooting in opener Nov. 12 against IU Northwest ... posted team-high totals of 18 points and nine rebounds in win over PNC Nov. 18 ... led all players with a care-rhigh 23 points at Ohio Nov. 23 ... drilled all four of his second-half 3-point attempts en route to 15 points in comeback win over Northern Colorado Nov. 27 ... grabbed 10 rebounds in league win Jan. 7 over Youngstown State ... knocked down three triples, the last of which gave Valpo a six-point lead with 30 seconds to play, in win Jan. 9 against Cleveland State ... went 5-of-6 from behind the arc for 15 points Jan. 23 against Green Bay ... tied for team-high honors with 16 points, 14 of which came in the second half and overtime, in Youngstown State, recording 11 points and 14 rebounds ... 14 caroms marked new career high on the glass ... filled up the stat sheet in win over Detroit Feb. 10, posting 17 points, five rebounds, five assists, five steals and three blocks ... posted second-highest scoring game of career Feb. 16 at Milwaukee, tallying 21 points, including four 3-pointers ... went 5-of-6 from behind the arc in 20-point effort at Green Bay Feb. 21 ... broke three-game shooting slump with three triples Mar. 4 in HL quarterfinal win over Detroit, scoring 13 points and grabbing nine rebounds.

2009-10: Played in all 32 games as a freshman for the Crusaders, starting six times ... averaged 6.4 ppg and 4.0 rpg on the year ... scored in double figures seven times and pulled down double-digit rebounds twice ... scored career-high 20 points in just 18 minutes of play at Loyola Jan. 23 ... connected on 6-of-8 attempts from 3-point range in the win over the Ramblers ... scored 18 points, including four trifectas, and grabbed nine rebounds Feb. 8 against UIC ... went for 17 points and eight rebounds in just 17 minutes against Concordia (Wis.) Dec. 19 ... ripped down season-best 13 rebounds, including five on the offensive end, Feb. 4 versus Wright State ... reached double figures in rebounding again just two days later, pulling down 11 total rebounds, including 10 defensive, in Feb. 6 win over Detroit ... scored in double figures for the first time Nov. 27 at Georgia Southern, connecting on three 3-pointers en route to 14 points ... registered season-best four assists at IPFW Dec. 22 ... went 6-of-8 from the floor in 13-point, eight-rebound, three-block effort in win over Cleveland State Jan. 16 ... ripped down nine boards, including five on the offensive end in just 14 minutes against Detroit March 2 five on the offensive end, in just 14 minutes against Detroit March 2.

Summer 2009: Was a fixture in the starting lineup for the Australian squad at the 2009 FIBA U19 World Championships in New Zealand ... averaged 7.0 points and a team-best 7.1 rebounds per game for Australia, which finished the tournament in fourth place with a 7-2 overall record.

#### CAREER HIGHS **Points** 30, Bethune-Cookman (11/24/12) Rebounds 16, Butler (3/3/12) **Assists** 6, twice (M.R. 1/15/12) 5, twice (M.R. 12/31/11) Steals 4, #19/18 Purdue (12/7/10) **Blocks** FG Made 9, twice (M.R. 1/12/13) **3PT Made** 7, at Milwaukee (1/12/13) FT Made 14, Green Bay (1/23/13)

Prep: Spent two years in the basketball program at the prestigious Australian Institute of Sport ... alums from the AIS program include Andrew Bogut, Luc Longley, Patrick Mills and A.J. Ogilvy ... named Australian Junior Male Player of the Year on July 10, 2008 ... won gold medals at U20 and U18 national Australian championships ... named MVP of the U20 Australian national championship ... previously played for The Peninsula School ... was named to the Associated Grammar Schools Victoria All-Star team in 2007.

**Personal:** Ryan is the son of Jo Toebelman and Kevin Toebelman (step-father) and Wilm Broekhoff (father) ... major is exercise science ... born August 23, 1990.

2012-	2013 SEASON HIGHS
Points	30, Bethune-Cookman (11/24/12)
Rebounds	13, Northern Illinois (11/13/12)
Assists	5, at Detroit (1/17/13)
Steals	4, at Cleveland State (2/9/13)
Blocks	3, three times (M.R. 2/12/13)
FG Made	9, at Milwaukee (1/12/13)
3PT Made	7, at Milwaukee (1/12/13)
FT Made	14, Green Bay (1/23/13)



## Men's Basketball Game Notes

Contact: AARON LEAVITT Aaron.Leavitt@valpo.edu

Office: 219.464.6953 Cell: 219.476.6680 www.valpoathletics.com

Valpo Sports Media Relations Athletics-Recreation Center 1009 Union Street Valparaiso IN 46383

## #55 Kevin Van Wijk

## Forward \* 6'8" \* 240 lbs. \* Senior Hoofddorp, Netherlands Katholieke Scholengemeenschap Hoofddorp

A preseason First Team All-Horizon League selection entering his senior season.

2012-13: Opened season with team-high 16 points in Nov. 9 win over Georgia Southern ... went 5-for-8 from floor and 6-for-7 from the free throw line in just 20 minutes against the Eagles ... led Valpo with 20 points at Nebraska on Nov. 15 ... also pulled down six rebounds against the Huskers ... posted a career-high 25 points in Nov. 18 OT win at Kent State ... hit career-best 13-14 from FT line and also went 6-8 from the floor in the victory ... went for 12 points, all in the second half, and eight rebounds in Nov. 23 win over Chicago State ... scored 19 points, including 14 in the second half, and grabbed eight rebounds in victory over Bethune-Cookman Nov. 24 ... tied for team-high honors with 10 points (6-6 FT) at Saint Louis Dec. 2 ... posted 12 points and six rebounds in victory over Bethune-Cookman Nov. 24 ... tied for team-high honors with 10 points (6-6 FT) at Saint Louis Dec. 2 ... posted 12 points and six rebounds in victory over Bethune-Cookman Nov. 24 ... tied for team-high honors with 10 points (6-6 FT) at Saint Louis Dec. 2 ... posted 12 points and six rebounds in victory over Bethune-Cookman Nov. 24 ... tied for team-high honors with 10 points (6-6 FT) at Saint Louis Dec. 2 ... posted 12 points and six rebounds in victory over Bethune-Cookman Nov. 24 ... tied for team-high honors with 10 points (6-6 FT) at Saint Louis Dec. 2 ... tied for team-high honors with 10 points (6-6 FT) at Saint Louis Dec. 2 ... tied for team-high honors with 10 points and seven rebounds in victory over Bethune-Cookman Nov. 24 ... tied for team-high honors with 10 points and seven rebounds in victory over Bethune-Cookman Nov. 24 ... tied for team-high honors with 10 points on 4-of-6 shooting Dec. 17 at Oakland ... posted 15 points go 5-5 from the floor, in just 17 minutes in Dec. 22 win against Purdue Calumet ... registered eight points and nine rebounds Dec. 29 in win at Murray State ... posted 10 points and seven rebounds Jan. 2 versus Lovola ... scored 14 of his 16 points in win over UIC Jan. 9 in the first half, inclu

2011-12: Played in 31 games, all starts, for the Crusaders ... a First Team All-Horizon League selection ... second on the team with 14.1 points per game ... second on the team with 161 total rebounds ... averaged 5.2 boards per game ... six 20-point games ... shot 61.7 percent from the field, good for tops in the Horizon League and fifth in the nation ... twice named Horizon League Player of the Week (Jan. 16 and Nov. 21) ... set new career high with 18 points in season-opener against Arizona (Nov. 7) ... 10 points and seven rebounds at Georgia Southern (Nov. 11) ... first career double-double with 18 points and a career-help 10 rebounds versus Holy Cross (Nov. 14) ... posted second straight double-double, scoring a new career-high 21 points while matching a career-best with 10 rebounds against Akron (Nov. 18) ... eclipsed career high with 22 points against Duquesne (Nov. 20) ... named to the 2K Sports Classic Valparaiso Subregional All-Tournament Team ... averaged 14.8 points per game in November ... opened Horizon League play with 10 points in overtime win against Butler (Dec. 3) ... registered 15 points and nine rebounds at IPFW (Dec. 7) ... scored 16 points in 21 minutes against Bowling Green ... 12-of-14 from the free throw line (Dec. 10) ... led all Crusaders with 22 points in loss to Oakland (Dec. 17) ... totaled 19 points on the road against IUPUI (Dec. 23) ... added 15 points and a season-high three steals versus Milwaukee (Dec. 29) ... turned in 18 points on 6-of-7 shooting against Green Bay (Dec. 31) ... posted 17-point effort against Detroit (Jan. 6), followed by a 13-point game at Wright State (Jan. 8) ... scored a season-high and career-best 23 points on Jan. 13 against Youngstown State and on Jan. 15 against Cleveland State ... scored 14 points on 6-of-7 shooting at Loyola (Jan. 19) ... posted a game-high 20 points in victory at UIC (Jan. 21) ... scored 10 points apiece at Milwaukee (Jan. 28) and versus Detroit (Feb. 2) ... tallied 13 points and grabbed six boards versus Wright State (Feb. 4) ..

**2010-11:** Played in 34 games in his first season with the Crusaders, starting once ... averaged 5.1 points per game on 53.6% shooting from the floor ... made his Crusader debut with five points in 17 minutes off the bench against IU Northwest Nov. 12 ... tied for team-high scoring honors with 10 points at #7/6 Kansas Nov. 15 ... poured in 17 points and also grabbed seven rebounds in win over PNC Nov. 18 ... hit 5-of-7 from the floor and 7-of-9 from the charity stripe against the Panthers ... grabbed four rebounds in just seven minutes of action Dec. 2 at UIC ... scored nine points and pulled down four rebounds in the first half of win at Loyola Dec. 4 ... led the Crusaders with 16 points in win over IPFW Dec. 18 ... hit 6-of-8 from the floor while being fouled on five of his six makes ... also set a new career best with four blocked shots, all in the second half ... set new career high with three assists to go alone with six points Jan. 1 at Butler ... scored nine points and grabbed four rebounds in league win Jan. 7 over Youngstown State ... tallied eight points and pulled down four rebounds, all on the offensive end, in Jan. 14 win at Wright State ... hit both his shot attempts and also came up with two steals in Jan. 29 win over Butler ... went 3-of-4 from the floor en route to eight points Feb. 21 at Green Bay ... scored six points in the first half in first round win over Youngstown State Mar. 1 ... also blocked two shots and set a season high with three steals ... scored six points, including a pair of key buckets midway through the second half, in HL quarterfinal victory against Detroit Mar. 4.

	CAREER HIGHS
Points	31, at Detroit (1/17/13)
Rebounds	10, three times (M.R. 3/14/12)
Assists	4, Wright State (1/19/13)
Steals	3, three times (M.R. 11/9/12)
Blocks	4, IPFW (12/18/10)
FG Made	13, at Detroit (1/17/13)
<b>3PT Made</b>	None
FT Made	13, at Kent State (11/18/12)

Prep: Most recently spent a season in the Post Graduate program at the Canarias Basketball Academy in the Canary Islands ... brings experience in both national and continental competition to the Crusaders ... led all players at the 2007 Spanish Junior Championships with 13 rpg ... was also a member of the All-Tournament Team while playing for Gran Canaria ... led the Netherlands at the 2005 U16 European Championships, averaging 15.6 ppg and 11.7 rpg.

Personal: Kevin is the son of Henk

2012-20	013 SEASON HIGHS
Points	31, at Detroit (1/17/13)
Rebounds	9, three times (M.R. 2/12/13)
Assists	4, Wright State (1/19/13)
Steals	3, Georgia Southern (11/9/12)
Blocks	1, 13 times (M.R. 2/1/13)
FG Made	13, at Detroit (1/17/13)
<b>3PT Made</b>	None
FT Made	13, at Kent State (11/18/12)
	and Lydia Van Wijk major





**Contact: AARON LEAVITT** Aaron.Leavitt@valpo.edu

Office: 219.464.6953 Cell: 219.476.6680 www.valpoathletics.com

Valpo Sports Media Relations Athletics-Recreation Center 1009 Union Street Valparaiso IN 46383

### **Exhibition #1** Valpo 90, St. Joseph's (Ind.) 62

Official Basketball Box Score – Game Totals – Final Statistics Saint Joseph's (Ind.) vs Valparaiso 10/27/12 7:05 p.m. at Valparaiso, Ind. (ARC)

#### Saint Joseph's (Ind.) 62

au	Player	FG-FGA	FG-FGA	FT-FTA	Off	Def	Tot	PF	TP	Α	ТО	Blk	Stl	Min
24	ELLISON JR, Damon f	3-9	0-2	4-5	1	2	3	2	10	0	1	0	0	20
42	MARTINEZ, D.J. f	1-2	0-0	2-2	0	0	0	4	4	0	0	0	0	9
01	SLOAN, Dayvon g	1-8	1-4	1-2	0	1	1	3	4	3	0	0	3	24
03	CLIFTON, Corey g	5-12	1-3	0-1	1	2	3	1	11	0	- 1	0	0	21
22	LIPTON, Michael g	2-8	1-1	0-0	5	3	8	2	5	3	- 1	0	0	21
04	FRANCIS, Samuel	3-6	1-1	2-2	0	2	2	2	9	4	0	0	0	24
05	GRIER, Maiscei	4-10	1-2	0-0	0	3	3	1	9	0	4	1	0	21
15	STONEWALL, Tealgil	0-1	0-0	0-0	0	2	2	1	0	0	0	0	0	9
23	GORE, Dawson	0-0	0-0	1-2	0	0	0	0	1	0	0	0	0	1
30	REBHOLZ, Ryan	2-6	1-3	0-0	1	1	2	0	5	0	0	0	0	21
31	WEISHAAR, Clayton	0-1	0-0	0-0	0	0	0	0	0	0	0	0	0	1
34	RAY IV, Will	0-0	0-0	0-0	0	0	0	0	0	0	0	0	- 1	1
40	ZEKOVIC, Danilo	0-1	0-1	0-0	0	1	1	0	0	0	2	0	0	6
45	KOJCINOVIC, Aleksa	2-8	0-2	0-0	1	1	2	1	4	- 1	- 1	0	0	21
	Team				4	0	4				1			
	Totals	23-72	6-19	10-14	13	18	31	17	62	11	11	1	4	200

FG % 1st Half: 3FG % 1st Half	35.9% 30.0%	2nd half: 2nd half:	27.3%	Game:	31.9% 31.6%
FT % 1st Half:	50.0%	2nd half:	75.0%		71.4%

Stl Min	Blk S	TO	Α	TP	PF	Tot	Def	Off	FT-FTA	FG-FGA	FG-FGA		Player	au
0 28	1	4	1	19	4	8	8	0	6-6	1-3	6-10	f	CAPOBIANCO, Bobby	05
0 23	1	- 1	2	16	0	4	3	1	5-5	1-3	5-7	f	BROEKHOFF, Ryan	45
0 26	0	2	3	9	3	2	2	0	0-0	1-3	4-6	g	BOGAN, Will	03
1 17	0	2	1	12	1	5	5	0	3-4	3-4	3-4	g	BOGGS, Ben	12
2 24	2	2	5	4	3	2	1	1	0-0	0-1	2-6	g	BUGGS, Erik	15
1 22	2	2	0	7	0	4	2	2	2-2	1-3	2-7		COLEMAN, Jordan	02
0 17	0	0	6	0	0	2	2	0	0-0	0-3	0-3		ROSSI, Alex	10
1 21	2	3	1	8	2	10	7	3	0-0	0-0	4-6		FERNANDEZ, Vashil	14
1 22	0	2	3	15	1	5	5	0	2-2	3-5	5-7		KENNEY, Matt	23
						2	1	1					Team	
6 200	8	18	22	90	14	44	36	8	18-19	10-25	31-56		Totals	
2 0 2 0		2 0 3 2	Ŭ	15	0 0 2 1	5	2 7 5	0 3 0	2-2 0-0 0-0 2-2	1-3 0-3 0-0 3-5	2-7 0-3 4-6 5-7	y	COLEMAN, Jordan ROSSI, Alex FERNANDEZ, Vashil KENNEY, Matt Team	02 10 14

FT % 1st Half: 8-9 88.9% 2nd half: 10-10 100.0% Game: 18-19 94.7%	FG % 1st Half: 1: 3FG % 1st Half: 5 FT % 1st Half: 5		2nd half: 2nd half: 2nd half:	5-12		Game: Game: Game:	10-25	55.4% 40.0% 94.7%	
---	--	--	-------------------------------------	------	--	-------------------------	-------	-------------------------	--

Score by periods	1st	2nd	Total
Saint Joseph's (Ind.)	32	30	62
Valparaiso	43	47	90

## **Exhibition #2** Valpo 92, Robert Morris (Ill.) 64

Official Basketball Box Score – Game Totals -- Final Statistics Robert Morris (III.) vs Valparaiso 11/03/12 7:05 pm at Valparaiso, Ind. (ARC)

#### Robert Morris (III.) 64

ı			Total	3-Ptr		Re	boun	ds							
22	Player		FG-FGA	FG-FGA	FT-FTA	Off	Def	Tot	PF	TP	Α	TO	Blk	Stl	Min
12	SANE, Dema	f	0-1	0-0	0-0	2	1	3	1	0	0	5	1	2	11
32	MONTGOMERY, Sean	f	4-8	2-3	0-0	1	7	8	3	10	5	3	0	0	33
10	ANDERSON, Joshua	g	3-10	3-7	0-1	0	0	0	2	9	1	2	0	1	27
11	DUMAS, Larry	g	8-16	1-3	2-2	1	3	4	3	19	2	3	-1	5	34
22	BRADLEY, Brian	g	3-9	2-4	3-4	0	3	3	2	11	3	2	-1	1	29
14	PLUMMER II, Charles		1-1	0-0	0-0	0	0	0	1	2	3	3	0	0	16
24	McKINNEY, Kashaune		1-4	1-2	1-2	0	1	1	5	4	0	1	-1	1	16
30	COLLINS, Jonathan		0-1	0-0	0-0	0	0	0	1	0	0	0	0	1	4
31	GREENE, Christopher		1-2	0-0	1-2	0	0	0	0	3	0	0	0	0	6
34	WOODS, Ryan		0-0	0-0	0-0	0	0	0	0	0	0	0	0	0	4
44	WILLIAMS, Maurice		2-2	0-0	0-0	0	- 1	1	2	4	2	0	0	1	10
55	SAMBA, Baye		1-2	0-0	0-0	0	1	1	4	2	0	3	0	0	10
	Team					2	0	2							
Ι –	Totals		24-56	9-19	7-11	6	17	23	24	64	16	22	4	12	200
ı															

FG % 1st Half	14-29	48.3%	2nd half	10-27	37.0%	Game	24-56	42.9%	
FG % 1st Half	6-9	66.7%	2nd half	3-10	30.0%	Game	9-19	47.4%	
FT % 1st Half	3-4	75.0%	2nd half	4-7	57.1%	Game	7-11	63.6%	

		Total	3-Ptr		Re	boun	ıds							
22	Player	FG-FGA	FG-FGA	FT-FTA	Off	Def	Tot	PF	TP	Α	TO	Blk	Stl	Min
45	BROEKHOFF, Ryan f	4-10	2-5	5-6	1	6	7	1	15	3	1	0	1	22
55	VAN WIJK, Kevin f	5-6	0-0	4-6	2	4	6	0	14	1	0	0	2	15
03	BOGAN, Will g	2-8	1-7	0-0	0	2	2	0	5	1	6	0	2	29
15	BUGGS, Erik g	6-7	0-1	2-2	1	2	3	3	14	5	2	0	4	25
23	KENNEY, Matt g	3-7	0-3	3-4	0	4	4	3	9	3	1	- 1	3	27
02	COLEMAN, Jordan	0-3	0-2	7-8	3	4	7	0	7	0	2	- 1	1	26
05	CAPOBIANCO, Bobby	8-16	0-3	5-6	6	2	8	0	21	3	2	0	1	29
10	ROSSI, Alex	0-0	0-0	0-0	0	- 1	- 1	0	0	0	0	0	0	4
14	FERNANDEZ, Vashil	3-6	0-0	1-2	2	4	6	2	7	2	2	3	1	23
	Team				2	0	2							
	Table	04.00	0.04	07.04	47	00	40	_	00	40	40		45	000

FG % 1st Half	13-30	43.3%	2nd half	18-33	54.5%	Game	31-63	49.2%	
3FG % 1st Half	1-14	7.1%	2nd half	2-7	28.6%	Game	3-21	14.3%	
FT % 1st Half	12-14	85.7%	2nd half	15-20	75.0%	Game	27-34	79.4%	

-			
Score by periods	1st	2nd	Total
Robert Morris (III.)	37	27	64
Valparaiso	39	53	92

#### Game #1 Valpo 85, Georgia Southern 54

Official Basketball Box Score -- Game Totals -- Final Statistics Georgia Southern vs Valparaiso 11/09/12 7:30 p.m. at Valparaiso, Ind. (ARC)

#### Georgia Southern 54 • 0-1

ı			Total	3-Ptr		Rebounds									
22	Player		FG-FGA	FG-FGA	FT-FTA	Off	Def	Tot	PF	TP	Α	TO	Blk	Stl	Min
03	FERGUSON, Eric	f	5-13	0-0	6-9	2	5	7	3	16	1	8	1	2	33
10	BAYNHAM, Marvin	f	2-2	0-0	2-2	4	3	7	4	6	2	- 1	0	0	18
00	ROBERTS, Cleon	g	4-7	1-3	9-12	0	0	0	3	18	0	2	1	2	25
11	BUSSEY, Tre	g	4-5	2-2	0-0	1	2	3	3	10	0	2	0	0	30
24	REED, C.J.	g	0-4	0-3	1-2	0	-1	- 1	3	- 1	2	3	0	- 1	27
01	PERNELL, Jessie		1-5	1-4	0-0	1	0	- 1	0	3	- 1	2	0	2	23
12	HOLMES, Brian		0-1	0-1	0-0	0	- 1	- 1	1	0	0	- 1	0	0	15
23	DANIELS, Chris		0-0	0-0	0-0	0	0	0	0	0	- 1	0	0	0	3
32	BASKERVILLE, Cameron		0-1	0-0	0-0	1	0	- 1	2	0	1	2	0	0	16
34	DUNNICAN, Kameron		0-1	0-0	0-0	0	- 1	- 1	1	0	0	0	0	0	10
	Team					1	0	- 1							
Ι_	Totals		16-39	4-13	18-25	10	13	23	20	54	8	21	2	7	200
;	FG % 1st Half: 7-21 33.3% FG % 1st Half: 1-5 20.0%			-18 50.0 3-8 37.5			16-39 4-13		1.0%						Deadbal Rebound

#### FT % 1st Half: 6-9 66.7% 2nd half: 12-16 75.0% Game: 18-25 72.0%

#### Valnaraiso 85 • 1-0

ı				Total	3-Ptr		Re	boun	ds							
ı	22	Player		FG-FGA	FG-FGA	FT-FTA	Off	Def	Tot	PF	TP	Α	TO	Blk	Sti	Min
ı	45	BROEKHOFF, Ryan	f	4-5	2-3	4-4	2	1	3	3	14	2	0	0	1	23
ı	55	VAN WIJK, Kevin	f	5-8	0-0	6-7	2	2	4	3	16	1	2	0	3	20
ı	63	BOGAN, Will	g	2-5	2-5	0-0	0	0	0	0	6	4	1	0	2	26
ı	12	BOGGS, Ben	g	3-8	1-3	0-0	4	3	7	0	7	0	2	0	-1	21
ı	15	BUGGS, Erik	g	2-6	0-1	2-2	2	- 1	3	3	6	9	4	0	2	30
ı	02	COLEMAN, Jordan		4-8	4-4	3-4	2	3	5	1	15	1	1	1	2	24
ı	10	ROSSI, Alex		3-3	3-3	0-0	0	1	- 1	1	9	0	1	0	0	11
ı	14	FERNANDEZ, Vashil		2-2	0-0	1-2	1	2	3	3	5	0	0	0	-1	20
ı	23	KENNEY, Matt		2-6	1-5	2-2	0	2	2	3	7	2	2	0	2	25
ı		Team					1	2	3				1			
ı		Totals		27-51	13-24	18-21	14	17	31	17	85	19	14	1	14	200
ı		FG % 1st Half: 13-28 46.4% FG % 1st Half: 6-13 46.2%			-23 60.9 -11 63.6			27-51 13-24		2.9% 4.2%						Deadball Sebounds

Score by periods	1st	2nd	Total
Georgia Southern	21	33	54
Valparaiso	40	45	85

ast FG - GSU 2nd-01:01, VALPO 2nd-01:51. argest lead - GSU None, VALPO by 42 2nd-04:40.

Points	Paint	T/O	Chance	Break	Bench
GSU	24	18	10	6	3
VALPO	24	36	11	4	36
		re tied -	0 times.		

### Game #2

## Valpo 69, Northern Illinois 46

Official Basketball Box Score – Game Totals – Final Statistics Northern Illinois vs Valparaiso 11/13/12 7:00 a.m. at Valparaiso, Ind. ARC)

#### Northern Illinois 46 • 0-2

au	Player				FG-FGA	FG-FGA	FT-FTA	Off	Def	Tot	PF	TP	Α	то	Blk	Stl	Min
13	GRAY, Kevi	n		f	0-2	0-0	0-0	1	3	4	4	0	1	1	0	0	17
21	GRAY, Keith	n		f	3-7	0-0	0-0	0	1	- 1	1	6	0	0	1	1	24
02	SPRINGS, A	Akeem		g	3-10	2-5	0-0	1	2	3	0	8	1	2	0	0	24
05	BAKER, Tra	von		g	1-7	0-3	1-3	0	0	0	1	3	3	1	0	4	24
32	BOLIN, Akse	el		g	4-8	1-2	1-2	4	5	9	3	10	0	1	1	0	27
03	CHRISTIAN	, Anton	е		0-0	0-0	0-0	0	1	- 1	2	0	0	1	0	0	4
10	BOWIE, Dar	rrell			0-4	0-0	0-0	1	2	3	1	0	0	3	0	1	14
11	BALLS, Dav	eon			4-10	1-4	0-0	2	1	3	0	9	2	2	0	2	26
14	MADER, Sa	m			2-6	0-1	0-0	2	2	4	0	4	0	2	3	1	21
15	CRAVATTA	, J.J.			1-4	0-2	0-0	2	0	2	0	2	0	0	0	0	4
24	DAVIS, Mike	e			1-7	0-1	2-2	0	2	2	0	4	0	0	0	1	15
	Team							3	1	4							
	Totals				19-65	4-18	4-7	16	20	36	12	46	7	13	5	10	200
	FG % 1st Half	6-32	18.8%				.4% Ga		19-6		29.2%						Deadball
	FG % 1st Half	2-9	22.2%				.2% Ga		4-18		22.2%					R	ebounds 1.1
	FT % 1st Half	3-4	75.0%	2n	id half	1-3 33	.3% Ga	me	4-7		57.1%						1,1

#### Valparaiso 69 • 2-0

						l otal	3-Ptr		, Ke	boun	as							
1	w	Player				FG-FGA	FG-FGA	FT-FTA	Off	Def	Tot	PF	TP	Α	то	Blk	Stl	Min
-4	15	BROEKHOF	F, Rya	an	f	6-12	4-8	4-4	2	11	13	0	20	1	2	1	2	30
5	i5	VAN WIJK,	Kevin		f	2-4	0-0	0-0	1	- 1	2	3	4	2	1	1	1	21
0	13	BOGAN, Wi	II		g	1-4	1-3	0-0	0	4	4	2	3	0	4	0	1	26
1	2	BOGGS, Be	n		g	4-7	3-5	0-0	0	3	3	0	11	0	2	0	0	24
1	15	BUGGS, Eri	k		g	2-4	0-1	0-0	0	3	3	1	4	7	2	0	2	29
0	12	COLEMAN,	Jordar	1		2-6	1-1	1-2	0	- 1	- 1	0	6	2	1	1	1	22
1	10	ROSSI, Alex	(			2-2	1-1	0-0	0	- 1	- 1	0	5	1	1	0	0	7
1	4	FERNANDE	Z, Vas	hil		0-1	0-0	0-0	0	3	3	1	0	1	2	4	0	19
2	3	KENNEY, M	latt			6-8	3-5	1-3	0	- 1	- 1	2	16	2	1	0	1	22
		Team							1	3	4				1			
		Totals				25-48	13-24	6-9	4	31	35	9	69	16	17	7	8	200
	3	FG % 1st Half FG % 1st Half	8-23 5-13	34.8% 38.5%	21	id half	3-11 7	2.7% Ga	me me	25-4 13-2	4	52.1% 54.2%						Deadball Rebounds
		FT % 1st Half	2-2	100.0%	2r	id half	4-7 5	7.1% Ga	me	6-9		6.7%						1,1

Officials Jeff Spedoske, Brad Gaston, Mike Brya Technical fouls Northern Illinois-None. Valparaiso-None Attendance 2445 ESPN College Basketball Tip-Off Marathon

Score by periods	1st	2nd	Total
Northern Illinois	17	29	46
Valparaiso	23	46	69

Last FG - NIU 2nd-00	11, VALPO	2nd-01 (	00.	
Largest lead - NIU by 2	1st-19 45,	VALPO E	y 25 2nd-05	58.

Points	In Paint	Off T/O	2nd Chance	Fast Break	Bench
NIU	26	13	10	10	19
VALPO	22	15	7	12	27

### Game #3 Nebraska 50, Valpo 48

Official Basketball Box Score -- Game Totals -- Final Statistics Valparaiso vs Nebraska 11/15/12 8:06 p.m. at Devaney Center Lincoln, Neb.)

uu	Player		FG-FGA	FG-FGA	FT-FTA	Off	Def	Tot	PF	TP	Α	то	Blk	Sti	Min	×
45	BROEKHOFF, Ryan	f	2-11	0-5	4-4	0	10	10	4	8	1	3	0	0	27	4
55	VAN WIJK, Kevin	f	6-12	0-0	8-12	2	4	6	1	20	0	1	0	1	27	5
03	BOGAN, Will	g	1-4	1-3	0-0	0	0	0	1	3	1	1	0	0	33	0
12	BOGGS, Ben	g	2-5	0-3	1-2	0	0	0	5	5	1	1	0	1	24	1
15	BUGGS, Erik	g	1-2	0-0	1-3	0	1	- 1	2	3	0	0	0	0	20	1
02	COLEMAN, Jordan		3-7	0-1	0-0	2	4	6	1	6	0	0	0	0	27	0
10	ROSSI, Alex		0-1	0-1	0-0	0	0	0	0	0	0	1	0	0	4	1
14	FERNANDEZ, Vashil		0-0	0-0	0-0	0	1	- 1	1	0	1	1	0	0	13	2
23	KENNEY, Matt		1-5	1-2	0-0	0	6	6	0	3	3	3	0	1	25	۱.
	Team					4	2	6								ı
	Totals		16-47	2-15	14-21	8	28	36	15	48	7	11	0	3	200	
;	FG % 1st Half: 8-23 34.8% 3FG % 1st Half: 1-6 16.7%			-24 33.: I-9 11.		me:	16-47 2-15	1	4.0% 3.3%						Deadball lebounds	

#### Nebraska 50 • 2-0

22	Player		FG-FGA	FG-FGA	FT-FTA	Off	Def	Tot	PF	TP	Α	TO	Blk	Sti	Min
13	Ubel, Brandon	f	6-12	0-1	5-6	0	5	5	4	17	0	5	0	0	33
32	Almeida, Andre	С	2-8	0-0	0-1	2	3	5	4	4	-1	1	3	0	18
03	Parker, Benny	g	3-5	1-2	0-0	0	3	3	2	7	3	1	0	0	27
15	Gallegos, Ray	g	5-11	4-6	0-0	0	3	3	1	14	0	1	0	1	33
24	Talley, Dylan	g	0-5	0-0	1-2	-1	5	6	3	- 1	4	2	0	0	35
02	Rivers, David		3-8	0-2	1-2	1	3	4	4	7	-1	0	2	0	27
10	Menke, Trevor		0-1	0-1	0-0	-1	1	2	0	0	0	0	0	0	7
11	Tyrance, Jordan		0-1	0-0	0-0	0	0	0	0	0	0	2	0	0	4
12	Peltz, Mike		0-0	0-0	0-0	0	1	- 1	2	0	3	0	0	0	16
14	Vucetic, Sergej		0-0	0-0	0-0	0	0	0	0	0	0	0	0	0	0+
	Team					2	1	3							
	Totals		19-51	5-12	7-11	7	25	32	20	50	12	12	5	1	200
3	FG % 1st Half: 11-23 FG % 1st Half: 3-5 FT % 1st Half: 3-6	60.0% 2r	nd half: 2	-28 28.6 1-7 28.6 1-5 80.6	5% Gar	me:	19-51 5-12 7-11	4	7.3% 1.7% 3.6%						Deadball Sebounds 1

endance: 8526 tual Attendance: 6,324

Score by periods

1
Last FG - VALPO 2nd-03:42, NEB 2nd-07:21.
Lorenzet local MALDO by E feet 11:07 NED by 14 2nd 14:59

## Game #4

## Valpo 88, Kent State 83 (ot)

Official Basketball Box Score -- Game Totals -- Final Statistics Valparaiso vs Kent State 11/18/12 2:00 pm at Kent, Ohio - M.A.C. Center

aur	Player		FG-FGA	FG-FGA	FT-FTA	Off	Def	Tot	PF	TP	Α	TO	Blk	Stl	Min
45	BROEKHOFF, Ryan	f	5-10	1-3	4-5	1	4	5	1	15	2	3	2	0	39
55	VAN WIJK, Kevin	f	6-8	0-0	13-14	3	2	5	4	25	0	5	0	0	32
03	BOGAN, Will	g	2-4	1-2	0-0	1	1	2	2	5	2	3	0	2	33
12	BOGGS, Ben	g	0-4	0-2	4-4	0	0	0	4	4	-1	1	0	1	27
15	BUGGS, Erik	g	4-4	0-0	7-9	0	2	2	3	15	2	2	1	1	28
02	COLEMAN, Jordan		2-4	0-1	4-6	1	1	2	5	8	0	1	0	1	23
14	FERNANDEZ, Vashil		0-0	0-0	0-0	0	0	0	4	0	0	0	2	1	10
23	KENNEY, Matt		6-9	2-4	2-3	0	6	6	4	16	5	5	1	0	33
	Team					1	3	4							
	Totals		25-43	4-12	34-41	7	19	26	27	88	12	20	6	6	225
	FG % 1st Half: 12-19 63.2% FG % 1st Half: 3-7 42.9%			-19 52.6 -4 25.0		3-5 0-1		60.09		Game: Game:			58.1% 33.3%		Deadball Rebound:
	FT % 1st Half: 9-13 69.2%	21	nd half: 18	-20 90.0	0% OT:	7-8	1	87.59	6	Game:	34-	41	82.9%		4

#### Kent State 83 • 2-2

aa	Player		FG-FGA	FG-FGA	FT-FTA	Off	Def	Tot	PF	TP	Α	TO	Blk	Stl	Min
05	EVANS, Chris	f	4-7	1-1	9-11	2	1	3	4	18	1	4	1	4	33
13	HENNIGER, Mark	f	2-5	0-0	4-4	0	2	2	5	8	0	2	0	0	20
42	GOODSON, Darren	f	0-3	0-1	0-0	0	1	1	3	0	2	2	1	0	16
01	BREWER, Kris	g	3-6	0-0	5-7	0	3	3	4	11	- 1	4	- 1	0	41
03	HOLT, Randal	g	6-14	3-5	5-6	3	1	4	3	20	1	3	0	5	39
00	POPE, Bryson		5-12	1-2	2-4	3	0	3	4	13	-1	2	0	0	34
02	THOMAS, Kellon		0-1	0-0	1-2	0	0	0	-1	- 1	0	0	0	1	9
84	ORTIZ, Chris		1-2	0-0	1-2	3	1	4	1	3	0	1	0	0	8
11	MANLEY, Devareaux		0-1	0-1	0-0	0	0	0	2	0	0	0	0	0	3
21	SPICER, Khaliq		0-0	0-0	0-0	0	0	0	0	0	0	0	0	0	2
23	MORRIS, Jr. Earvin		0-0	0-0	0-0	0	2	2	0	0	0	0	0	0	7
32	TABB, Melvin		3-4	0-0	3-4	2	1	3	5	9	0	0	0	0	13
	Team					2	- 1	3							
ΙΤ	Totals		24-55	5-10	30-40	15	13	28	32	83	6	18	3	10	225
	FG % 1st Half: 8-22 36.4%	2r	nd half: 13	3-26 50.	0% OT:	3-7	,	42.99	6	Game:	24-	55	43.69	6	Deadba

Total 3-Ptr

3FG % 1st Half: 9-10 90.0% 2nd half: 19-28 67.9% OT: 2-2 100.0% Game: 5-10 50.0% Reboun

Officials: Bill Covington, Keith Fogleman, Sean Casady Fechnical fouls: Valparaiso-TEAM. Kent State-None.

Score by periods 36 39 13 **88** 28 47 8 **83** 

Off 2nd Fast T/O Chance Break 21 10 8 22 21 3 Points Paint VALPO 36 KENTST 30



**Contact: AARON LEAVITT** Aaron.Leavitt@valpo.edu

Office: 219.464.6953 Cell: 219.476.6680 www.valpoathletics.com Valpo Sports Media Relations Athletics-Recreation Center 1009 Union Street Valparaiso IN 46383

Total 3-Ptr Rebounds | Rebounds | Rebounds | Reference | Rebounds | Reference | Reference

6 200

Game #7

Saint Louis 62, Valpo 49

FG-FGA FG-FGA FT-FTA Off Def Tot PF

15-46 5-21 14-20 10 16 26 24 49

2nd half: 7-25 28.0% Game: 15-46 32.6% 2nd half: 3-11 27.3% Game: 5-21 23.8% 2nd half: 8-12 66.7% Game: 14-20 70.0%

Official Basketball Box Score -- Game Totals -- Final Statistics

0-0 1-1 3-6

Valparaiso vs Saint Louis 12/02/12 3:30 p.m. at St. Louis, MO (Chaifetz Arena)

Valparaiso 49 • 5-2

## Player

45 BROEKHOFF, Ryan

55 VAN WIJK, Kevin

03 BOGAN, Will

12 BOGGS, Ben 15 BUGGS, Erik 02 COLEMAN, Jordan CAPOBIANCO, Bobby 10 ROSSI, Alex 14 FERNANDEZ, Vashil 23 KENNEY, Matt

FG % 1st Half: 8-21 38.1% 3FG % 1st Half: 2-10 20.0% FT % 1st Half: 6-8 75.0%

Saint Louis 62 • 4-3

21 EVANS, Dwayne 32 REMEKUN, Cory

32 REMEKUN, Cory 51 LOE, Rob 05 JETT, Jordair 11 MCCALL JR, Mike 24 ELLIS, Cody 30 BARNETT, Jake 54 MANNING, John Team

## Game #5 Valpo 67, Chicago State 46

Official Basketball Box Score -- Game Totals -- Final Statistics Chicago State vs Valparaiso 11/23/12 7:05 p.m. at Valparaiso, Ind. (ARC)

#### Chicago State 46 • 1-4

			Total	3-Ptr		Re	boun	ds							
au	Player		FG-FGA	FG-FGA	FT-FTA	Off	Def	Tot	PF	TP	Α	TO	Blk	Sti	Min
10	CHAMBERLAIN, Mashawn	f	0-1	0-1	0-0	1	5	6	3	0	0	1	0	2	30
31	ROBINSON, Jeremy	f	4-13	0-0	2-2	1	3	4	4	10	3	1	1	0	27
42	ROSS, Matt	f	2-5	1-2	0-0	1	3	4	2	5	0	3	1	1	25
00	GRAY, Corey	g l	4-8	1-3	0-0	0	2	2	2	9	0	2	0	3	23
35	ROSENBERG, Clarke	g	3-5	1-2	2-6	1	2	3	2	9	2	1	1	0	29
01	TUCKER, Greg		2-8	1-5	0-0	1	1	2	2	5	3	4	0	0	23
32	DUHON, Nate		3-8	0-0	2-4	0	2	2	1	8	1	1	0	2	25
54	STARKS, Markus		0-2	0-0	0-0	0	4	4	2	0	0	0	0	0	18
	Team					2	1	3							
	Totals	٦	18-50	4-13	6-12	7	23	30	18	46	9	13	3	8	200
	3FG % 1st Half: 2-4 50.0%	2n	d half: 2	1-26 38.1 1-9 22.1 1-6 33.1	2% Gar	ne:	18-50 4-13 6-12	3	6.0% 0.8% 0.0%						Deadball lebounds 4

#### Valparaiso 67 • 4-1

		Total	3-Ptr		Re	boun	ds							
au	Player	FG-FGA	FG-FGA	FT-FTA	Off	Def	Tot	PF	TP	Α	TO	Blk	Stl	Min
45	BROEKHOFF, Ryan f	5-12	3-8	2-2	0	5	5	1	15	1	2	0	2	26
55	VAN WIJK, Kevin f	5-13	0-0	2-2	4	4	8	0	12	0	0	0	0	16
03	BOGAN, Will g	1-6	1-3	0-0	0	2	2	0	3	0	0	0	0	23
12	BOGGS, Ben g	3-9	1-3	2-2	4	4	8	1	9	0	2	0	1	26
15	BUGGS, Erik g	1-1	0-0	2-2	2	2	4	3	4	6	2	0	0	26
02	COLEMAN, Jordan	4-6	0-2	0-0	0	1	1	1	8	0	1	1	1	23
05	CAPOBIANCO, Bobby	4-8	0-1	2-3	6	5	11	3	10	0	1	1	1	17
10	ROSSI, Alex	0-1	0-1	0-0	0	0	0	1	0	0	1	0	0	7
14	FERNANDEZ, Vashil	1-3	0-0	0-1	0	2	2	2	2	0	2	0	0	14
23	KENNEY, Matt	1-4	1-3	1-2	0	2	2	1	4	7	0	0	0	22
	Team				1	0	1				1			
	Totals	25-63	6-21	11-14	17	27	44	13	67	14	12	2	5	200

FG % 1st Half: 12-34 35.3% 2nd half: 13-29 44.8% Game: 25-83 39.7% 3FG % 1st Half: 4-12 33.3% 2nd half: 2-9 22.2% Game: 6-21 28.6% FT % 1st Half: 6-7 85.7% 2nd half: 5-7 71.4% Game: 11-14 78.6% Officials: Tim Ebersole, Douglas Hopper, Scott Arbogast

Lechnical touls: Chicago State-None, Valparaiso-None,	
Attendance: 2477	
Ino Cinriano Mohraeka Classic	

Score by periods	1st	2nd	Total
Chicago State	22	24	46
Valparaiso	34	33	67

Last FG	- CHIST	2nd-01:00,	VALPO	2nd-01:13.
Largest	lead - Ch	HST None.	VALPO	by 25 2nd-04:54.

## Game #6 Valpo 77, Bethune-Cookman 64

Official Basketball Box Score - Game Totals -- Final Statistics Bethune-Cookman vs Valparaiso 11/24/12 7:05 p.m. at Valparaiso, Ind. (ARC)

#### Bethune-Cookman 64 • 2-4

- 1				Total	3-Ptr		Rel	boun	ds							
	88	Player		FG-FGA	FG-FGA	FT-FTA	Off	Def	Tot	PF	TP	Α	TO	Blk	Stl	Min
1	01	COLEMAN, Adrien	f	7-13	0-0	5-12	0	1	1	3	19	4	0	0	3	38
	02	SMITH,Alex	f	8-11	0-0	1-1	2	3	5	4	17	0	1	3	1	33
	15	MACK,Marc	f	1-3	0-1	0-1	1	3	4	3	2	2	0	0	1	28
	12	TRAPP,Mikel	g	1-5	0-3	0-0	1	2	3	1	2	3	2	0	0	28
	21	DUKES,Kevin	g	5-8	4-6	2-2	0	2	2	2	16	2	5	0	2	40
	03	SCOTLAND,Paul		0-3	0-0	4-6	0	0	0	2	4	1	2	0	1	12
	05	RESPRESS, Myron		0-1	0-0	0-0	0	1	- 1	4	0	0	0	0	0	7
	10	JACKSON, Malik		2-4	0-1	0-0	0	2	2	3	4	0	1	0	0	14
		Team					1	0	- 1	1						
1		Totals		24-48	4-11	12-22	5	14	19	23	64	12	11	3	8	200
s	3	FG % 1st Half: 2-4 5	i0.0% 2r	nd half: 2	i-23 60. i-7 28. i-8 75.	6% Gar	me:	24-48 4-11 12-22	3	0.0% 6.4% 4.5%						Deadball debounds 4,1

#### /alparaiso 77 • 5-1

88	Player		FG-FGA	FG-FGA	FT-FTA	Off	Def	Tot	PF	TP	Α	TO	Blk	Stl	Min
45	BROEKHOFF, Ryan	f	8-11	3-5	11-11	- 1	6	7	1	30	1	3	0	1	33
55	VAN WIJK, Kevin	f	5-8	0-0	9-12	3	5	8	2	19	1	1	- 1	0	24
03	BOGAN, Will	g	3-5	3-4	2-2	1	0	- 1	2	11	1	2	0	1	29
12	BOGGS, Ben	g	3-6	2-4	0-0	1	2	3	4	8	1	1	0	0	25
15	BUGGS, Erik	g	2-7	0-1	0-0	0	0	0	2	4	3	5	0	2	35
02	COLEMAN, Jordan		0-1	0-0	1-2	0	3	3	2	1	1	0	0	1	13
05	CAPOBIANCO, Bobby		2-3	0-0	0-2	-1	0	- 1	2	4	1	1	0	1	11
10	ROSSI, Alex		0-0	0-0	0-0	0	0	0	0	0	0	0	0	0	1
14	FERNANDEZ, Vashil		0-0	0-0	0-0	0	1	- 1	0	0	1	0	0	0	6
23	KENNEY, Matt		0-1	0-1	0-2	0	6	6	2	0	3	3	0	0	23
	Team					-1	2	3				2			
Т	Totals		23-42	8-15	23-31	8	25	33	17	77	13	18	1	6	200
	FG % 1st Half: 13-21 61.9%			0-21 47.6	6% Gar	me:	23-42		4.8%						Deadball
3	3FG % 1st Half: 6-9 66.7%	2r	nd half: 2	2-6 33.3	3% Gai		8-15		3.3%					R	ebounds
	FT % 1st Half: 12-17 70.6%	2r	nd half: 11	1-14 78.6	6% Gai	me: :	23-31	74	4.2%						4

Officials: Dwayne Gladden, Douglas Hopper, Tim Ebersole Fachnical fouls: Bethune-Cookman-JACKSON,Malik; COLEMAN,Adrien; TEAM

### affaisu-twine. ndance: 2088 moiorchin Game - Valparaiso Round of the Joe Cipriano Ne

Score by periods	1st	2nd	Total
Bethune-Cookman	28	36	64
Valparaiso	44	33	77
Last FG - BCU 2nd-00:05, VALPO 2nd-0 Largest lead - BCU by 1 1st-18:38, VALF	4:25. O by 2	2 2nd-1	8.57.

	In	Off	2nd	Fast	
ints	Paint	T/O	Chance	Break	Bench
U	36	26	7	6	8
LPO	26	17	11	10	5
			2 times.		

24 25 **49** 31 31 **62** ast FG - VALPO 2nd-00:56, SLU 2nd-00:13. argest lead - VALPO by 5 1st-18:50, SLU by 16 2nd-10:52.

### Game #8 Valpo 63, IPFW 52

In Off 2nd Fast
Paint T/O Chance Break Bench
22 11 5 8 13
38 11 11 10 24

Score tied - 0 times. Lead changed - 0 times.

Official Basketball Box Score -- Game Totals -- Final Statistics

IPFW vs Valparaiso 12/5/12 7:05 p.m. at Valparaiso, Ind. ARC)

#### IPFW 52 • 5-5

		lotal	3-Ptr		Re	boun	ds .							
22	Player	FG-FGA	FG-FGA	FT-FTA	Off	Def	Tot	PF	TP	Α	TO	Blk	Stl	Min
13	JACOBO, Luis f	4-7	0-1	0-0	0	3	3	5	8	1	6	0	1	23
15	HINES, Mario f	0-8	0-0	4-4	-1	2	3	3	4	- 1	- 1	0	0	18
04	GAINES, Frank g	5-14	4-5	5-6	-1	4	5	2	19	0	2	0	4	34
11	McCRAY, Isaiah g	0-1	0-1	4-4	0	1	- 1	5	4	- 1	1	0	0	14
23	HARDEN, Kevin g	2-6	0-0	0-1	3	3	6	2	4	2	- 1	0	-1	32
02	BLAND, Pierre	1-1	0-0	1-3	0	6	6	1	3	- 1	3	0	-1	27
20	KIBILOSKI, Michael	1-6	0-2	0-0	3	0	3	1	2	2	0	0	0	16
44	REED, Joe	2-6	0-2	1-2	2	3	5	3	5	0	- 1	0	0	19
53	EDWARDS, Joe	1-2	1-1	0-0	-1	1	2	2	3	1	1	0	0	17
	Team				-1	2	3							
	Totals	16-51	5-12	15-20	12	25	37	24	52	9	16	0	7	200

FG % 1st Half: 12-31 38.7% 2nd half: 4-20 20.0% Game: 16-51 31.4% 3FG % 1st Half: 5-9 55.6% 2nd half: 0-3 0.0% Game: 5-12 41.7% FT % 1st Half: 3-5 60.0% 2nd half: 12-15 80.0% Game: 15-20 75.0%

#### Valparaiso 63 • 6-2

		Total	3-Ptr		Re	DOUN	us .							
21	Player	FG-FGA	FG-FGA	FT-FTA	Off	Def	Tot	PF	TP	Α	TO	Blk	Stl	Min
45	BROEKHOFF, Ryan f	7-13	4-8	3-4	3	6	9	0	21	4	3	0	2	31
55	VAN WIJK, Kevin f	4-7	0-0	4-6	-1	5	6	5	12	1	1	-1	1	22
03	BOGAN, Will g	0-3	0-2	2-2	0	0	0	2	2	1	2	0	-1	29
12	BOGGS, Ben g	2-5	0-1	2-2	-1	2	3	0	6	0	1	0	-1	28
15	BUGGS, Erik g	2-3	1-1	2-3	-1	0	- 1	3	7	3	0	0	0	32
02	COLEMAN, Jordan	2-5	0-1	0-2	2	1	3	4	4	0	1	2	-1	17
05	CAPOBIANCO, Bobby	3-7	0-1	3-4	0	4	4	1	9	1	3	0	0	17
14	FERNANDEZ, Vashil	0-1	0-0	2-2	-1	2	3	1	2	1	1	1	0	6
23	KENNEY, Matt	0-5	0-3	0-0	0	3	3	0	0	3	1	0	0	18
	Team				0	3	3							
	Totals	20-49	5-17	18-25	9	26	35	16	63	14	13	4	6	200
			-24 37.			20-49		0.8%						Deadball
			-9 22			5-17		9.4%					F	lebounds 2
	FT % 1st Half: 10-15 66.7% 2:	nd half: 8	-10 80.I	0% Gar	me:	18-25	7.	2.0%						2

nical touls: II-idance: 2179

Score by periods

#### Game #9 #18/20 New Mexico 65, Valpo 52

Official Basketball Box Score -- Game Totals -- Final Statistics Valparaiso vs #18/20 New Mexico 12-08-12 7:05 p.m. at The Pit/Bob King Court

#### Valparaiso 52 • 6-3

		I Otal	J-1 ti		110	DOUII	uo							
an.	Player	FG-FGA	FG-FGA	FT-FTA	Off	Def	Tot	PF	TP	Α	TO	Blk	Stl	Min
45	BROEKHOFF, Ryan f	8-14	5-10	3-3	0	7	7	1	24	2	1	0	2	35
55	VAN WIJK, Kevin f	3-5	0-0	1-2	0	2	2	5	7	0	3	0	0	22
03	BOGAN, Will g	2-5	2-4	0-0	0	2	2	1	6	2	-1	0	0	26
12	BOGGS, Ben g	0-3	0-1	0-0	0	1	- 1	3	0	0	2	0	0	17
15	BUGGS, Erik g	1-3	0-0	1-2	0	3	3	3	3	6	6	- 1	1	35
02	COLEMAN, Jordan	1-1	0-0	2-4	0	2	2	1	4	0	0	0	0	21
05	CAPOBIANCO, Bobby	2-2	0-0	0-0	1	3	4	5	4	1	3	0	1	14
10	ROSSI, Alex	0-0	0-0	0-0	0	0	0	0	0	0	0	0	0	0+
14	FERNANDEZ, Vashil	0-0	0-0	0-0	0	0	0	2	0	0	2	0	0	
23	KENNEY, Matt	1-4	1-3	1-2	0	1	- 1	2	4	1	4	0	0	21
	Team				0	0	0				1			
I	Totals	18-37	8-18	8-13	1	21	22	23	52	12	23	1	4	200

FG % 1st Half: -20 45.0% 2nd half: -17 52. % Game: 18-37 48.6% 3FG % 1st Half: 4-11 36.4% 2nd half: 4-7 57.1% Game: 8-18 44.4% FT % 1st Half: 3-3 100.0% 2nd half: 5-10 50.0% Game: 8-13 61.5%

#### #18/20 New Mexico 65 • 10-0

##	Player		FG-FGA	FG-FGA	FT-FTA	Off	Def	Tot	PF	TP	A	TO	Blk	Stl	Min
04	ADAMS, Chad	f	4-8	1-1	3-3	1	0	1	4	12	1	0	0	0	26
53	KIRK, Alex	С	4-7	0-1	4-7	2	1	3	1	12	0	0	0	1	24
03	GREENWOOD, Hugh	g	2-4	0-1	2-2	1	5	6	4	6	3	-1	0	2	28
10	WILLIAMS, Kendall	g	0-5	0-3	5-6	0	4	4	1	5	6	2	0	3	36
21	SNELL, Tony	g	3-7	1-2	0-1	1	0	- 1	2	7	3	4	1	1	2
01	THOMAS, Cleveland		0-0	0-0	1-2	0	0	0	0	1	0	0	0	0	1
13	FENTON, Jamal		0-2	0-1	0-0	0	1	- 1	2	0	1	-1	0	1	10
23	BANYARD, Nick		1-2	1-1	0-0	0	1	-1	0	3	0	0	0	0	8
40	WALKER, Demetrius		4-8	2-3	2-4	0	1	- 1	0	12	1	0	0	0	21
41	BAIRSTOW, Cameron		2-4	0-0	3-6	1	4	5	1	7	1	2	1	1	17
	Team					0	2	2							
	Totals		20-47	5-13	20-31	6	1	25	15	65	16	10	2		200
	FG % 1st Half: 8-25 32.0%	2r	d half: 12	-22 54.5	5% Gar	ne:	20-47	42	2.6%						Deadball

FT % 1st Half: 11-16 68.8% 2nd half: 3-5 60.0% Game: 5-13 38.5% FT % 1st Half: 11-16 68.8% 2nd half: -15 60.0% Game: 20-31 64.5%

Officials: Scott Thornley, Bob Staffen, Darron George Technical fouls: Valparaiso-None. #18/20 New Mexico-Nor Attendance: 15244

Score by periods	1st	2nd	Total
Valparaiso	25	27	52
#18/20 New Mexico	2	36	65

Last FG - VALPO 2nd-00:24, UNM 2nd-00:41.
I senset lead - VALPO by 3 1st-18:58, UNM by 15 2nd-04:03.

#### **Game #10** Valpo 62, Missouri State 54

Rebounds

Official Basketball Box Score -- Game Totals -- Final Statistics Valparaiso vs Missouri State 12/15/12 7:05 p.m. at JQH Arena, Springfield, Mo.

Total 3-Ptr

FG % 1st Half: 10-19 52.6% 2nd half: 10-17 58.8% 3FG % 1st Half: 3-5 60.0% 2nd half: 1-4 25.0% FT % 1st Half: 8-11 72.7% 2nd half: 10-16 62.5%

aa	Player		FG-FGA	FG-FGA	FT-FTA	Off	Def	Tot	PF	TP	Α	TO	Blk	StI	Min
45	BROEKHOFF, Ryan	f	3-7	3-5	6-6	1	8	9	2	15	3	2	3	1	37
55	VAN WIJK, Kevin	f	2-4	0-0	5-6	3	6	9	4	9	1	2	- 1	0	25
03	BOGAN, Will	g	0-4	0-3	1-2	0	0	0	0	1	0	1	0	0	10
12	BOGGS, Ben	g	1-3	1-3	0-1	1	3	4	0	3	1	0	0	1	24
15	BUGGS, Erik	g	0-3	0-2	2-6	1	3	4	3	2	3	5	0	-1	29
02	COLEMAN, Jordan		1-2	0-1	0-0	1	0	1	0	2	0	0	0	0	13
04	DORITY, LaVonte		4-7	3-6	9-10	1	- 1	2	4	20	2	3	0	2	24
05	CAPOBIANCO, Bobby		4-7	0-1	2-5	1	2	3	3	10	2	2	0	0	27
14	FERNANDEZ, Vashil		0-0	0-0	0-0	0	0	0	0	0	0	1	0	0	1
23	KENNEY, Matt		0-0	0-0	0-0	0	0	0	0	0	1	0	0	1	10
	Team					2	3	5							
	Totals		15-37	7-21	25-36	11	26	37	16	62	13	16	4	6	200
3	FG % 1st Half: 8-20 40.0% FG % 1st Half: 3-11 27.3% FT % 1st Half: 5-6 83.3%	2r	nd half: 4-	-17 41.1 -10 40.0 -30 66.1	0% Gar	ne:	15-37 7-21 25-36	3	0.5% 3.3% 9.4%						Deadball ebounds 8

#### issouri State 54 • 2-8

			. I Utai	J-1 II		1/0	bouil	uo .							
aa	Player		FG-FGA	FG-FGA	FT-FTA	Off	Def	Tot	PF	TP	Α	TO	Blk	StI	Min
01	Keith Pickens	f	0-1	0-0	2-2	1	2	3	4	2	2	5	0	0	22
42	Christian Kirk	f	6-16	0-0	1-3	2	3	5	5	13	0	0	0	1	30
00	Anthony Downing	g	6-13	1-1	0-1	0	3	3	2	13	1	3	0	0	38
11	Marcus Marshall	g	6-10	2-2	0-0	1	1	2	3	14	4	0	0	-1	34
30	Nathan Scheer	g	3-3	1-1	1-2	0	2	2	5	8	1	1	0	0	23
10	Tomie Aromona		1-2	0-1	2-4	0	0	0	3	4	2	0	0	-1	14
15	Drew Wilson		0-1	0-0	0-0	0	0	0	1	0	0	0	0	0	2
23	Dorrian Williams		0-3	0-1	0-0	0	3	3	3	0	3	1	0	3	26
35	Bruce Marshall		0-1	0-0	0-0	0	0	0	2	0	0	1	0	0	11
	Team					1	0	1	1						
	Totals		22-50	4-6	6-12	5	14	19	29	54	13	11	0	6	200
3	FG % 1st Half: 11-23 FG % 1st Half: 1-3 FT % 1st Half: 3-6	33.3% 2r	nd half: 3	-27 40.1 -3 100.0 -6 50.0	0% Gai	ne:	22-50 4-6 6-12	6	4.0% 6.7% 0.0%						Deadball ebounds 3

icials: Jeff Spedoske, Gene Grimshaw, Toby Martinez chnical fouls: Valparaiso-None. Missouri State-TEAM. endance: 5465 heer (MSU) fouls out at 0:51.

Score by periods	1st	2nd	Total
Valparaiso	24	38	62
Missouri State	26	28	54



**Game #12** 

Valpo 89, IUPUI 69

Paint 22 52

6 200

Off 2nd Fast T/O Chance Break Bench 2 12 4 12 16 23 18 23

IUPUI vs Valparaiso 12/20/12 7:05 p.m. at Valparaiso, Ind. ARC)

3-6 2-5 8-12 3-4 2-5 0-0 0-2 2-2 1-3 3-3 2-2 0-0 0-0 0-0 0-0 0-0

2-4 0-0 2-3 0-0 0-2

24-53 7-14 14-14 FG % 1st Half: 13-26 50.0% 2nd half: 11-27 40.7% Game: 24-53 45.3% 3FG % 1st Half: 6-9 66.7% 2nd half: 1-5 20.0% Game: 7-14 50.0% FT % 1st Half: 6-6 100.0% 2nd half: 8-8 100.0% Game: 14-14 100.0%

IIIPIII 69 • 4-10

B Player

30 Donovan GIBBS

41 Ian CHILES

52 Greg RICE

52 Sean ESPOSITO

54 John HART

15 Lyonell GAINES

16 Jordan SHANKLIN

17 Cameron LOEPKER

28 P.J. HUBERT

Team

Team Totals

Valparaiso 89 • 8-4

Player
BROEKHOFF, Ryan
VAN WIJK, Kevin
DORITY, LaVonte
BOGGS, Ben
KENNEY, Matt
COLEMAN, Jordan
BOGAN, Will
CAPOBIANCO, Bobby
ROSSI, Alex
FERNANDEZ, Vashil
BUGGS, Erik

BUGGS, Erik

Score by periods

**Contact: AARON LEAVITT** Aaron.Leavitt@valpo.edu

Office: 219.464.6953 Cell: 219.476.6680 www.valpoathletics.com

Valpo Sports Media Relations Athletics-Recreation Center 1009 Union Street Valparaiso IN 46383

### **Game #11** Oakland 70, Valpo 68

Official Basketball Box Score — Game Totals — Final Statistics Valparaiso vs Oakland 12/17/12 7:00 p.m. at Rochester, Mich. (O'rena

#### Valparaiso 68 • 7-4

		Total	3-Ptr		Re	boun	ds							
£	Player	FG-FGA	FG-FGA	FT-FTA	Off	Def	Tot	PF	TP	Α	TO	Blk	Stl	Min
4	BROEKHOFF, Ryan f	4-10	2-8	0-0	1	9	10	1	10	1	1	0	2	32
5	5 VAN WIJK, Kevin f	4-6	0-0	3-3	0	3	3	5	11	0	3	1	0	23
0	BOGAN, Will g	0-0	0-0	0-0	0	1	1	0	0	0	- 1	0	0	7
1	2 BOGGS, Ben g	5-5	1-1	0-0	0	-1	1	2	11	0	-1	0	0	22
1	s BUGGS, Erik g	2-2	0-0	0-0	1	3	4	4	4	3	4	0	2	26
0.	2 COLEMAN, Jordan	3-7	0-3	0-2	3	-1	4	0	6	2	2	0	1	16
0	DORITY, LaVonte	5-14	1-6	3-4	0	1	1	2	14	3	4	1	0	30
0	s CAPOBIANCO, Bobby	3-6	2-2	1-1	0	9	9	3	9	0	-1	1	0	23
1	FERNANDEZ, Vashil	0-0	0-0	0-0	0	0	0	0	0	0	0	0	0	0+
2	3 KENNEY, Matt	1-3	1-3	0-0	0	-1	1	2	3	3	2	0	0	21
	Team				1	3	4							
_	Totals	27-53	7-23	7-10	6	32	38	19	68	12	19	3	5	200
			-30 50.0			27-53		0.9%						Deadball
			13 23.			7-23		0.4%					F	bebounds
	FT % 1st Half: 4-5 80.0% 2r	nd half: 3	-5 60.0	0% Gar	ne:	7-10	7	0.0%						0

#### Oakland 70 • 4-7

		Total	3-Ptr		Re	boun	ds .							
au	Player	FG-FGA	FG-FGA	FT-FTA	Off	Def	Tot	PF	TP	Α	TO	Blk	Stl	Min
15	Drew Valentine f	1-4	0-1	2-3	2	4	6	2	4	1	2	1	2	37
42	Corey Petros f	4-12	0-0	4-6	1	5	6	1	12	0	0	-1	0	33
03	Travis Bader g	3-12	2-8	8-9	1	2	3	3	16	1	- 1	0	0	38
10	Duke Mondy g	6-15	1-3	3-5	2	3	5	2	16	4	3	-1	3	36
33	Ryan Bass g	7-13	2-3	0-0	0	3	3	5	16	2	2	0	2	27
02	Dante Williams	1-1	0-0	0-0	0	- 1	1	0	2	0	0	0	0	7
21	Raphael Carter	0-0	0-0	0-0	0	0	0	2	0	0	0	2	0	7
22	Mitch Baenziger	0-0	0-0	0-0	0	0	0	0	0	0	0	0	0	0+
24	Matt Poches	1-3	0-0	2-2	0	3	3	0	4	0	0	0	2	15
	Team				3	2	5				_1			
	Totals	23-60	5-15	19-25	9	23	32	15	70	8	9	5	9	200

**Game #14** 

Valpo 66, Murray State 64

Official Basketball Box Score – Game Totals – Final Statistics Valparaiso vs Murray State 12/29/12 2 p.m. at Murray, Ky.

Score by periods	1st	2nd	Total
Valparaiso	32	36	68
Ookland	3.4	36	70

Last FG - VALPO 2nd-04:51, OU 2nd-00:20.	

Points VALPO OU	In Paint 38 28	Off T/O 8 14	2nd Chance 9 7	Fast Break 4 3	Bench 32 6
			6 times. jed - 9 time	s.	

#### Last FG - VALPO 2nd-04:51, OU 2nd-00:20. Largest lead - VALPO by 9 2nd-04:51, OU by 10 2nd-17:15.

Player
DARTY LaVonte
DORTRY Matt
SERVICE MAN Jordan
DORTRY MATT
DORTRY
D

Murray State 64 • 9-3

Player WILSON, Stacy DANIEL, Ed CANAAN, Isaiah GARRETT, Brandon

FIELDS, Dexte FIELDS, Dexter FORD, CJ RAMBO, Tyler MCCREE, Erik MOSS, Jeffery GILMORE, Terron

Score by periods

#### st FG - IUPUI 2nd-01:10, VALPO 2nd-00:21. irgest lead - IUPUI by 7 1st-16:03, VALPO by 21 2nd-11:08 Score tied - 8 times. Lead changed - 4 times. **Game #15**

Total 3-Ptr

Total 3-Ptr

Loyola 63, Valpo 54

32-64 4-21 21-26 17 24 41 16

Official Basketball Box Score -- Game Totals -- Final Statistics

FG % 1st Half: 15-28 53.6% 2nd half: 17-36 47.2% Game: 32-64 3FG % 1st Half: 3-11 27.3% 2nd half: 1-10 10.0% Game: 4-21 FT % 1st Half: 7-11 63.6% 2nd half: 14-15 93.3% Game: 21-26

Loyola vs Valparaiso 01/02/13 7:05 p.m. at Valparaiso, Ind. (ARC)

fficials: Jamie Luckie, Rob Kruger, Paul Szelc achnical fouls: IUPUI-TEAM. Valparaiso-None. tendance: 1644

## Lovola 63 • 10-3 (1-0)

aσ	Player		FG-FGA	FG-FGA	FT-FTA	Off	Def	Tot	PF	TP	Α	TO	Blk	Stl	Min
02	HICKS, Jordan	f	2-3	0-0	0-0	1	5	6	1	4	3	2	0	4	32
24	AVERKAMP, Ben	f	4-10	0-1	8-9	0	5	5	2	16	5	3	4	1	36
01	PAYNE, Cully	g	4-9	3-6	2-3	1	- 1	2	2	13	7	5	0	2	33
05	CRISMAN, Joe	g	2-4	1-2	0-0	1	3	4	0	5	0	0	0	0	27
32	THOMAS, Christian	g	6-10	0-0	2-4	2	4	6	4	14	0	2	1	1	28
04	TURK, Devon		3-6	2-5	1-2	0	- 1	- 1	1	9	0	0	0	0	22
22	O'LEARY, Matt		0-2	0-1	0-0	1	- 1	2	1	0	-1	- 1	0	0	5
23	WHITE, Jeff		1-3	0-0	0-0	1	3	4	1	2	-1	- 1	0	0	11
25	OSBORNE, Nick		0-0	0-0	0-0	1	0	1	2	0	0	0	0	0	6
	Team					0	3	3							
I <sup></sup>	Totals		22-47	6-15	13-18	8	26	34	14	63	17	14	5	8	200
3	FG % 1st Half: 5-10 5	0.0% 2	nd half: 1	!-23 52.: !-5 20.! !-15 80.!	0% Gar	me:	22-47 6-15 13-18	4	6.8% 0.0% 2.2%	0%					Deadball tebounds 1,1

aa	Player		FG-FGA	FG-FGA	FT-FTA	Off	Def	Tot	PF	TP	Α	то	Blk	Stl	Min
45	BROEKHOFF, Ryan	f	6-12	3-5	0-0	0	7	7	2	15	4	2	0	0	36
55	VAN WIJK, Kevin	f	4-8	0-0	2-4	4	3	7	3	10	0	2	1	2	25
04	DORITY, LaVonte	g	1-7	0-2	8-8	1	1	2	1	10	0	3	1	1	23
12	BOGGS, Ben	g	2-6	0-3	0-0	1	2	3	2	4	1	- 1	0	2	25
23	KENNEY, Matt	g	1-3	0-0	0-0	0	2	2	0	2	2	0	0	0	21
02	COLEMAN, Jordan		1-4	0-0	0-0	3	0	3	2	2	0	0	1	1	18
03	BOGAN, Will		0-3	0-3	0-0	0	1	- 1	0	0	0	3	0	1	13
05	CAPOBIANCO, Bobby		1-5	0-0	0-0	0	3	3	3	2	0	- 1	1	0	15
14	FERNANDEZ, Vashil		0-0	0-0	0-0	0	0	0	0	0	0	0	0	0	0+
15	BUGGS, Erik		4-8	1-2	0-0	0	2	2	4	9	1	- 1	0	2	24
	Team					1	1	2							
	Totals		20-56	4-15	10-12	10	22	32	17	54	8	13	4	9	200
3	FG % 1st Half: 10-34 29.4% FG % 1st Half: 1-8 12.5% FT % 1st Half: 3-5 60.0%	2r	d half: 3	-22 45. -7 42. -7 100.	9% Gar	ne:	20-56 4-15 10-12	2	5.7% 6.7% 3.3%						Deadball Debounds

ficials: Jeb Hartness, Kevin Mathis, Charles Russell chnical fouls: Loyola-None. Valparaiso-None.

core by periods

5 200

	In	Off	2nd	Fast		S
Points	Paint	T/O	Chance	Break	Bench	Lo
VALPO	36	13	16	14	21	
MURRAY	20	16	6	4	6	V

22-53 9-23 11-16 7 19 26 18

#### Off T/O 13 13 Break Bench 7 11 8 13

### **Game #13** Valpo 79, Purdue Calumet 51

Official Basketball Box Score -- Game Totals -- Final Statistics
Purdue Calumet vs Valparaiso
12/22/12 1:35 p.m. at Valparaiso, Ind. ARC)

#### Purdue Calumet 51

			I otal	3-Ptr		Re	boun	ds							
	øø	Player	FG-FGA	FG-FGA	FT-FTA	Off	Def	Tot	PF	TP	A	то	Blk	Sti	Mir
ı	30	Tucker, Trent f	0-0	0-0	0-0	0	1	1	3	0	2	0	0	0	10
١ ا	03	Gordon, Warren g	6-9	1-1	3-3	0	2	2	0	16	2	2	0	- 1	24
.	05	Jackson, Martel g	2-8	1-2	0-1	1	5	6	4	5	1	4	0	- 1	2
)	10	Allen, Noah g	0-1	0-0	1-2	- 1	0	- 1	2	- 1	1	- 1	0	4	16
	24	Richardson, Roddy g	1-5	0-2	0-0	- 1	0	1	3	2	1	1	0	0	20
П	00	Hensen, Ryan	0-0	0-0	0-0	0	0	0	0	0	0	- 1	0	0	4
	02	McGee, Daniel	1-3	1-2	0-0	2	0	2	0	3	0	- 1	0	0	8
)	11	Williams, Kedric	3-7	1-2	0-0	2	3	5	2	7	0	3	0	0	23
	12	Ridlen, Drew	2-6	1-4	0-0	0	1	- 1	3	5	1	0	0	0	12
П	22	Davis, Aaron	2-3	0-0	1-2	0	0	0	1	5	0	- 1	0	0	- 11
	23	Anderson, Andrew	0-2	0-0	0-2	0	1	1	2	0	2	1	0	0	8
1	25	Tolliver, Antonio	0-3	0-0	1-2	3	0	3	2	- 1	0	2	- 1	- 1	- 6
	34	Cooper, Leroy	0-3	0-1	0-0	0	1	1	0	0	2	2	0	0	13
	40	Burkhard, Jaime	3-8	0-1	0-0	3	4	7	5	6	0	3	0	- 1	24
s		Team				2	1	3							
		Totals	20-58	5-15	6-12	15	19	34	27	51	12	22	1	8	200
	Ι.														

FG % 1st Half: 10-26 38.5% 2nd half: 10-32 31.3% Game: 20-58 34.5% 3FG % 1st Half: 1-7 14.5% 2nd half: 4-8 50.0% Game: 5-15 33.3% FT % 1st Half: 4-7 57.1% 2nd half: 2-5 40.0% Game: 6-12 50.0%

			Total 3-Ptr Rebounds												
oo.	Player		FG-FGA	FG-FGA	FT-FTA	Off	Def	Tot	PF	TP	Α	то	Blk	Sti	Min
05	CAPOBIANCO, Bobby	f	2-3	0-1	0-0	1	6	7	1	4	- 1	4	2	- 1	23
55	VAN WIJK, Kevin	f	5-7	0-0	0-2	3	4	7	2	10	- 1	3	- 1	2	17
04	DORITY, LaVonte	g	4-8	1-3	10-12	0	3	3	2	19	4	4	0	2	29
12	BOGGS, Ben	g	4-6	1-2	3-3	1	3	4	0	12	0	- 1	0	0	20
23	KENNEY, Matt	g	2-7	0-3	0-0	0	0	0	1	4	3	0	0	2	20
02	COLEMAN, Jordan		3-8	1-3	1-2	1	2	3	4	8	- 1	2	0	4	20
03	BOGAN, Will		5-7	4-6	0-0	0	1	1	2	14	0	0	0	2	21
10	ROSSI, Alex		2-3	1-2	0-0	0	2	2	0	5	0	0	0	- 1	14
14	FERNANDEZ, Vashil		1-2	0-0	1-6	2	4	6	1	3	0	3	2	0	17
15	BUGGS, Erik		0-0	0-0	0-0	1	0	- 1	1	0	3	- 1	0	2	19
l	Team					0	- 1	1							
Ι	Totals		28-51	8-20	15-25	9	26	35	14	79	13	18	5	16	200
	FG % 1st Half: 18-32 56.3%			-19 52		me: :	28-51		4.9%						Deadbal

3FG % 1st Half: 4-12 33.3% 2nd half: 4-8 50.0% Game: 8-20 40.0% FT % 1st Half: 9-12 75.0% 2nd half: 6-13 46.2% Game: 15-25 60.0% cials: Steven Skiles, Tyler Kumpf, Nathan Bemis hnical fouls: Purdue Calumet-None. Valparaiso-None

## 1st 2nd Total 25 26 51 49 30 79

st FG - PUC 2nd-03:47, VALPO 2nd-04:10. rgest lead - PUC by 2 1st-19:38, VALPO by 28 2nd-05:49. Score tied - 1 time. Lead changed - 1 time.

#### Valpo 74, Cleveland State 50

**Game #16** 

Official Basketball Box Score -- Game Totals -- Final Statistics
Cleveland State vs Valparaiso
01/04/13 6:00 p.m. at Valparaiso, Ind. (ARC)

#### leveland State 50 • 8-7 (0-1)

1			Total	3-Ptr		Re	boun	ds							
a	Player		FG-FGA	FG-FGA	FT-FTA	Off	Def	Tot	PF	TP	Α	TO	Blk	Stl	Min
3	3 KAMCZYC, Tim	f	0-7	0-4	0-0	1	3	4	1	0	2	0	0	0	23
0	4 LONG, Devon	С	0-2	0-0	0-0	0	0	0	5	0	0	1	0	0	10
0		g	1-3	0-1	1-2	0	2	2	2	3	0	1	0	-1	20
1	<ol> <li>LOMOMBA, Junior</li> </ol>	g	1-3	0-0	5-6	0	0	0	5	7	0	2	0	2	18
3	<ol> <li>LEE, Charlie</li> </ol>	g	2-8	1-4	0-0	1	3	4	2	5	3	4	0	-1	35
0			0-2	0-1	0-0	0	0	0	1	0	0	0	0	0	6
0	2 FORBES, Bryn		3-9	0-5	6-6	0	1	1	0	12	0	1	0	0	27
2	<ul> <li>VEIRA, Raphael</li> </ul>		0-1	0-0	0-0	0	0	0	0	0	0	0	0	0	2
2			0-2	0-2	6-6	0	8	8	3	6	1	3	1	-1	29
2			7-12	0-1	1-3	2	4	6	2	15	0	0	- 1	3	26
3	2 SCALES, Aaron		1-1	0-0	0-0	0	0	0	0	2	0	1	1	0	4
L	Team					1	_ 1	2							
Γ	Totals		15-50	1-18	19-23	5	22	27	21	50	6	13	3	8	200
l	FG % 1st Half: 6-26 23.1% 3FG % 1st Half: 1-10 10.0% FT % 1st Half: 5-7 71.4%	21	nd half: 0	-24 37.5 I-8 0.6 I-16 87.5	0% Gar	ne:	15-50 1-18 19-23		0.0% 5.6% 2.6%						Deadbal Rebound 3,1

ı						Total	3-Ptr		Re	boun	ds							
ı	aa	Player				FG-FGA	FG-FGA	FT-FTA	Off	Def	Tot	PF	TP	Α	TO	Blk	Stl	Min
ı	45	BROEKHO	FF, Ry	an	f	3-7	1-3	3-3	2	10	12	2	10	2	0	0	0	30
ı	55	VAN WIJK,	Kevin		f	2-4	0-0	2-2	2	4	6	3	6	2	- 1	0	0	20
ı	03	BOGAN, W	ill		g	5-6	3-4	0-0	0	2	2	1	13	3	3	0	- 1	33
ı	15	BUGGS, Er	ik		g	2-2	0-0	1-3	0	2	2	4	5	3	5	1	4	25
ı	23	KENNEY, N	∕latt		g	5-14	3-10	1-4	2	1	3	1	14	3	- 1	1	0	25
ı	02	COLEMAN	, Jordai	n		3-9	1-5	2-2	2	6	8	3	9	-1	4	0	2	23
ı	04	DORITY, La	aVonte			3-7	1-3	2-3	1	1	2	4	9	-1	2	0	0	22
ı	05	CAPOBIAN	CO, Bo	obby		2-5	1-1	1-2	0	0	0	1	6	0	2	1	0	12
ı	14	FERNANDI	EZ, Vas	shil		1-2	0-0	0-0	0	2	2	1	2	0	0	0	0	10
ı		Team							4	2	6							
ı		Totals				26-56	10-26	12-19	13	30	43	20	74	15	18	3	7	200
	31	FG % 1st Half: FG % 1st Half: FT % 1st Half:	12-26 5-13 6-10	46.2% 38.5% 60.0%	21	nd half: 5	1-30 46.1 13 38.1 1-9 66.1	5% Gar	me:	26-56 10-26 12-19	3	6.4% 8.5% 3.2%						Deadbal Rebound

Score by periods

2nd Chance 2 17 Last FG - CSU 2nd-00:26, VALPO 2nd-00:43. Largest lead - CSU None, VALPO by 26 2nd-00:43



**Game #18** 

Valpo 76, Milwaukee 52

Total 3-Ptr Rebounds
FOFCAS | FOFCAS |

G-FGA FG-FGA FT-FTA Off Def Tot PF

Game: 29-59 Game: 12-31 Game: 6-11

29-59 12-31 6-11 11 27

Official Basketball Box Score - Game Totals -- Final Statistics
Valparaiso vs Milwaukee
01/12/13 1 p.m. at Milwaukee, Wis. (Klotsche Center)

FG % 1st Half: 13-33 39.4% 2nd half: 16-26 61.5% 3FG % 1st Half: 7-18 38.9% 2nd half: 5-13 38.5% FT % 1st Half: 0-0 0.0% 2nd half: 6-11 54.5%

0-3 4-9 1-4

4-12 6-16 0-0 0-1 2-5 0-0 0-0 0-0

17-50 2-12 FG % 1st Half: 7-24 29.2% 2nd half: 10-26 38.5% Game: 17-50 34.0% 3FG % 1st Half: 1-6 16.7% 2nd half: 1-6 16.7% Game: 2-12 16.7% FT% 1st Half: 5-8 62.5% 2nd half: 11-13 46.6% Game: 16-21 76.7%

Valparaiso 76 • 13-5, 3-1 HL

Player BROEKHOFF, Ryan VAN WIJK, Kevin BOGAN, Will

BUGGS, Erik

KENNEY, Matt COLEMAN, Jordan DORITY, LaVonte CAPOBIANCO, Bobby BOGGS, Ben FERNANDEZ, Vashil

Milwaukee 52 • 4-13, 0-3 HL

Player

RELM, Kyle

HARRIS, Demetriu

HARRIS, Demetriu

AARON, Jordan

GULLEY, Paris

ROELKE, Mitch RICHARD, Evan PANOSKE, J.J. ARIANS, Austin HAGGERTY, Ryan WOLF, Christian

**Contact: AARON LEAVITT** Aaron.Leavitt@valpo.edu

Office: 219.464.6953 Cell: 219.476.6680 www.valpoathletics.com

25 25 15

7 200

12 1

In Off 2nd Fast
Paint T/O Chance Break Benct
32 8 15 14 17
24 13 6 2 5

Score tied - 0 times. Lead changed - 0 times

Valpo Sports Media Relations Athletics-Recreation Center 1009 Union Street Valparaiso IN 46383

### **Game #17** Valpo 75, UIC 70

Official Basketball Box Score – Game Totals – Final Statistics Valparaiso vs UIC Flames 1-9-13 7:10 p.m. at Chicago, III. UIC Pavilion)

#### Valparaiso 75 • 12-5 2-1 HL)

au	Player		FG-FGA	FG-FGA	FT-FTA	Off	Def	Tot	PF	TP	Α	TO	Blk	Stl	Min
45	BROEKHOFF, Ryan	f	7-13	3-6	4-5	2	8	10	0	21	1	4	0	0	31
55	VAN WIJK, Kevin	f	4-5	0-0	8-8	0	3	3	5	16	0	4	0	0	23
03	BOGAN, Will	g	0-5	0-5	2-2	1	0	- 1	1	2	0	0	0	0	29
15	BUGGS, Erik	g	2-3	0-0	0-1	1	2	3	3	4	2	2	0	1	25
23	KENNEY, Matt	g	0-2	0-1	4-4	0	3	3	1	4	3	2	1	0	28
02	COLEMAN, Jordan		0-1	0-1	2-2	0	3	3	1	2	0	0	0	0	16
04	DORITY, LaVonte		6-11	3-5	3-4	0	- 1	- 1	0	18	4	2	0	1	25
05	CAPOBIANCO, Bobby		2-3	0-0	2-4	1	5	6	5	6	0	- 1	0	1	16
12	BOGGS, Ben		1-1	0-0	0-0	0	0	0	0	2	1	0	0	0	7
	Team					1	0	- 1							
	Totals		22-44	6-18	25-30	6	25	31	16	75	11	15	1	3	200

## FG % 1st Half: 9-21 42.9% 2nd half: 13-23 56.5% Game: 22-44 50.0% 3FG % 1st Half: 2-11 18.2% 2nd half: 4-7 57.1% Game: 6-18 33.3% FT % 1st Half: 13-14 92.9% 2nd half: 12-16 75.0% Game: 25-30 83.3%

#### UIC Flames 70 • 10-6 1-2 HL)

		. I Utal	J*FU		. rve	DOUII	us .							
au	Player	FG-FGA	FG-FGA	FT-FTA	Off	Def	Tot	PF	TP	Α	TO	Blk	Stl	Min
10	Brown,Marc f	0-3	0-0	0-0	1	- 1	2	0	0	1	2	0	1	30
13	Humes, Hayden f	5-10	2-3	0-0	1	0	- 1	5	12	-1	-1	0	1	29
34	Crittle, Josh	6-14	0-0	4-4	2	5	7	4	16	2	0	1	0	30
01	Barnes, Daniel g	3-9	0-4	0-0	1	7	8	2	6	2	2	0	8	36
84	Talton,Gary g	6-8	2-2	11-11	0	3	3	4	25	4	2	0	1	32
03	Miller, Joey	1-2	0-0	1-1	0	0	0	1	3	0	1	1	0	14
23	Parker, Jay	2-5	0-0	2-2	0	- 1	- 1	0	6	1	0	0	0	12
33	Fells,Ahman	0-1	0-0	0-0	0	0	0	2	0	0	0	0	1	8
40	Wiegand, Jake	1-1	0-0	0-0	1	0	- 1	1	2	0	0	0	0	3
44	Simonton,Will	0-3	0-0	0-0	1	2	3	3	0	0	0	0	0	6
	Team				0	0	0				1			
	Totals	24-56	4-9	18-18	7	19	26	22	70	11	9	2	12	200

FG % 1st Half: 11-28 39.3% 2nd half: 13-28 46.4% Game: 24-56 42.9% 3FG % 1st Half: 0-1 0.0% 2nd half: 4-8 50.0% Game: 4-9 44.4% FT % 1st Half: 8-8 100.0% 2nd half: 10-10 100.0% Game: 18-18 100.0%

Officials: Brad Gaston, Jerry Heater, Rob Kruger Technical fouls: Valparaiso-None. UIC Flames-None Attendance: 3040

Score by periods	1st	2nd	Total
Valparaiso	33	42	75
UIC Flames	30	40	70

Official Basketball Box Score -- Game Totals -- Final Statistics Wright State vs Valparaiso 01/19/13 7:05 p.m. at Valparaiso, Ind. (ARC)

FG % 1st Half: 12-25 48.0% 2nd half: 9-24 37.5% Game: 21-49 42.9% 3FG % 1st Half: 3-9 33.3% 2nd half: 0-2 0.0% Game: 3-11 27.3% FT % 1st Half: 7-9 77.8% 2nd half: 11-16 68.8% Game: 18-25 72.0%

FG % 1st Half: 9-18 50.0% 2nd half: 12-26 46.2% Game: 21-44 3FG % 1st Half: 1-6 16.7% 2nd half: 7-15 46.7% Game: 8-21 FT % 1st Half: 11-17 64.7% 2nd half: 8-10 80.0% Game: 19-27

Last FG - VALPO 2nd-00:24, UIC 2nd-00:01.
Larnest lead - VALPO by 7 1st-11:22 LHC by 9 2nd-15:20

Wright State 63 • 13-5 (4-1)

BW Player

22 DARLING, Cole

43 SLEDGE, Tavares

44 SRIFFIN, Kendall

45 VEST, Matt

46 YOUNG, Jerran

BRAMANTI, Joe

Valparaiso 69 • 15-5 (5-1)

Player BROEKHOFF, Ryan VAN WIJK, Kevin BOGAN, Will BUGGS, Erik KENNEY, Matt COLEMAN, Jordan DORITY, LaVonte CAPOBIANCO, Bobby BOGGS, Ben

BOGGS, Ben FERNANDEZ, Vashil

Points VALPO	In Paint 30	Off T/O	2nd Chance 7	Fast Break 0	Bench 28
UIC	26	23	4	4	11

## Score tied - 13 times. Lead changed - 5 times.

**Game #20** 

Valpo 69, Wright State 63

Total 3-Ptr Rebounds | Rebounds | Rebounds | Ref-Ged | RE-FCR4 | FE-FTA | Off Def Tot | PF | TP | A TO Bik SB | Ref-Ged | RE-FCR4 | FE-FTA | Off Def Tot | PF | TP | A TO Bik SB | Ref-Ged | Ref-Ged

21-49 3-11 18-25 7 25 32 21 63 13 9 0

#### **Game #21** Valpo 73, Green Bay 61

Official Basketball Box Score -- Game Totals -- Final Statistics Green Bay vs Valparaiso 01/23/13 7:05 p.m. at Valparaiso, Ind. ARC)

Fechnical touis: Valiparaiso-ivorie, intrivauxee-ivorie, Attendance: 3048 VALPO #55 Kevin Van Wijk fouled out with 4:44 remaining

ast FG - VALPO 2nd-00:45, UWM 2nd-02:47. argest lead - VALPO by 26 2nd-06:59, UWM None

#### Green Bay 61 • 10-10 4-3)

ı			Total	3-Ptr		Re	boun	ds							
at	Player		FG-FGA	FG-FGA	FT-FTA	Off	Def	Tot	PF	TP	Α	TO	Blk	Stl	Min
04	FOUSE, Jordan	f	2-3	0-0	1-2	2	7	9	5	5	0	2	1	0	28
22	TURNER, Daniel	f	2-3	1-1	0-0	1	- 1	2	5	5	0	- 1	0	0	14
21	BROWN, Alec	С	6-13	1-3	5-6	3	3	6	3	18	2	3	2	1	33
01		g	0-0	0-0	0-0	0	0	0	0	0	0	1	0	0	6
24	SYKES, Keifer	g	5-14	1-4	4-5	0	3	3	3	15	4	4	0	1	39
02	STEFAN, Cole		1-4	1-2	1-2	0	1	- 1	4	4	-1	0	0	4	18
12	LOVE, Carrington		0-4	0-1	0-0	2	1	3	2	0	4	1	0	0	21
13			0-3	0-3	2-2	0	0	0	2	2	0	0	0	0	15
44			4-7	0-3	4-4	1	6	7	2	12	-1	4	0	0	26
I_	Team					1	_1	2							
ľ	Totals		20-51	4-17	17-21	10	23	33	26	61	12	16	3	6	200
ı	FG % 1st Half: 9-25 36.0%	21	nd half: 11	-26 42.	3% Gar	ne:	20-51	3	9.2%						Deadball
ı	3FG % 1st Half: 2-8 25.0%			-9 22.			4-17		3.5%					F	Rebounds
	FT % 1st Half: 11-12 91.7%	21	nd half: f	-9 66	7% Gar	me:	17-21	8	1.0%						1,1

6 200

aσ	Player		FG-FGA	FG-FGA	FT-FTA	Off	Def	Tot	PF	TP	Α	TO	Blk	Stl	Min
45	BROEKHOFF, Ryan	f	2-7	1-5	14-15	1	8	9	0	19	1	2	2	0	35
55	VAN WIJK, Kevin	f	4-7	0-0	4-5	1	2	3	3	12	2	0	1	1	24
03	BOGAN, Will	g	1-4	1-3	4-4	0	0	0	1	7	1	0	0	1	30
15	BUGGS, Erik	g	4-8	1-3	0-0	0	0	0	3	9	5	- 1	0	6	33
23	KENNEY, Matt	g	3-9	1-4	3-4	2	7	9	3	10	3	- 1	2	0	29
02	COLEMAN, Jordan		2-4	1-2	0-0	0	1	1	1	5	0	1	0	0	16
04	DORITY, LaVonte		1-5	0-3	2-4	0	1	1	1	4	1	2	0	1	16
05	CAPOBIANCO, Bobby		3-5	1-1	0-1	3	2	5	4	7	0	0	0	0	16
12	BOGGS, Ben		0-0	0-0	0-0	0	0	0	1	0	0	- 1	0	0	- 1
14	FERNANDEZ, Vashil		0-0	0-0	0-0	0	0	0	0	0	0	0	0	0	0+
	Team					0	3	3							
Ι	Totals		20-49	6-21	27-33	7	24	31	17	73	13	8	5	9	200
3	FG % 1st Half: 11-28 39.3% FG % 1st Half: 4-14 28.6%	2r	d half: 2	21 42. -7 28.	6% Gar	ne:	20-49 6-21	2	0.8% 8.6%						Deadball Rebounds
ı	FT % 1st Half: 8-11 72.7%	2r	d half: 19	-22 86.	4% Gar	me:	27-33	- 8	1.8%						4

Total 3-Ptr

Score by periods

ist FG - GB 2nd-00:20, VALPO 2nd-01:40.

### **Game #19** Valpo 89, Detroit 88

Dfficial Basketball Box Score – Game Totals -- Final Statistics Valparaiso vs Detroit 01/17/13 7:00 p.m. at Calihan Hall (Detroit, Mich.

#### Valparaiso 89 • 14-5 (4-1

ı			Total	3-Ptr		Re	boun	ds							
aa	Player		FG-FGA	FG-FGA	FT-FTA	Off	Def	Tot	PF	TP	Α	TO	Blk	Stl	Min
45	BROEKHOFF, Ryan	f	4-10	2-3	8-8	3	6	9	2	18	5	2	2	3	35
55	VAN WIJK, Kevin	f	13-15	0-0	5-7	3	2	5	0	31	1	2	- 1	0	30
03	BOGAN, Will	g	1-5	1-3	0-0	0	0	0	1	3	1	2	0	0	28
15	BUGGS, Erik	g	3-11	0-3	2-3	3	2	5	4	8	6	3	0	2	28
23	KENNEY, Matt	g	4-5	4-5	0-0	0	4	4	2	12	4	1	1	0	30
02	COLEMAN, Jordan		0-1	0-1	0-0	0	3	3	4	0	0	- 1	0	0	13
64	DORITY, LaVonte		4-10	0-2	1-2	0	2	2	1	9	4	4	0	0	20
05	CAPOBIANCO, Bobby		3-6	0-0	0-0	4	-1	5	3	6	0	0	0	-1	9
12	BOGGS, Ben		0-1	0-1	2-2	0	1	- 1	1	2	1	0	0	0	6
14	FERNANDEZ, Vashil		0-0	0-0	0-0	0	0	0	0	0	0	0	0	0	- 1
	Team					4	0	4							
Ι	Totals		32-64	7-18	18-22	17	21	38	18	89	22	15	4	6	200
3	FG % 1st Half: 12-32 37.5% IFG % 1st Half: 1-8 12.5%	21		)-32 62.5 -10 60.6	0% Ga		32-64 7-18	3	0.0%						Deadba lebound

ı			Total	3-Ptr		Re	boun	ds							
m	Player		FG-FGA	FG-FGA	FT-FTA	Off	Def	Tot	PF	TP	Α	TO	Blk	Stl	Min
02	HOWARD, JR., Juwan	f	3-9	0-2	0-0	3	2	5	5	6	3	1	0	0	35
23	ANDERSON, Doug	f	8-11	0-1	1-4	2	2	4	1	17	0	- 1	- 1	2	31
34	MINNERATH, Nick	f	12-17	4-7	8-8	0	4	4	3	36	1	0	0	3	33
03	McCALLUM, Ray	g	2-11	0-3	2-5	3	4	7	4	6	8	5	2	- 1	35
10	CALLISTE, Jason	g	6-10	1-2	1-1	1	1	2	2	14	2	2	0	0	38
11	BOUTTE, P.J.		1-3	0-0	0-0	1	1	2	0	2	0	2	0	0	6
15	NJOKU, Ugochukwu		2-2	0-0	0-1	1	1	2	2	4	0	0	2	0	6
21	LIPPERT, Jermaine		1-2	0-0	1-1	1	0	- 1	1	3	0	0	0	0	2
33	BRUINSMA, Evan		0-1	0-0	0-0	1	0	- 1	1	0	0	0	0	- 1	14
	Team					0	1	-1							
Ι	Totals		35-66	5-15	13-20	13	16	29	19	88	14	11	5	7	200
	FG % 1st Half: 21-31 67.7% FG % 1st Half: 4-6 66.7%			I-35 40. I-9 11.			35-66 5-15		3.0% 3.3%						Deadba

3FG % 18t Halif: 4-6 65.7% 2nd nair: 1-9 11.1% Game: 5-15 33.3% FT % 1st Halif: 4-9 44.4% 2nd halif: 9-11 81.8% Game: 13-20 65.0%

fficials: Joseph DeRosa, Jeb Hartness, Chris Beaver schnical fouts: Valparaiso-None. Detroit-McCALLUM, Ray; CALLISTE, Jason tendance: 3418 ematch of the Horizon League Championship game from 2012 apoblanco was ejected with a flagrant 2 in the 2nd half

1et 2nd Total

Valparaiso 32 57 89
Detroit 50   38   88

ast FG - VALPO 2nd-01:23, UDM 2nd-03:01. argest lead - VALPO by 1 2nd-00:17, UDM by 22 2nd-17:08.

#### **Game #22** Youngstown State 80, Valpo 68

Official Basketball Box Score -- Game Totals -- Final Statistics Valparaiso vs Youngstown State 01/30/13 7:05 p.m. at Youngstown, Ohio (Beeghly Center)

#### Valparaiso 68 • 16-6, 6-2 HL

			Lotal	3-Ptr		Ke	boun	as							
aα	Player		FG-FGA	FG-FGA	FT-FTA	Off	Def	Tot	PF	TP	Α	TO	Blk	Stl	Min
45	BROEKHOFF, Ryan	f	3-13	2-7	2-4	2	6	8	2	10	0	4	0	2	32
55	VAN WIJK, Kevin	f	4-8	0-0	6-8	3	1	4	2	14	0	2	1	0	28
03	BOGAN, Will	g	2-7	0-5	0-0	0	1	1	2	4	3	0	0	3	29
15	BUGGS, Erik	g	5-9	0-2	0-0	1	3	4	5	10	1	0	0	1	29
23	KENNEY, Matt	g	0-0	0-0	0-0	0	0	0	1	0	0	0	0	0	6
02	COLEMAN, Jordan		2-4	0-1	4-7	1	1	2	0	8	0	1	0	0	22
04	DORITY, LaVonte		4-10	1-3	4-5	2	1	3	4	13	1	3	0	1	25
05	CAPOBIANCO, Bobby		1-1	0-0	1-3	2	2	4	0	3	0	0	0	0	11
12	BOGGS, Ben		2-4	0-2	2-4	1	3	4	2	6	0	1	0	0	15
14	FERNANDEZ, Vashil		0-0	0-0	0-0	0	0	0	2	0	0	1	0	0	3
	Team					2	2	4							
	Totals		23-56	3-20	19-31	14	20	34	20	68	5	12	1	7	200
3	FG % 1st Half: 10-29 34.5% FG % 1st Half: 2-15 13.3% FT % 1st Half: 6-9 66.7%	21	nd half: 1	I-27 48.1 I-5 20.0 I-22 59.1	0% Gar	me:	23-56 3-20 19-31	1	1.1% 5.0% 1.3%						Deadball debounds 4,1

Youngstown State 80 • 13-8, 5-3 HL

10	Player		FG-FGA	FG-FGA	FT-FTA	Off	Def	Tot	PF	TP	Α	TO	Blk	Stl	Min
15	BELIN, Kamren	f	6-11	3-5	1-2	4	5	9	3	16	2	3	0	1	36
21	EARGLE, Damian	f	5-7	0-0	1-2	1	2	3	5	11	1	0	1	3	26
1	ALLEN, Blake	g	0-5	0-3	1-2	2	3	5	2	1	3	2	0	0	33
13	PERRY, Kendrick	g	8-12	4-7	8-11	1	10	11	3	28	2	1	0	2	38
11	COLE, DJ	g	2-10	0-2	4-4	0	4	4	3	8	3	4	0	1	35
34	AMIKER, Shawn		3-5	0-1	3-4	0	0	0	1	9	1	0	0	0	14
14	CHOJNACKI, Josh		0-0	0-0	0-0	0	0	0	0	0	0	0	1	0	1
20	HAIN, Bobby		1-3	0-0	2-2	2	2	4	2	4	0	0	0	0	12
33	WEBER, Ryan		1-1	1-1	0-0	0	0	0	1	3	0	0	0	0	4
34	PODOLSKY, Mike		0-0	0-0	0-0	0	0	0	0	0	0	0	0	0	1
	Team					0	1	1							
	Totals		26-54	8-19	20-27	10	27	37	20	80	12	10	2	7	200
3	FG % 1st Half: 15-34 44.1% FG % 1st Half: 4-11 36.4% FT % 1st Half: 5-6 83.3%	21	nd half: 4	i-20 55.i i-8 50.i i-21 71.	0% Gar	me:	26-54 8-19 20-27	4	8.1% 2.1% 4.1%						Deadball Debounds 4

Score by periods	1st	2nd	Total
Valparaiso	28	40	68
Youngstown State	39	41	80

Score by periods

2nd Chance 8 4 Paint 26 26



## Men's Basketball Game Notes

**Contact: AARON LEAVITT** Aaron.Leavitt@valpo.edu

Office: 219.464.6953 Cell: 219.476.6680 www.valpoathletics.com

Valpo Sports Media Relations Athletics-Recreation Center 1009 Union Street Valparaiso IN 46383

## **Game #23** Valpo 71, Milwaukee 40

Official Basketball Box Score -- Game Totals -- Final Statistics Milwaukee vs Valparaiso 02/01/13 7:05 p.m. at Valparaiso, Ind. (ARC)

		Total	3-Ptr		. Re	boun	ds .							
au	Player	FG-FG	A FG-FGA	FT-FTA	Off	Def	Tot	PF	TP	Α	TO	Blk	Stl	Min
15	HARRIS, Demetrius	f 0-3	0-0	5-8	0	5	5	3	5	0	2	0	1	27
23	PANOSKE, J.J.	f 3-4	0-0	0-0	1	-1	2	3	6	1	3	0	0	20
34	ARIANS, Austin	f 1-5	0-2	1-2	1	3	4	0	3	1	2	0	0	23
44	HAGGERTY, Ryan	f 0-2	0-0	0-0	0	-1	1	3	0	1	2	0	0	21
14	GULLEY, Paris	2-9	0-5	2-2	0	2	2	1	6	1	- 1	0	1	36
01	AARON, Jordan	5-16	2-5	5-6	2	-1	3	2	17	1	5	0	4	37
03	KELM, Kyle	0-0	0-0	0-0	0	0	0	0	0	0	0	0	0	2
22	RICHARD, Evan	0-0	0-0	0-0	0	2	2	0	0	1	0	0	0	5
33	GUSTAVSON, Quinton	0-1	0-0	1-2	1	2	3	1	- 1	0	0	0	0	10
42	HAARSMA, James	1-4	0-0	0-0	1	-1	2	2	2	0	0	0	1	19
	Team				4	-1	5				- 1			
	Totals	12-44	2-12	14-20	10	19	29	15	40	6	16	0	7	200

FG % 1st Half 6-22 27.3% 2nd half 6-22 27.3% Game 12-44 27.3% 3FG % 1st Half 2-8 25.0% 2nd half 0-4 0.0% Game 2-12 16.7% FT % 1st Half 7-12 58.3% 2nd half 7-8 87.5% Game 14-20 70.0%

#### Valparaiso 71 • 17-6 (7-2)

			rotai	3-Ptr		Ke	boun	as							
au	Player		FG-FGA	FG-FGA	FT-FTA	Off	Def	Tot	PF	TP	Α	TO	Blk	Stl	Min
45	BROEKHOFF, Ryan	f	4-9	2-7	1-1	0	7	7	0	11	2	3	0	2	24
55	VAN WIJK, Kevin	f	2-4	0-0	1-3	0	4	4	1	5	0	0	1	0	13
03	BOGAN, Will	3	4-6	4-6	0-0	1	0	1	1	12	3	0	0	0	23
12	BOGGS, Ben	3	5-7	2-2	0-0	1	-1	2	3	12	2	2	0	2	33
15	BUGGS, Erik	9	3-4	1-1	1-3	0	2	2	2	8	3	2	- 1	2	22
02	COLEMAN, Jordan		0-1	0-0	0-0	0	-1	1	3	0	2	0	0	0	16
04	DORITY, LaVonte		3-6	1-3	2-4	0	0	0	3	9	5	2	0	1	30
05	CAPOBIANCO, Bobby		3-6	1-2	1-2	3	6	9	3	8	2	1	2	1	23
14	FERNANDEZ, Vashil		3-5	0-0	0-0	0	-1	1	1	6	0	0	2	0	16
	Team					0	3	3							
	Totals		27-48	11-21	6-13	5	25	30	17	71	19	10	6	8	200

FG % 1st Half 14-26 53.8% 2nd half 13-22 59.1% Game 27-48 56.3% 3FG % 1st Half 6-12 50.0% 2nd half 5-9 55.6% Game 11-21 52.4% FT % 1st Half 3-7 42.9% 2nd half 3-6 50.0% Game 6-13 46.2%

Officials Joe DeRosa, Bert Smith, Kipp Kissinger Technical fouls Milwaukee-None. Valparaiso-None Attendance 4013.

Score by periods	1st	2nd	Total
Milwaukee	21	19	40
Valparaiso	37	34	71

Last FG - UWM 2nd-06 37, VALPO 2nd-05 21. Largest lead - UWM by 2 1st-19 21, VALPO by 36 2nd-06 17.

#### **Game #24** Valpo 86, UIC 61

#### UIC Flames 61 • 14-10 (5-6)

ı			Total	3-Ptr		Re	boun	ds							
au	Player	F	G-FGA	FG-FGA	FT-FTA	Off	Def	Tot	PF	TP	Α	TO	Blk	Stl	Min
13	Humes, Hayden	f	1-3	0-0	2-2	1	0	- 1	3	4	1	0	0	0	16
20	Kelley, Anthony	f	2-3	0-1	0-0	0	-1	- 1	1	4	0	-1	0	0	21
34	Crittle, Josh	0	5-12	0-0	2-3	2	3	5	2	12	3	2	0	- 1	25
01	Barnes, Daniel	a	4-8	1-3	3-4	0	0	0	0	12	0	2	0	1	23
04	Talton, Gary		3-7	0-2	0-0	- 1	0	- 1	2	6	- 1	2	0	2	21
02	Snider,Gabe		1-2	1-2	0-0	0	- 1	1	0	3	0	0	0	0	7
03	Miller, Joey		1-6	0-2	2-2	0	0	0	0	4	0	0	0	1	18
10	Brown,Marc		0-6	0-2	4-4	2	-1	3	1	4	- 1	0	0	1	25
23	Parker, Jay		0-2	0-2	2-2	- 1	- 1	2	2	2	2	4	0	2	15
25	Songolo, Ngijol		0-1	0-0	0-0	- 1	- 1	2	0	0	0	0	0	1	3
33	Fells,Ahman		0-0	0-0	0-0	0	0	0	0	0	0	0	0	- 1	4
40	Wiegand, Jake		3-4	0-0	3-5	3	2	5	4	9	0	- 1	0	0	13
44	Simonton,Will		0-1	0-0	1-2	- 1	0	- 1	1	- 1	0	- 1	0	0	9
ı	Team					2	- 1	3							
I —	Totals	1	20.55	2-14	19,24	14	11	25	16	61	8	13	0	10	200

#### Valparaiso 86 • 18-6 (8-2)

m	Player		FG-FGA	FG-FGA	FT-FTA	Off	Def	Tot	PF	TP	Α	TO	Blk	Stl	Min
45	BROEKHOFF, Ryan	f	8-13	6-9	0-0	0	6	6	1	22	1	2	2	0	25
55	VAN WIJK, Kevin	f	0-0	0-0	0-0	0	0	0	4	0	0	2	0	0	6
03	BOGAN, Will	g	2-5	2-5	0-0	0	0	0	2	6	3	3	0	0	29
12	BOGGS, Ben	g	2-6	1-3	0-0	0	3	3	0	5	2	0	0	0	23
15	BUGGS, Erik	g	2-2	0-0	6-6	0	1	- 1	2	10	2	4	0	0	17
02	COLEMAN, Jordan		4-7	1-1	0-0	3	- 1	4	3	9	0	- 1	2	0	13
04	DORITY, LaVonte		5-9	3-5	0-0	0	2	2	3	13	2	3	0	0	27
05	CAPOBIANCO, Bobby		3-4	0-1	4-4	6	3	9	2	10	9	- 1	0	0	28
14	FERNANDEZ, Vashil		1-1	0-0	0-0	- 1	- 1	2	1	2	0	2	2	0	13
23	KENNEY, Matt		3-3	2-2	1-2	0	5	5	1	9	5	0	0	2	19
	Team					0	- 1	- 1				- 1			
	Totals		30-50	15-26	11-12	10	23	33	19	86	24	19	6	2	200
١.	EC 8/ 4nt Halff   4E 22   GE 28/   2nd halff   4E 27   EE 69/   Come: 20 E0   60 09/   Desided														

FG % 1st Half: 15-23 65.2% 2nd half: 15-27 55.6% Game: 30-50 60.0% 3FG % 1st Half: 8-13 61.5% 2nd half: 7-13 53.8% Game: 15-26 57.7% FT % 1st Half: 6-6 100.0% 2nd half: 5-6 83.3% Game: 11-12 91.7%

ast FG - UIC 2nd-00:51, VALPO 2nd-02:18. argest lead - UIC by 5 1st-17:23, VALPO by 35 2nd-08:19. Score tied - 1 time. Lead changed - 1 time.

#### **Game #25** Valpo 80, Cleveland State 72

Official Basketball Box Score -- Game Totals -- Final Statistics Valparaiso vs Cleveland State 2/9/13 4:03 p.m. at Cleveland, Ohio - Wolstein Center

#### Valparaiso 80 • 19-6, 9-2 HL

-				Total	3-Ptr		Re	boun	ds							
٠	**	Player		FG-FGA	FG-FGA	FT-FTA	Off	Def	Tot	PF	TP	Α	TO	Blk	Stl	Min
П	45	BROEKHOFF, Ryan	f	5-11	3-7	2-2	0	3	3	2	15	3	0	0	4	33
1	55	VAN WIJK, Kevin	f	4-5	0-0	6-8	0	0	0	1	14	- 1	- 1	0	2	27
П	03	BOGAN, Will	g	4-5	3-3	0-0	0	0	0	1	11	- 1	0	0	0	32
1	12	BOGGS, Ben	g	3-5	1-2	0-0	1	- 1	2	2	7	0	0	0	1	22
П	15	BUGGS, Erik	g	5-9	0-2	1-4	1	3	4	3	11	8	5	0	1	34
	02	COLEMAN, Jordan		0-0	0-0	0-0	1	0	- 1	2	0	0	0	0	0	3
	04	DORITY, LaVonte		1-1	0-0	1-1	0	0	0	1	3	- 1	- 1	0	1	7
.	05	CAPOBIANCO, Bobby		4-7	0-0	5-6	1	2	3	2	13	0	- 1	0	0	13
П	23	KENNEY, Matt		1-6	0-4	4-4	-1	4	5	2	6	2	- 1	0	1	29
.		Team					2	0	2							
1		Totals		27-49	7-18	19-25	7	13	20	16	80	16	9	0	10	200
П		FG % 1st Half: 14-23 60.9%	2.	d half: 13	-26 50 0	1% Gar	mo:	27-49	6	5 1%						Deadhall
1					10 40.0			7-18		8.9%						ebounds
.		FT % 1st Half: 13-15 86.7%	2п	d half: 6-	10 60.0	0% Gar	ne:	19-25	7	6.0%						2

## Cleveland State 72 • 12-13, 4-7 HL Total 3-Ptr

			IUldi	3°FU		Πe	DUUII	us							
##	Player		FG-FGA	FG-FGA	FT-FTA	Off	Def	Tot	PF	TP	Α	TO	Blk	Stl	Min
04	LONG, Devon	f	3-7	0-0	1-1	2	2	4	2	7	0	1	1	0	18
33	KAMCZYC, Tim	f	3-6	0-3	4-5	4	4	8	2	10	- 1	- 1	- 1	0	25
01	DOUGLAS, Sebastian	g	0-5	0-1	0-0	2	1	3	2	0	0	2	0	-1	23
02	FORBES, Bryn	g	8-10	4-4	4-4	1	4	5	0	24	2	4	- 1	1	39
31	LEE, Charlie	g	2-9	0-2	4-4	1	1	2	3	8	6	4	- 1	2	38
00	IVORY, Josh		0-0	0-0	0-0	0	0	0	0	0	0	- 1	0	0	2
11	LOMOMBA, Junior		1-4	1-2	2-4	1	- 1	2	4	5	0	2	0	1	20
21	MASON, Marlin		5-6	2-3	4-6	1	3	4	4	16	0	- 1	- 1	0	25
24	NDAYE, Luda		1-2	0-0	0-0	0	0	0	3	2	0	- 1	0	-1	8
32	SCALES, Aaron		0-0	0-0	0-0	0	0	0	1	0	- 1	0	0	0	2
	Team					2	3	5							
	Totals		23-49	7-15	19-24	14	19	33	21	72	10	17	5	6	200
	FG % 1st Half: 9-20 45.0%			-29 48.3			23-49		5.9%						Deadball
3	FG % 1st Half: 4-5 80.0%			-10 30.0			7-15		5.7%					R	ebounds
	FT % 1st Half: 8-9 88.9%	2r	nd half: 11	-15 73.3	3% Gar	ne:	19-24	7	9.2%						4

### Score by periods

	ln	Off	2nd	Fast	
Points	Paint	T/O	Chance	Break	Bench
VALPO	36	27	6	6	22
CSU	28	13	19	0	23

ist FG - VALPO 2nd-00:48, CSU 2nd-00:14. irgest lead - VALPO by 18 1st-06:30, CSU None

Score tied - 0 times. Lead changed - 0 times.

### **Game #26** Valpo 68, Wright State 61

Official Basketball Box Score -- Game Totals -- Final Statistics Valparaiso vs Wright State 2/12/13 7:00 PM EST at Wright State Nutter Center

#### Valparaiso 68 • 20-6, 10-2 HL

			Total	3-Ptr		Re	boun	ds							
20	Player		FG-FGA	FG-FGA	FT-FTA	Off	Def	Tot	PF	TP	Α	TO	Blk	Stl	Min
45	BROEKHOFF, Ryan	f	3-12	1-6	3-4	2	3	5	0	10	3	2	3	0	35
55	VAN WIJK, Kevin	f	8-10	0-0	4-5	2	7	9	4	20	1	6	0	0	24
03	BOGAN, Will	g	2-3	1-2	0-0	0	0	0	1	5	1	2	0	2	34
12	BOGGS, Ben	g	2-4	1-2	0-0	0	0	0	2	5	2	0	0	0	13
15	BUGGS, Erik	g	2-3	0-1	1-1	2	2	4	3	5	1	3	0	0	35
04	DORITY, LaVonte		0-4	0-2	4-4	0	0	0	2	4	0	-1	0	0	12
05	CAPOBIANCO, Bobby		1-3	0-0	2-2	3	4	7	3	4	0	0	1	3	21
23	KENNEY, Matt		5-8	1-3	4-4	0	5	5	1	15	3	3	0	0	26
	Team					0	1	- 1							
	Totals		23-47	4-16	18-20	9	22	31	16	68	11	17	4	5	200

FG % 1st Half: 13-27 48.1% 2nd half: 10-20 50.0% Game: 23-47 48.9% 3FG % 1st Half: 3-9 33.3% 2nd half: 1-7 14.3% Game: 4-16 25.0% FT % 1st Half: 5-6 83.3% 2nd half: 13-14 92.9% Game: 18-20 90.0%

FG % 1st Half: 8-21 38.1% 2nd half: 15-34 44.1% Game: 23-55 41.8% 3FG % 1st Half: 2-9 22.2% 2nd half: 1-4 25.0% Game: 3-13 23.1% FT % 1st Half: 10-12 83.3% 2nd half: 2-2 100.0% Game: 12-14 85.7%

vvr	ight State 61 • 17-9, 8-5 HL														
			Total	3-Ptr		Rei	ooun	ds							
22	Player		FG-FGA	FG-FGA	FT-FTA	Off	Def	Tot	PF	TP	Α	TO	Blk	Stl	Min
22	DARLING, Cole	f	4-11	0-2	0-0	0	3	3	2	8	2	2	0	2	30
44	SLEDGE, Tavares	f	0-3	0-0	0-0	2	1	3	4	0	0	0	0	-1	10
15	GRIFFIN, Kendall	g	1-3	1-3	0-0	1	1	2	1	3	3	-1	0	- 1	30
24	VEST, Matt	g	1-1	0-0	0-0	1	0	- 1	0	2	0	-1	0	2	16
30	BRAMANTI, Joe	g	0-1	0-1	3-4	0	1	- 1	0	3	1	0	0	0	9
03	ARCENEAUX, Reggie		4-10	1-3	0-0	0	4	4	2	9	1	-1	0	0	31
04	YOUNG, Jerran		0-3	0-1	0-0	2	2	4	3	0	0	4	0	0	11
05	DIXON, Miles		4-8	0-0	5-5	1	0	- 1	1	13	2	-1	2	-1	31
11	YOHO, JT		0-1	0-0	0-0	0	1	- 1	0	0	0	0	0	0	8
23	PACHER, AJ		9-14	1-3	4-5	2	4	6	4	23	3	2	0	-1	24
	Team					1	0	- 1							
	Totals		23-55	3-13	12-14	10	17	27	17	61	12	12	2	8	200

Score by periods

## 2012-13 Valparaiso Basketball Valparaiso Combined Team Statistics (as of Feb 13, 2013) All games

RECORD:	OVERALL	HOME	AWAY	NEUTRAL
ALL GAMES	20-6	12-1	8-5	0-0
CONFERENCE	10-2	5-1	5-1	0-0
NON-CONFERENCE	10-4	7-0	3-4	0-0

					Total		3-Poir	nt	F-Thro	W		Rebou	ınds									
##	Player	gp-gs	min	avg	fg-fga	fg%	3fg-fga	3fg%	ft-fta	ft%	off	def	tot	avg	pf	dq	а	to	blk	stl	pts	avg
45	BROEKHOFF, Ryan	25-25	798	31.9	127-271	.469	67-151	.444	91-102	.892	32	166	198	7.9	31	0	53	47	19	28	412	16.5
55	VAN WIJK, Kevin	26-26	588	22.6	115-182	.632	0-1	.000	106-139	.763	45	82	127	4.9	81	7	19	51	13	17	336	12.9
04	DORITY, LaVonte	17-4	382	22.5	50-134	.373	17-58	.293	55-68	.809	8	16	24	1.4	35	0	35	38	2	15	172	10.1
23	KENNEY, Matt	25-11	588	23.5	61-139	.439	27-78	.346	35-52	.673	11	70	81	3.2	37	1	77	45	12	13	184	7.4
05	CAPOBIANCO, Bobby	22-1	365	16.6	50-98	.510	5-14	.357	28-45	.622	43	64	107	4.9	52	2	17	26	11	10	133	6.0
15	BUGGS, Erik	26-22	712	27.4	60-119	.504	4-27	.148	32-57	.561	18	50	68	2.6	75	2	90	67	5	41	156	6.0
12	BOGGS, Ben	25-19	482	19.3	51-111	.459	17-51	.333	25-30	.833	19	37	56	2.2	42	1	15	21	0	11	144	5.8
03	BOGAN, Will	26-22	662	25.5	45-119	.378	37-96	.385	15-16	.938	5	20	25	1.0	33	0	35	32	0	20	142	5.5
02	COLEMAN, Jordan	25-0	421	16.8	42-104	.404	10-35	.286	25-42	.595	25	46	71	2.8	44	1	11	25	9	18	119	4.8
10	ROSSI, Alex	9-0	46	5.1	7-10	.700	5-8	.625	0-0	.000	0	4	4	0.4	2	0	1	4	0	1	19	2.1
14	FERNANDEZ, Vashil	22-0	181	8.2	12-20	.600	0-0	.000	4-14	.286	9	23	32	1.5	25	0	4	15	13	2	28	1.3
	Team										32	45	77					7				
	Total	26	5225		620-1307	.474	189-519	.364	416-565	.736	247	623	870	33.5	457	14	357	378	84	176	1845	71.0
	Opponents	26	5225		545-1342	.406	117-354	.331	384-529	.726	239	513	752	28.9	517	-	268	353	68	187	1591	61.2
	Opponents	26	5225		545-1342	.406	117-354	.331	384-529	.726	239	513	752	28.9	517	-	268	353	68	187	1591	61.2

TEAM STATISTICS	VALPO	OPP		Date	Opponent		Score	Att.
SCORING	1845	1591	_	11/09/12	GEORGIA SOUTHERN	W	85-54	3864
Points per game	71.0	61.2		11/13/12	NORTHERN ILLINOIS	W	69-46	2445
Scoring margin	+9.8	-		11/15/12	at Nebraska	L	48-50	8526
FIELD GOALS-ATT	620-1307	545-1342		11/18/12	at Kent State	Wot	88-83	1858
Field goal pct	.474	.406		11/23/12	CHICAGO STATE	W	67-46	2477
3 POINT FG-ATT	189-519	117-354		11/24/12	BETHUNE-COOKMAN	W	77-64	2088
3-point FG pct	.364	.331		12/02/12	at Saint Louis	L	49-62	6357
3-pt FG made per game	7.3	4.5		12/5/12	IPFW	W	63-52	2179
FREE THROWS-ATT	416-565	384-529		12-08-12	at #18/20 New Mexico	L	52-65	15244
Free throw pct	.736	.726		12/15/12	at Missouri State	W	62-54	5465
F-Throws made per game	16.0	14.8		12/17/12	at Oakland	L	68-70	2065
REBOUNDS	870	752		12/20/12	IUPUI	W	89-69	1644
Rebounds per game	33.5	28.9		12/22/12	PURDUE CALUMET	W	79-51	1681
Rebounding margin	+4.5	-		12/29/12	at Murray State	W	66-64	4343
ASSISTS	357	268	*	01/02/13	LOYOLÁ	L	54-63	3119
Assists per game	13.7	10.3	*	01/04/13	CLEVELAND STATE	W	74-50	3676
TURNOVERS	378	353	*	1-9-13	at UIC Flames	W	75-70	3040
Turnovers per game	14.5	13.6	*	01/12/13	at Milwaukee	W	76-52	3048
Turnover margin	-1.0	-	*	01/17/13	at Detroit	W	89-88	3418
Assist/turnover ratio	0.9	0.8	*	01/19/13	WRIGHT STATE	W	69-63	4860
STEALS	176	187	*	01/23/13	GREEN BAY	W	73-61	2803
Steals per game	6.8	7.2	*	01/30/13	at Youngstown State	L	68-80	2584
BLOCKS	84	68	*	02/01/13	MILWAŬKEE	W	71-40	4013
Blocks per game	3.2	2.6	*	02/05/13	UIC FLAMES	W	86-61	2626
ATTENDANCE	37475	62652	*		at Cleveland State	W	80-72	2403
Home games-Avg/Game	13-2883	13-4819	*	2/12/13	at Wright State	W	68-61	4301
Neutral site-Avg/Game	-	0-0		- · <b>-</b> · · •	g •	•••		

Score by Periods	1st	2nd	ОТ	Totals
Valparaiso	864	968	13	1845
Onnonents	744	830	8	1591

\* - Conference game

## 2012-13 Valparaiso Basketball Valparaiso Combined Team Statistics (as of Feb 13, 2013) Conference games

RECORD:	OVERALL	HOME	AWAY	NEUTRAL
ALL GAMES	10-2	5-1	5-1	0-0
CONFERENCE	10-2	5-1	5-1	0-0
NON-CONFERENCE	0-0	0-0	0-0	0-0

					Total		3-Poi	nt	F-Thro	W		Rebou	ınds									
##	Player	gp-gs	min	avg	fg-fga	fg%	3fg-fga	3fg%	ft-fta	ft%	off	def	tot	avg	pf	dq	а	to	blk	stl	pts	avg
45	BROEKHOFF, Ryan	12-12	384	32.0	59-131	.450	34-74	.459	43-50	.860	15	81	96	8.0	12	0	30	24	12	11	195	16.3
55	VAN WIJK, Kevin	12-12	273	22.8	57-82	.695	0-0	.000	44-59	.746	16	36	52	4.3	35	2	11	22	7	6	158	13.2
23	KENNEY, Matt	11-8	272	24.7	30-68	.441	14-40	.350	24-33	.727	8	37	45	4.1	14	0	34	14	10	4	98	8.9
04	DORITY, LaVonte	12-1	245	20.4	33-83	.398	11-35	.314	27-35	.771	5	9	14	1.2	23	0	21	24	1	7	104	8.7
15	BUGGS, Erik	12-11	334	27.8	35-66	.530	3-16	.188	14-24	.583	9	25	34	2.8	36	1	38	31	3	24	87	7.3
03	BOGAN, Will	12-11	338	28.2	26-62	.419	20-51	.392	8-8	1.000	2	7	9	8.0	16	0	20	13	0	9	80	6.7
05	CAPOBIANCO, Bobby	12-0	185	15.4	23-48	.479	3-6	.500	17-26	.654	24	30	54	4.5	30	1	11	7	5	6	66	5.5
12	BOGGS, Ben	11-5	157	14.3	17-34	.500	5-15	.333	5-8	.625	4	11	15	1.4	16	0	9	5	0	5	44	4.0
02	COLEMAN, Jordan	11-0	162	14.7	13-38	.342	3-14	.214	8-11	.727	11	18	29	2.6	22	0	4	10	4	4	37	3.4
14	FERNANDEZ, Vashil	9-0	50	5.6	7-10	.700	0-0	.000	0-1	.000	2	5	7	8.0	8	0	0	3	4	0	14	1.6
	Team										15	19	34					1				
	Total	12	2400		300-622	.482	93-251	.371	190-255	.745	111	278	389	32.4	212	4	178	154	46	76	883	73.6
	Opponents	12	2400		258-626	.412	47-170	.276	198-255	.776	117	246	363	30.3	225	-	125	153	29	90	761	63.4

TEAM STATISTICS	VALPO	OPP
SCORING	883	761
Points per game	73.6	63.4
Scoring margin	+10.2	-
FIELD GOALS-ATT	300-622	258-626
Field goal pct	.482	.412
3 POINT FG-ATT	93-251	47-170
3-point FG pct	.371	.276
3-pt FG made per game	7.8	3.9
FREE THROWS-ATT	190-255	198-255
Free throw pct	.745	.776
F-Throws made per game	15.8	16.5
REBOUNDS	389	363
Rebounds per game	32.4	30.3
Rebounding margin	+2.2	-
ASSISTS	178	125
Assists per game	14.8	10.4
TURNOVERS	154	153
Turnovers per game	12.8	12.8
Turnover margin	-0.1	-
Assist/turnover ratio	1.2	8.0
STEALS	76	90
Steals per game	6.3	7.5
BLOCKS	46	29
Blocks per game	3.8	2.4
ATTENDANCE	21097	18794
Home games-Avg/Game	6-3516	6-3132
Neutral site-Avg/Game	-	0-0

Score by Periods	1st	2nd	Totals
Valparaiso	408	475	883
Opponents	354	407	761

	Date	Opponent		Score	Att.
*	01/02/13	LOYOLA	L	54-63	3119
*	01/04/13	CLEVELAND STATE	W	74-50	3676
*	1-9-13	at UIC Flames	W	75-70	3040
*	01/12/13	at Milwaukee	W	76-52	3048
*	01/17/13	at Detroit	W	89-88	3418
*	01/19/13	WRIGHT STATE	W	69-63	4860
*	01/23/13	GREEN BAY	W	73-61	2803
*	01/30/13	at Youngstown State	L	68-80	2584
*	02/01/13	MILWAŬKEE	W	71-40	4013
*	02/05/13	UIC FLAMES	W	86-61	2626
*	2/9/13	at Cleveland State	W	80-72	2403
*	2/12/13	at Wright State	W	68-61	4301

<sup>\* -</sup> Conference game

#### 2012-13 Valparaiso Basketball Valparaiso Team Game-by-Game (as of Feb 15, 2013) All games

#### **TEAM STATISTICS**

				Total		3-Point	ers	Free thr	ows		Rebou	nds								
Opponent	Date	Score		fg-fga	pct	3fg-fga	pct	ft-fta	pct	off	def	tot	avg	pf	а	t/o	blk	stl	pts	avg
GEORGIA SOUTHERN	11/09/12	85-54	W	27-51	.529	13-24	.542	18-21	.857	14	17	31	31.0	17	19	14	1	14	85	85.0
NORTHERN ILLINOIS	11/13/12	69-46	W	25-48	.521	13-24	.542	6-9	.667	4	31	35	33.0	9	16	17	7	8	69	77.0
at Nebraska	11/15/12	48-50	L	16-47	.340	2-15	.133	14-21	.667	8	28	36	34.0	15	7	11	0	3	48	67.3
at Kent State	11/18/12	88-83	Wot	25-43	.581	4-12	.333	34-41	.829	7	19	26	32.0	27	12	20	6	6	88	72.5
CHICAGO STATE	11/23/12	67-46	W	25-63	.397	6-21	.286	11-14	.786	17	27	44	34.4	13	14	12	2	5	67	71.4
BETHUNE-COOKMAN	11/24/12	77-64	W	23-42	.548	8-15	.533	23-31	.742	8	25	33	34.2	17	13	18	1	6	77	72.3
at Saint Louis	12/02/12	49-62	L	15-46	.326	5-21	.238	14-20	.700	10	16	26	33.0	24	6	18	0	6	49	69.0
IPFW	12/5/12	63-52	W	20-49	.408	5-17	.294	18-25	.720	9	26	35	33.2	16	14	13	4	6	63	68.2
at #18/20 New Mexico	12-08-12	52-65	L	18-37	.486	8-18	.444	8-13	.615	1	21	22	32.0	23	12	23	1	4	52	66.4
at Missouri State	12/15/12	62-54	W	15-37	.405	7-21	.333	25-36	.694	11	26	37	32.5	16	13	16	4	6	62	66.0
at Oakland	12/17/12	68-70	L	27-53	.509	7-23	.304	7-10	.700	6	32	38	33.0	19	12	19	3	5	68	66.2
IUPUI	12/20/12	89-69	W	32-64	.500	4-21	.190	21-26	.808	17	24	41	33.7	16	18	8	2	6	89	68.1
PURDUE CALUMET	12/22/12	79-51	W	28-51	.549	8-20	.400	15-25	.600	9	26	35	33.8	14	13	18	5	16	79	68.9
at Murray State	12/29/12	66-64	W	24-54	.444	6-16	.375	12-18	.667	15	27	42	34.4	19	10	17	2	9	66	68.7
LOYOLA	01/02/13	54-63	L	20-56	.357	4-15	.267	10-12	.833	10	22	32	34.2	17	8	13	4	9	54	67.7
CLEVELAND STATE	01/04/13	74-50	W	26-56	.464	10-26	.385	12-19	.632	13	30	43	34.8	20	15	18	3	7	74	68.1
at UIC Flames	1-9-13	75-70	W	22-44	.500	6-18	.333	25-30	.833	6	25	31	34.5	16	11	15	1	3	75	68.5
at Milwaukee	01/12/13	76-52	W	29-59	.492	12-31	.387	6-11	.545	11	27	38	34.7	19	18	11	8	7	76	68.9
at Detroit	01/17/13	89-88	W	32-64	.500	7-18	.389	18-22	.818	17	21	38	34.9	18	22	15	4	6	89	70.0
WRIGHT STATE	01/19/13	69-63	W	21-44	.477	8-21	.381	19-27	.704	2	26	28	34.5	17	16	7	4	3	69	69.9
GREEN BAY	01/23/13	73-61	W	20-49	.408	6-21	.286	27-33	.818	7	24	31	34.4	17	13	8	5	9	73	70.1
at Youngstown State	01/30/13	68-80	L	23-56	.411	3-20	.150	19-31	.613	14	20	34	34.4	20	5	12	1	7	68	70.0
MILWAUKEE	02/01/13	71-40	W	27-48	.563	11-21	.524	6-13	.462	5	25	30	34.2	17	19	10	6	8	71	70.0
UIC FLAMES	02/05/13	86-61	W	30-50	.600	15-26	.577	11-12	.917	10	23	33	34.1	19	24	19	6	2	86	70.7
at Cleveland State	2/9/13	80-72	W	27-49	.551	7-18	.389	19-25	.760	7	13	20	33.6	16	16	9	0	10	80	71.1
at Wright State	2/12/13	68-61	W	23-47	.489	4-16	.250	18-20	.900	9	22	31	33.5	16	11	17	4	5	68	71.0
Valparaiso		1845		620-1307	.474	189-519	.364	416-565	.736	247	623	870	33.5	457	357	378	84	176	1845	71.0
Opponents		1591		545-1342	.406	117-354	.331	384-529	.726	239	513	752	28.9	517	268	353	68	187	1591	61.2

Games played: 26 Points/game: 71.0 FG Pct: 47.4 3FG Pct: 36.4 FT Pct: 73.6

Rebounds/game: 33.5 Assists/game: 13.7 Turnovers/game: 14.5 Assist/turnover ratio: 0.9 Steals/game: 6.8

Blocks/game: 3.2

## 2012-13 Valparaiso Basketball Valparaiso Points-Rebounds-Assists (as of Feb 15, 2013) All games

			02	03	04	05	10	12	14
Opponent	Date	Score	COLEMAN,JO	BOGAN,WILL	DORITY,LAV	CAPOBIANCO	ROSSI,ALEX	BOGGS,BEN	FERNANDEZ,
GEORGIA SOUTHERN	11/09/12	85-54 v	15-5-1	6-0-4	DNP	DNP	9-1-0	7-7-0	5-3-0
NORTHERN ILLINOIS	11/13/12	69-46 w	6-1-2	3-4-0	DNP	DNP	5-1-1	11-3-0	0-3-1
at Nebraska	11/15/12	48-50 ı	. 6-6-0	3-0-1	DNP	DNP	0-0-0	5-0-1	0-1-1
at Kent State	11/18/12	88-83 w		5-2-2	DNP	DNP	DNP	4-0-1	0-0-0
CHICAGO STATE	11/23/12	67-46 v		3-2-0	DNP	10-11-0	0-0-0	9-8-0	2-2-0
BETHUNE-COOKMAN	11/24/12	77-64 v		11-1-1	DNP	4-1-1	0-0-0	8-3-1	0-1-1
at Saint Louis	12/02/12	49-62 ı	. 4-4-0	3-0-1	DNP	0-1-0	0-0-0	5-1-0	2-5-0
IPFW	12/5/12	63-52 v		2-0-1	DNP	9-4-1	DNP	6-3-0	2-3-1
at #18/20 New Mexico	12-08-12	52-65 เ	. 4-2-0	6-2-2	DNP	4-4-1	0-0-0	0-1-0	0-0-0
at Missouri State	12/15/12	62-54 v		1-0-0	20-2-2	10-3-2	DNP	3-4-1	0-0-0
at Oakland	12/17/12	68-70 ı	. 6-4-2	0-1-0	14-1-3	9-9-0	DNP	11-1-0	0-0-0
IUPUI	12/20/12	89-69 w		5-2-1	7-2-4	10-7-0	0-0-0	12-4-2	0-1-0
PURDUE CALUMET	12/22/12	79-51 v		14-1-0	19-3-4	4-7-1	5-2-0	12-4-0	3-6-0
at Murray State	12/29/12	66-64 v		0-1-2	8-2-1	7-6-0	DNP	7-2-0	DNP
LOYOLA	01/02/13	54-63 ı	. 2-3-0	0-1-0	10-2-0	2-3-0	DNP	4-3-1	0-0-0
CLEVELAND STATE	01/04/13	74-50 v		13-2-3	9-2-1	6-0-0	DNP	DNP	2-2-0
at UIC Flames	1-9-13	75-70 v		2-1-0	18-1-4	6-6-0	DNP	2-0-1	DNP
at Milwaukee	01/12/13	76-52 v		8-2-4	10-1-2	0-3-0	DNP	1-0-0	4-2-0
at Detroit	01/17/13	89-88 v		3-0-1	9-2-4	6-5-0	DNP	2-1-1	0-0-0
WRIGHT STATE	01/19/13	69-63 v		9-1-0	2-0-0	1-0-0	DNP	0-0-0	0-0-0
GREEN BAY	01/23/13	73-61 v		7-0-1	4-1-1	7-5-0	DNP	0-0-0	0-0-0
at Youngstown State	01/30/13	68-80 ı	. 8-2-0	4-1-3	13-3-1	3-4-0	DNP	6-4-0	0-0-0
MILWAUKEE	02/01/13	71-40 v		12-1-3	9-0-5	8-9-2	DNP	12-2-2	6-1-0
UIC FLAMES	02/05/13	86-61 v		6-0-3	13-2-2	10-9-9	DNP	5-3-2	2-2-0
at Cleveland State	2/9/13	80-72 v		11-0-1	3-0-1	13-3-0	DNP	7-2-0	DNP
at Wright State	2/12/13	68-61 v	DNP	5-0-1	4-0-0	4-7-0	DNP	5-0-2	DNP

				15	23	45	55
Opponent	Date	Score		BUGGS,ERIK	KENNEY,MAT	BROEKHOFF,	VAN WIJK,K
GEORGIA SOUTHERN	11/09/12	85-54	W	6-3-9	7-2-2	14-3-2	16-4-1
NORTHERN ILLINOIS	11/13/12	69-46	W	4-3-7	16-1-2	20-13-1	4-2-2
at Nebraska	11/15/12	48-50	L	3-1-0	3-6-3	8-10-1	20-6-0
at Kent State	11/18/12	88-83	W	15-2-2	16-6-5	15-5-2	25-5-0
CHICAGO STATE	11/23/12	67-46	W	4-4-6	4-2-7	15-5-1	12-8-0
BETHUNE-COOKMAN	11/24/12	77-64	W	4-0-3	0-6-3	30-7-1	19-8-1
at Saint Louis	12/02/12	49-62	L	5-2-4	10-1-0	10-7-1	10-3-0
IPFW	12/5/12	63-52	W	7-1-3	0-3-3	21-9-4	12-6-1
at #18/20 New Mexico	12-08-12	52-65	L	3-3-6	4-1-1	24-7-2	7-2-0
at Missouri State	12/15/12	62-54	W	2-4-3	0-0-1	15-9-3	9-9-1
at Oakland	12/17/12	68-70	L	4-4-3	3-1-3	10-10-1	11-3-0
IUPUI	12/20/12	89-69	W	8-3-1	15-4-6	17-9-4	15-3-0
PURDUE CALUMET	12/22/12	79-51	W	0-1-3	4-0-3	DNP	10-7-1
at Murray State	12/29/12	66-64	W	4-3-2	4-3-4	18-8-0	8-9-1
LOYOLA	01/02/13	54-63	L	9-2-1	2-2-2	15-7-4	10-7-0
CLEVELAND STATE	01/04/13	74-50	W	5-2-3	14-3-3	10-12-2	6-6-2
at UIC Flames	1-9-13	75-70	W	4-3-2	4-3-3	21-10-1	16-3-0
at Milwaukee	01/12/13	76-52	W	2-4-4	11-5-3	26-10-4	12-4-0
at Detroit	01/17/13	89-88	W	8-5-6	12-4-4	18-9-5	31-5-1
WRIGHT STATE	01/19/13	69-63	W	6-3-2	15-4-6	18-10-4	18-7-4
GREEN BAY	01/23/13	73-61	W	9-0-5	10-9-3	19-9-1	12-3-2
at Youngstown State	01/30/13	68-80	L	10-4-1	0-0-0	10-8-0	14-4-0
MILWAŬKEE	02/01/13	71-40	W	8-2-3	DNP	11-7-2	5-4-0
UIC FLAMES	02/05/13	86-61	W	10-1-2	9-5-5	22-6-1	0-0-0
at Cleveland State	2/9/13	80-72	W	11-4-8	6-5-2	15-3-3	14-0-1
at Wright State	2/12/13	68-61	W	5-4-1	15-5-3	10-5-3	20-9-1

## 2012-13 Valparaiso Basketball Valparaiso Game-by-Game Highs (as of Feb 15, 2013) All games

Opponent	Date	Score	Points	Rebounds	Assists	Steals	Blocked shots
GEORGIA SOUTHERN	11/09/12	85-54	16-VAN WIJK, Kevin	7-BOGGS, Ben	9-BUGGS, Erik	3-VAN WIJK, Kevin	1-COLEMAN, Jordan
NORTHERN ILLINOIS	11/13/12	69-46	20-BROEKHOFF, Rya	13-BROEKHOFF, Rya	7-BUGGS, Erik	2-BUGGS, Erik BROEKHOFF, Ryan	4-FERNANDEZ, Vas
at Nebraska	11/15/12	48-50	20-VAN WIJK, Kevin	10-BROEKHOFF, Rya	3-KENNEY, Matt	1-KENNEY, Matt BOGGS, Ben VAN WIJK, Kevin	None
at Kent State	11/18/12	88-83	25-VAN WIJK, Kevin	6-KENNEY, Matt	5-KENNEY, Matt	2-BOGAN, Will	2-FERNANDEZ, Vas BROEKHOFF, Ryan
CHICAGO STATE	11/23/12	67-46	15-BROEKHOFF, Rya	11-CAPOBIANCO, Bo	7-KENNEY, Matt	2-BROEKHOFF, Rya	1-CAPOBIANCO, Bo COLEMAN, Jordan
BETHUNE-COOKMAN	11/24/12	77-64	30-BROEKHOFF, Rya	8-VAN WIJK, Kevin	3-BUGGS, Erik KENNEY, Matt	2-BUGGS, Erik	1-VAN WIJK, Kevin
at Saint Louis	12/02/12	49-62	10-VAN WIJK, Kevin BROEKHOFF, Ryan KENNEY, Matt	7-BROEKHOFF, Rya	4-BUGGS, Erik	3-BROEKHOFF, Rya	None
IPFW	12/5/12	63-52	21-BROEKHOFF, Rya	9-BROEKHOFF, Rya	4-BROEKHOFF, Rya	2-BROEKHOFF, Rya	2-COLEMAN, Jordan
at #18/20 New Mexico	12-08-12	52-65	24-BROEKHOFF, Rya		6-BUGGS, Erik	2-BROEKHOFF, Rya	1-BUGGS, Erik
at Missouri State	12/15/12	62-54	20-DORITY, LaVonte	9-BROEKHOFF, Rya VAN WIJK, Kevin	3-BUGGS, Erik BROEKHOFF, Ryan	2-DORITY, LaVonte	3-BROEKHOFF, Rya
at Oakland	12/17/12	68-70	14-DORITY, LaVonte	10-BROEKHOFF, Rya	3-BUGGS, Erik DORITY, LaVonte KENNEY, Matt	2-BUGGS, Erik BROEKHOFF, Ryan	1-CAPOBIANCO, Bo VAN WIJK, Kevin DORITY, LaVonte
IUPUI	12/20/12	89-69	17-BROEKHOFF, Rya	9-BROEKHOFF, Rya	6-KENNEY, Matt	2-BOGAN, Will DORITY, LaVonte	1-BROEKHOFF, Rya CAPOBIANCO, Bob
PURDUE CALUMET	12/22/12	79-51	19-DORITY, LaVonte	7-VAN WIJK, Kevin CAPOBIANCO, Bob	4-DORITY, LaVonte	4-COLEMAN, Jordan	2-FERNANDEZ, Vas CAPOBIANCO, Bob
at Murray State	12/29/12	66-64	18-BROEKHOFF, Rya	9-VAN WIJK, Kevin	4-KENNEY, Matt	2-COLEMAN, Jordan BUGGS, Erik DORITY, LaVonte VAN WIJK, Kevin	1-KENNEY, Matt CAPOBIANCO, Bob
LOYOLA	01/02/13	54-63	15-BROEKHOFF, Rya	7-BROEKHOFF, Rya VAN WIJK, Kevin	4-BROEKHOFF, Rya	2-BOGGS, Ben BUGGS, Erik VAN WIJK, Kevin	1-CAPOBIANCO, Bo DORITY, LaVonte COLEMAN, Jordan VAN WIJK, Kevin
CLEVELAND STATE	01/04/13	74-50	14-KENNEY, Matt	12-BROEKHOFF, Rya	3-BUGGS, Erik BOGAN, Will KENNEY, Matt	4-BUGGS, Erik	1-KENNEY, Matt CAPOBIANCO, Bob BUGGS, Erik
at UIC Flames	1-9-13	75-70	21-BROEKHOFF, Rya	10-BROEKHOFF, Rya		1-DORITY, LaVonte BUGGS, Erik CAPOBIANCO, Bob	1-KENNEY, Matt
at Milwaukee	01/12/13	76-52	26-BROEKHOFF, Rya	10-BROEKHOFF, Rya	4-BROEKHOFF, Rya BUGGS, Erik BOGAN, Will	3-BUGGS, Erik	3-KENNEY, Matt BROEKHOFF, Ryan
at Detroit	01/17/13	89-88	31-VAN WIJK, Kevin	9-BROEKHOFF, Rya	6-BUGGS, Erik	3-BROEKHOFF, Rya	2-BROEKHOFF, Rya
WRIGHT STATE	01/19/13	69-63	18-VAN WIJK, Kevin BROEKHOFF, Ryan	10-BROEKHOFF, Rya	6-KENNEY, Matt	2-BUGGS, Erik	2-KENNEY, Matt
GREEN BAY	01/23/13	73-61	19-BROEKHOFF, Rya	9-BROEKHOFF, Rya KENNEY, Matt	5-BUGGS, Erik	6-BUGGS, Erik	2-BROEKHOFF, Rya KENNEY, Matt
at Youngstown State	01/30/13	68-80	14-VAN WIJK, Kevin	8-BROEKHOFF, Rya	3-BOGAN, Will	3-BOGAN, Will	1-VAN WIJK, Kevin
MILWAUKEE	02/01/13	71-40	12-BOGGS, Ben BOGAN, Will	9-CAPOBIANCO, Bo	5-DORITY, LaVonte	2-BOGGS, Ben BROEKHOFF, Ryan BUGGS, Erik	2-FERNANDEZ, Vas CAPOBIANCO, Bob
UIC FLAMES	02/05/13	86-61	22-BROEKHOFF, Rya	9-CAPOBIANCO, Bo	9-CAPOBIANCO, Bo	2-KENNEY, Matt	2-COLEMAN, Jordan

## 2012-13 Valparaiso Basketball Valparaiso Game-by-Game Highs (as of Feb 15, 2013) All games

Opponent	Date	Score	Points	Rebounds	Assists	Steals	Blocked shots
							FERNANDEZ, Vashi
							BROEKHOFF, Ryan
at Cleveland State	2/9/13	80-72	15-BROEKHOFF, Rya	5-KENNEY, Matt	8-BUGGS, Erik	4-BROEKHOFF, Rya	None
at Wright State	2/12/13	68-61	20-VAN WIJK, Kevin	9-VAN WIJK, Kevin	3-BROEKHOFF, Rya	3-CAPOBIANCO, Bo	3-BROEKHOFF, Rya
					KENNEY, Matt		

## **Individual Career History**

	BOGAN, Will																			
			Total		3-Point		F-Throw	s		Rebo	unds								Scori	ng
Season	gp-gs	min/avg	fg-fga	pct	fg-fga	pct	ft-fta	pct	off	def	tot	avg	pf	fo	ast	to	blk	stl	pts	avg
2011-12	34-32	944/27.8	82-188	.436	61-149	.409	21-28	.750	12	40	52	1.5	59	2	49	40	2	23	246	7.2
2012-13 TOTAL	26-22 60-54	662/25.5 1606/26.8	45-119 127-307	.378 .414	37-96 98-245	.385	15-16 36-44	.938 .818	5 17	20 60	25 77	1.0	33 92	0 2	35 84	32 72	0 2	20 43	142 388	5.5 6.5
TOTAL	00-54	1000/20.0	127-307	.414	90-240	.400			17			1.3	92	2	04	12	2	43	300	0.5
							BOGGS	, Ben												
C			Total	4	3-Point	4	F-Throw		- 66	Rebo				•-	4	4-	L.II.	-41	Scorin	•
Season 2011-12	gp-gs 24-20	min/avg 517/21.5	fg-fga 30-102	.294	<b>fg-fga</b> 16-54	.296	<u>ft-fta</u> 33-41	.805	<u>off</u> 17	<u>def</u> 59	<u>tot</u> 76	3.2	<u>pf</u> 46	<u>fo</u> 2	22	<u>to</u> 36	<u>blk</u> 2	stl 7	<u>pts</u> 109	<u>avg</u> 4.5
2011-12	25-19	482/19.3	51-111	.459	17-51	.333	25-30	.833	19	37	56	2.2	40	1	15	21	0	11	144	5.8
TOTAL	49-39	999/20.4	81-213	.380	33-105	.314	58-71	.817	36	96	132	2.7	88	3	37	57	2	18	253	5.2
						В	ROEKHO	F, Ry	an											
		1	Total		3-Point	1	F-Throw	s		Rebo	unds							1	Scori	ng
Season	gp-gs	min/avg	fg-fga	pct	fg-fga	pct	ft-fta	pct	off	def	tot	avg	pf	fo	ast	to	blk	stl	pts	avg
2009-10	32-6	494/15.4	67-164	.409	39-107	.364	33-43	.767	45	84	129	4.0	45	0	29	24	13	15	206	6.4
2010-11	35-34	979/28.0	126-258	.488	64-143	.448	44-57	.772	42	140	182	5.2	78	1	63	41	39	35		10.3
2011-12	34-34	1107/32.6	161-328	.491	66-169	.391	120-151	.795	62	228	290	8.5	67	1	79	57	21	45	508	
2012-13 TOTAL	25-25 126-99	798/31.9 3378/26.8	127-271 481-1021	.469 .471	67-151 236-570	.444 .414	91-102 288-353	.892 .816	32 181	166 618	198 799	7.9 6.3	31 221	0 2	53 224	47 169	19 92	28 123		16.5 11.8
TOTAL	120 00	0010120.0	401 1021	.47 1	200 070	الديد			101	010		0.0	221	_	LLT	100	52	120	1400	11.0
							BUGGS	, Erik												
			Total		3-Point		F-Throw	s		Rebo	unds								Scori	ng
Season	gp-gs	min/avg	fg-fga	pct	fg-fga	pct	ft-fta	pct	off	def	tot	avg	pf	fo	ast	to	blk	stl	pts	avg
2009-10	6-1	80/13.3	fg-fga 3-5	.600	fg-fga 1-3	.333	<b>ft-fta</b> 3-4	<b>pct</b> .750	0	def 7	<b>tot</b> 7	1.2	15	2	13	10	0	4	<b>pts</b> 10	avg 1.7
2009-10 2010-11	6-1 35-34	80/13.3 816/23.3	<b>fg-fga</b> 3-5 40-95	.600 .421	<b>fg-fga</b> 1-3 5-27	.333 .185	ft-fta 3-4 14-43	.750 .326	0 14	<b>def</b> 7 71	7 85	1.2 2.4	15 117	2 6	13 109	10 58	0 4	4 31	<b>pts</b> 10 99	1.7 2.8
2009-10 2010-11 2011-12	6-1	80/13.3 816/23.3 897/26.4	fg-fga 3-5	.600 .421 .431	fg-fga 1-3 5-27 4-26	.333 .185 .154	14-43 32-62	.750 .326 .516	0 14 15	def 7	7 85 82	1.2 2.4 2.4	15 117 98	2 6 8	13	10	0 4 5	4	pts 10 99 148	1.7 2.8 4.4
2009-10 2010-11	6-1 35-34 34-34	80/13.3 816/23.3 897/26.4 712/27.4	fg-fga 3-5 40-95 56-130	.600 .421	<b>fg-fga</b> 1-3 5-27	.333 .185	ft-fta 3-4 14-43	.750 .326	0 14	7 71 67	7 85	1.2 2.4	15 117	2 6	13 109 103	10 58 75	0 4	4 31 40	<b>pts</b> 10 99	1.7 2.8
2009-10 2010-11 2011-12 2012-13	6-1 35-34 34-34 26-22	80/13.3 816/23.3 897/26.4 712/27.4	fg-fga 3-5 40-95 56-130 60-119	.600 .421 .431 .504	fg-fga 1-3 5-27 4-26 4-27	.333 .185 .154 .148 .220	3-4 14-43 32-62 32-57	.750 .326 .516 .561 .474	0 14 15 18 67	7 71 67 50	7 85 82 68	1.2 2.4 2.4 2.6	15 117 98 75	2 6 8 2	13 109 103 90	10 58 75 67	0 4 5 5	4 31 40 41	pts 10 99 148 156	1.7 2.8 4.4 6.0
2009-10 2010-11 2011-12 2012-13	6-1 35-34 34-34 26-22	80/13.3 816/23.3 897/26.4 712/27.4	fg-fga 3-5 40-95 56-130 60-119	.600 .421 .431 .504	fg-fga 1-3 5-27 4-26 4-27	.333 .185 .154 .148 .220	3-4 14-43 32-62 32-57 102-215	750 .326 .516 .561 .474	0 14 15 18 67	7 71 67 50	7 85 82 68 317	1.2 2.4 2.4 2.6	15 117 98 75	2 6 8 2	13 109 103 90	10 58 75 67	0 4 5 5	4 31 40 41	pts 10 99 148 156	1.7 2.8 4.4 6.0 4.3
2009-10 2010-11 2011-12 2012-13	6-1 35-34 34-34 26-22	80/13.3 816/23.3 897/26.4 712/27.4	fg-fga 3-5 40-95 56-130 60-119 213-484	.600 .421 .431 .504	fg-fga 1-3 5-27 4-26 4-27 27-123	.333 .185 .154 .148 .220	ft-fta 3-4 14-43 32-62 32-57 102-215	pct .750 .326 .516 .561 .474 <b>O, Bo</b>	0 14 15 18 67	7 71 67 50 250	tot 7 85 82 68 317  unds tot	1.2 2.4 2.4 2.6	15 117 98 75 395	2 6 8 2	13 109 103 90	10 58 75 67 297	0 4 5 5	4 31 40 41	pts 10 99 148 156 555	1.7 2.8 4.4 6.0 4.3
2009-10 2010-11 2011-12 2012-13 TOTAL	6-1 35-34 34-34 26-22 130-114 gp-gs	80/13.3 816/23.3 897/26.4 712/27.4 3182/24.5 min/avg 365/16.6	fg-fga 3-5 40-95 56-130 60-119 213-484 Total fg-fga 50-98	.600 .421 .431 .504 .440 pct	fg-fga 1-3 5-27 4-26 4-27 27-123  3-Point fg-fga 5-14	.333 .185 .154 .148 .220 <b>CA</b> pct	ft-fta 3-4 14-43 32-62 32-57 102-215  POBIANC  F-Throw ft-fta 28-45	pct .750 .326 .516 .561 .474 .474 .50, Bo pct .622	0 14 15 18 67 <b>bby</b>	7 71 67 50 250  Rebo def 64	tot 7 85 82 68 317  unds tot 107	1.2 2.4 2.4 2.6 2.4 avg 4.9	15 117 98 75 395	2 6 8 2 23 <b>fo</b>	13 109 103 90 390 ast 17	10 58 75 67 297	0 4 5 5 16 <b>blk</b>	4 31 40 41 143 stl	pts 10 99 148 156 555  Scorin pts 133	1.7 2.8 4.4 6.0 4.3
2009-10 2010-11 2011-12 2012-13 TOTAL	6-1 35-34 34-34 26-22 130-114	80/13.3 816/23.3 897/26.4 712/27.4 3182/24.5 min/avg 365/16.6	fg-fga 3-5 40-95 56-130 60-119 213-484  Total fg-fga 50-98	.600 .421 .431 .504 .440 pct	fg-fga 1-3 5-27 4-26 4-27 27-123 3-Point fg-fga	.333 .185 .154 .148 .220	ft-fta 3-4 14-43 32-62 32-57 102-215  POBIANC  F-Throw ft-fta 28-45	pct .750 .326 .516 .561 .474 <b>O, Bo</b>	0 14 15 18 67 <b>bby</b>	7 71 67 50 250  Reboo	tot 7 85 82 68 317  unds tot	1.2 2.4 2.4 2.6 2.4 avg 4.9	15 117 98 75 395	2 6 8 2 23 <b>fo</b>	13 109 103 90 390	10 58 75 67 297	0 4 5 5 16 <b>blk</b>	4 31 40 41 143 stl	pts 10 99 148 156 555  Scorin	1.7 2.8 4.4 6.0 4.3
2009-10 2010-11 2011-12 2012-13 TOTAL Season 2012-13	6-1 35-34 34-34 26-22 130-114 gp-gs	80/13.3 816/23.3 897/26.4 712/27.4 3182/24.5 min/avg 365/16.6	fg-fga 3-5 40-95 56-130 60-119 213-484 Total fg-fga 50-98	.600 .421 .431 .504 .440 pct	fg-fga 1-3 5-27 4-26 4-27 27-123  3-Point fg-fga 5-14	.333 .185 .154 .148 .220 <b>CA</b> pct .357 .357	ft-fta 3-4 14-43 32-62 32-57 102-215  POBIANC  F-Throw ft-fta 28-45	pct .750 .326 .516 .561 .474	0 14 15 18 67 <b>bby</b> off 43 43	7 71 67 50 250  Rebo def 64	tot 7 85 82 68 317  unds tot 107	1.2 2.4 2.4 2.6 2.4 avg 4.9	15 117 98 75 395	2 6 8 2 23 <b>fo</b>	13 109 103 90 390 ast 17	10 58 75 67 297	0 4 5 5 16 <b>blk</b>	4 31 40 41 143 stl	pts 10 99 148 156 555  Scorin pts 133	1.7 2.8 4.4 6.0 4.3
2009-10 2010-11 2011-12 2012-13 TOTAL Season 2012-13	6-1 35-34 34-34 26-22 130-114 gp-gs	80/13.3 816/23.3 897/26.4 712/27.4 3182/24.5 min/avg 365/16.6	fg-fga 3-5 40-95 56-130 60-119 213-484 Total fg-fga 50-98	.600 .421 .431 .504 .440 pct	fg-fga 1-3 5-27 4-26 4-27 27-123  3-Point fg-fga 5-14	.333 .185 .154 .148 .220 <b>CA</b> pct .357 .357	ft-fta 3-4 14-43 32-62 32-57 102-215  POBIANC  F-Throw ft-fta 28-45 28-45	pct .750 .326 .516 .561 .474	0 14 15 18 67 <b>bby</b> off 43 43	7 71 67 50 250  Rebo def 64	tot 7 85 82 68 317  unds tot 107 107	1.2 2.4 2.4 2.6 2.4 avg 4.9	15 117 98 75 395	2 6 8 2 23 <b>fo</b>	13 109 103 90 390 ast 17	10 58 75 67 297	0 4 5 5 16 <b>blk</b>	4 31 40 41 143 stl	pts 10 99 148 156 555  Scorin pts 133	avg 1.7 2.8 4.4 6.0 4.3 avg 6.0 6.0
2009-10 2010-11 2011-12 2012-13 TOTAL Season 2012-13	6-1 35-34 34-34 26-22 130-114 gp-gs	80/13.3 816/23.3 897/26.4 712/27.4 3182/24.5 min/avg 365/16.6 365/16.6	fg-fga 3-5 40-95 56-130 60-119 213-484  Total fg-fga 50-98 50-98 Total fg-fga	.600 .421 .431 .504 .440 pct	fg-fga 1-3 5-27 4-26 4-27 27-123  3-Point fg-fga 5-14 5-14  3-Point fg-fga	.333 .185 .154 .148 .220 CA pct .357 .357	ft-fta 3-4 14-43 32-62 32-57 102-215  POBIANC  F-Throw ft-fta 28-45 28-45  COLEMAN  F-Throw ft-fta	pet	0 14 15 18 67 <b>bby</b> off 43 43	def 7 71 67 50 250 Rebo def 64 64	tot 7 85 82 68 317  unds tot 107 107	1.2 2.4 2.4 2.6 2.4 4.9 4.9	15 117 98 75 395 <b>pf</b> 52 52	2 6 8 2 23 <b>fo</b>	13 109 103 90 390 ast 17 17	10 58 75 67 297	0 4 5 5 16 <b>blk</b>	4 31 40 41 143 stl 10 10	99 148 156 555  Scorii pts 133 133	avg 1.7 2.8 4.4 6.0 4.3 avg 6.0 6.0
2009-10 2010-11 2011-12 2012-13 TOTAL Season 2012-13 TOTAL	6-1   35-34   34-34   26-22   130-114   gp-gs   22-1   22-1   25-0	80/13.3 816/23.3 897/26.4 712/27.4 3182/24.5 min/avg 365/16.6 365/16.6	fg-fga 3-5 40-95 56-130 60-119 213-484  Total fg-fga 50-98 50-98 Total fg-fga 42-104	.600 .421 .431 .504 .440 pct .510 .510	fg-fga 1-3 5-27 4-26 4-27 27-123  3-Point fg-fga 5-14 5-14  3-Point fg-fga 10-35	.333 .185 .154 .148 .220 CA pct .357 .357	ft-fta 3-4 14-43 32-62 32-57 102-215  POBIANC  F-Throw ft-fta 28-45 28-45 COLEMAN  F-Throw ft-fta 25-42	pet .750 .326 .516 .561 .474  O, Bo  s pct .622 .622  , Jorda s pct .595	0 14 15 18 67 <b>off</b> 43 43 43	def 7 71 67 50 250 Rebo def 64 64 64	tot 7 85 82 68 317  unds tot 107 107  unds tot 71	1.2 2.4 2.4 2.6 2.4 4.9 4.9 4.9	15 117 98 75 395 <b>pf</b> 52 52 52	2 6 8 2 23 <b>fo</b> 2 2	13 109 103 90 390 <b>ast</b> 17 17	10 58 75 67 297 <b>to</b> 26 26 26	0 4 5 5 16 <b>blk</b> 11 11	4   31   40   41   143   143   stil   10   10   stil   18	pts 10 99 148 156 555  Scorin pts 133 133  Scorin pts 119	avg 1.7 2.8 4.4 6.0 4.3 avg 6.0 6.0
2009-10 2010-11 2011-12 2012-13 TOTAL Season 2012-13 TOTAL	6-1 35-34 34-34 26-22 130-114 gp-gs 22-1 22-1	80/13.3 816/23.3 897/26.4 712/27.4 3182/24.5 min/avg 365/16.6 365/16.6	fg-fga 3-5 40-95 56-130 60-119 213-484  Total fg-fga 50-98 50-98 Total fg-fga	.600 .421 .431 .504 .440 pct .510 .510	fg-fga 1-3 5-27 4-26 4-27 27-123  3-Point fg-fga 5-14 5-14  3-Point fg-fga	.333 .185 .154 .148 .220 CA pct .357 .357	ft-fta 3-4 14-43 32-62 32-57 102-215  POBIANC  F-Throw ft-fta 28-45 28-45  COLEMAN  F-Throw ft-fta	pet	0 14 15 18 67 <b>off</b> 43 43	def 7 71 67 50 250 Rebo def 64 64	tot 7 85 82 68 317  unds tot 107 107	1.2 2.4 2.4 2.6 2.4 4.9 4.9	15 117 98 75 395 <b>pf</b> 52 52	2 6 8 2 23	13 109 103 90 390 ast 17 17	10 58 75 67 297 <b>to</b> 26 26	0 4 5 5 16 <b>blk</b> 11 11	4 31 40 41 143 stl 10 10	99 148 156 555  Scorii pts 133 133	avg 1.7 2.8 4.4 6.0 4.3 avg 6.0 6.0
2009-10 2010-11 2011-12 2012-13 TOTAL Season 2012-13 TOTAL	6-1   35-34   34-34   26-22   130-114   gp-gs   22-1   22-1   25-0	80/13.3 816/23.3 897/26.4 712/27.4 3182/24.5 min/avg 365/16.6 365/16.6	fg-fga 3-5 40-95 56-130 60-119 213-484  Total fg-fga 50-98 50-98 Total fg-fga 42-104	.600 .421 .431 .504 .440 pct .510 .510	fg-fga 1-3 5-27 4-26 4-27 27-123  3-Point fg-fga 5-14 5-14  3-Point fg-fga 10-35	.333 .185 .154 .148 .220 .220 .357 .357 .357 .286 .286	ft-fta 3-4 14-43 32-62 32-57 102-215  POBIANC  F-Throw ft-fta 28-45 28-45 COLEMAN  F-Throw ft-fta 25-42	pet .750 .326 .516 .561 .474  O, Bo  s pet .622 .622  , Jorda s pet .595 .595	0 14 15 18 67 <b>bbby</b> <b>off</b> 43 43 43 <b>off</b> 25 25	def 7 71 67 50 250 Rebo def 64 64 64	tot 7 85 82 68 317  unds tot 107 107  unds tot 71	1.2 2.4 2.4 2.6 2.4 4.9 4.9 4.9	15 117 98 75 395 <b>pf</b> 52 52 52	2 6 8 2 23 <b>fo</b> 2 2	13 109 103 90 390 <b>ast</b> 17 17	10 58 75 67 297 <b>to</b> 26 26 26	0 4 5 5 16 <b>blk</b> 11 11	4   31   40   41   143   143   stil   10   10   stil   18	pts 10 99 148 156 555  Scorin pts 133 133  Scorin pts 119	avg 1.7 2.8 4.4 6.0 4.3 avg 6.0 6.0
2009-10 2010-11 2011-12 2012-13 TOTAL Season 2012-13 TOTAL	6-1   35-34   34-34   26-22   130-114   gp-gs   22-1   22-1   25-0	80/13.3 816/23.3 897/26.4 712/27.4 3182/24.5 min/avg 365/16.6 365/16.6	fg-fga 3-5 40-95 56-130 60-119 213-484  Total fg-fga 50-98 50-98 Total fg-fga 42-104	.600 .421 .431 .504 .440 pct .510 .510	fg-fga 1-3 5-27 4-26 4-27 27-123  3-Point fg-fga 5-14 5-14  3-Point fg-fga 10-35	.333 .185 .154 .148 .220 .220 .357 .357 .357 .286 .286	ft-fta 3-4 14-43 32-62 32-57 102-215  POBIANC  F-Throw ft-fta 28-45 28-45  COLEMAN  F-Throw ft-fta 25-42 25-42	pet .750 .326 .516 .561 .474  O, Bo  s pct .622 .622 , Jorda s pct .595 .595	0 14 15 18 67 <b>bbby</b> <b>off</b> 43 43 43 <b>off</b> 25 25	def 7 71 67 50 250 Rebo def 64 64 64	tot 7 85 82 68 317  unds tot 107 107  unds tot 71 71	1.2 2.4 2.4 2.6 2.4 4.9 4.9 4.9	15 117 98 75 395 <b>pf</b> 52 52 52	2 6 8 2 23 <b>fo</b> 2 2	13 109 103 90 390 <b>ast</b> 17 17	10 58 75 67 297 <b>to</b> 26 26 26	0 4 5 5 16 <b>blk</b> 11 11	4   31   40   41   143   143   stil   10   10   stil   18	pts 10 99 148 156 555  Scorin pts 133 133  Scorin pts 119	avg 1.7 2.8 4.4 6.0 4.3 mg avg 6.0 6.0 6.0
2009-10 2010-11 2011-12 2012-13 TOTAL Season 2012-13 TOTAL	6-1   35-34   34-34   26-22   130-114   gp-gs   22-1   22-1   25-0	80/13.3 816/23.3 897/26.4 712/27.4 3182/24.5 min/avg 365/16.6 365/16.6	fg-fga 3-5 40-95 56-130 60-119 213-484  Total fg-fga 50-98 50-98  Total fg-fga 42-104	.600 .421 .431 .504 .440 pct .510 .510	1-3 5-27 4-26 4-27 27-123  3-Point fg-fga 5-14 5-14  3-Point fg-fga 10-35 10-35	.333 .185 .154 .148 .220 .220 .357 .357 .357 .286 .286	ft-fta 3-4 14-43 32-62 32-57 102-215  POBIANC  F-Throw ft-fta 28-45 28-45 COLEMAN  F-Throw ft-fta 25-42 25-42  DORITY, L  F-Throw ft-fta	pet .750 .326 .516 .561 .474  O, Bo  s pct .622 .622 , Jorda s pct .595 .595	0 14 15 18 67 <b>bbby</b> <b>off</b> 43 43 43 <b>off</b> 25 25	def 7 71 67 50 250 Rebo def 64 64 64 46 46	tot 7 85 82 68 317  unds tot 107 107  unds tot 71 71  unds tot tot	1.2 2.4 2.4 2.6 2.4 4.9 4.9 4.9	15 117 98 75 395 <b>pf</b> 52 52 52	2 6 8 2 23 <b>fo</b> 2 2	13 109 103 90 390 <b>ast</b> 17 17	10 58 75 67 297 <b>to</b> 26 26 26	0 4 5 5 16 <b>blk</b> 11 11	4   31   40   41   143   143   stil   10   10   stil   18	99 148 156 555  Scorin pts 133 133  Scorin pts 119 119	avg 1.7 2.8 4.4 6.0 4.3 mg avg 6.0 6.0 6.0
2009-10 2010-11 2011-12 2012-13 TOTAL Season 2012-13 TOTAL Season 2012-13 TOTAL	6-1   35-34   34-34   26-22   130-114   gp-gs   22-1   22-1   25-0   25-0	80/13.3 816/23.3 897/26.4 712/27.4 3182/24.5 min/avg 365/16.6 365/16.6 min/avg 421/16.8	fg-fga 3-5 40-95 56-130 60-119 213-484  Total fg-fga 50-98 50-98  Total fg-fga 42-104 42-104	.600 .421 .431 .504 .440 .510 .510 .510	fg-fga 1-3 5-27 4-26 4-27 27-123  3-Point fg-fga 5-14 5-14  3-Point fg-fga 10-35 10-35	.333 .185 .154 .148 .220 .220 .357 .357 .357	ft-fta 3-4 14-43 32-62 32-57 102-215  POBIANC  F-Throw ft-fta 28-45 28-45 COLEMAN  F-Throw ft-fta 25-42 25-42 DORITY, L	pct .750 .326 .516 .561 .474 .60, Bo pct .622 .622 .595 .595 .595	0 14 15 18 67 <b>bbby</b> <b>off</b> 43 43 43 <b>off</b> 25 25	The state of the	tot 7 85 82 68 317  unds tot 107 107  unds tot 71 71  unds	1.2 2.4 2.4 2.6 2.4 4.9 4.9 4.9 2.8 2.8	15 117 98 75 395 pf 52 52 52	2 6 8 2 23 <b>fo</b> 1 1	13 109 103 90 390 ast 17 17 17	10 58 75 67 297 <b>to</b> 26 26 26 25 25	0 4 5 5 16 <b>blk</b> 11 11 11	4   31   40   41   143   143	99 148 156 555  Scorin pts 133 133  Scorin pts 119 119	avg 1.7 2.8 4.4 6.0 4.3 mg avg 6.0 6.0 6.0 4.8

## **Individual Career History**

					FERNANDEZ, Vashil															
			Total		3-Point		F-Throw	s		Rebo	ounds								Scori	ng
Season	gp-gs	min/avg	fg-fga	pct	fg-fga	pct	ft-fta	pct	off	def	tot	avg	pf	fo	ast	to	blk	stl	pts	avg
2012-13	22-0	181/8.2	12-20	.600	0-0	.000	4-14	.286	9	23	32	1.5	25	0	4	15	13	2	28	1.3
TOTAL	22-0	181/8.2	12-20	.600	0-0	.000	4-14	.286	9	23	32	1.5	25	0	4	15	13	2	28	1.3
							KENNEY	. Matt												
						1														
			Total		3-Point														Scori	ng
Season	gp-gs	min/avg	fg-fga	pct	fg-fga	pct	ft-fta	pct	off	def	tot	avg	pf	fo	ast	to	blk	stl	pts	avg
2009-10	32-5	647/20.2	57-129	.442	23-66	.348	34-53	.642	16	58	74	2.3	63	0	73	34	15	30	171	5.3
2010-11	32-3	740/23.1	65-157	.414	8-50	.160	53-78	.679	20	104	124	3.9	60	1	77	51	5	35	191	6.0
2011-12	33-14	918/27.8	84-173	.486	21-67	.313	52-79	.658	21	128	149	4.5	69	1	81	67	27	35	241	7.3
2012-13	25-11	588/23.5	61-139	.439	27-78	.346	35-52	.673	11	70	81	3.2	37	1	77	45	12	13	184	7.4
TOTAL	122-33	2893/23.7	267-598	.446	79-261	.303	174-262	.664	68	360	428	3.5	229	3	308	197	59	113	787	6.5
							ROSSI,	Alex												
			Total		3-Point		F-Throw	s		Rebo	ounds								Scori	ng
Season	gp-gs	min/avg	fg-fga	pct	fg-fga	pct	ft-fta	pct	off	def	tot	avg	pf	fo	ast	to	blk	stl	pts	avg
2012-13	9-0	46/5.1	7-10	.700	5-8	.625	0-0	.000	0	4	4	0.4	2	0	1	4	0	1	19	2.1
TOTAL	9-0	46/5.1	7-10	.700	5-8	.625	0-0	.000	0	4	4	0.4	2	0	1	4	0	1	19	2.1
						,	VAN WIJK	Kovi	n											
							VAIN WISH	, ILEVII	11											
			Total		3-Point F-Throws Rebounds						unds								Scori	ng
Season	gp-gs	min/avg	fg-fga	pct	fg-fga	pct	ft-fta	pct	off	def	tot	avg	pf	fo	ast	to	blk	stl	pts	avg
2010-11	34-1	447/13.1	59-110	.536	0-5	.000	55-86	.640	36	42	78	2.3	68	1	15	42	13	22	173	5.1
2011-12	31-31	735/23.7	153-248	.617	0-1	.000	131-201	.652	54	107	161	5.2	95	5	19	73	22	18	437	14.1
2012-13	26-26	588/22.6	115-182	.632			106-139	.763	45	82	127	4.9	81	7	19	51	13	17	336	12.9
TOTAL	91-58	1770/19.5	327-540	.606	0-7	.000	292-426	.685	135	231	366	4.0	244	13	53	166	48	57	946	10.4